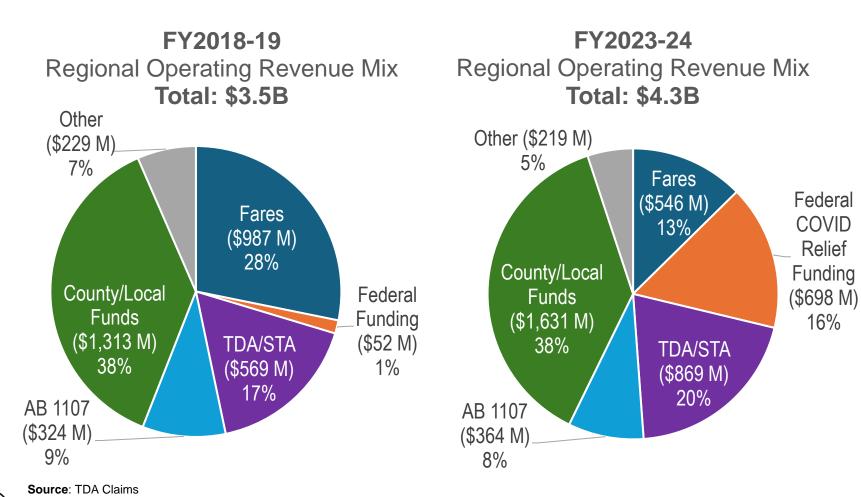
Transportation Funding Revenue Overview Attachment A: Operator Revenue Summaries

Transit Operating Costs Have Increased and the Regional Operations Funding Mix Has Changed



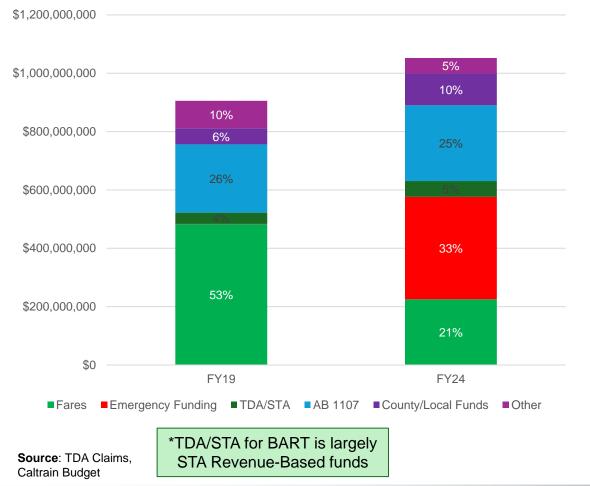
Between FY19 and FY24:

- Operating costs grew by over 4% annually
- Fare revenue decreased by \$450M (-45%)
- COVID relief funds increased share of federal dollars by \$650M (+1,200%)
- Reliance on TDA/STA and County/Local funds increased by \$600M (+30%)

Мт

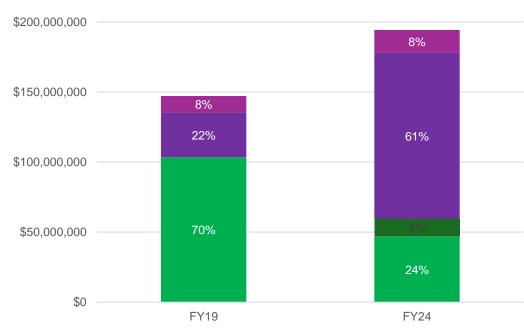
Operating Funding Summary: User Fee-Focused Operators

\$250,000,000



BART Transit Operating Revenues

Caltrain Transit Operating Revenues



■ Fares ■ Emergency Funding ■ TDA/STA ■ AB 1107 ■ County/Local Funds ■ Other

*County/Local Funds for Caltrain includes Measure RR

Мт

Operating Funding Summary: User Fee-Focused Operators (Continued)

\$160,000,000 3% \$140,000,000 31% \$120,000,000 5% \$100,000,000 43% \$80,000,000 \$60,000,000 34% \$40,000,000 \$20,000,000 32% 12% \$0 FY19 FY24

Golden Gate Transit Operating Revenues

■ Fares ■ Emergency Funding ■ TDA/STA ■ AB 1107 ■ County/Local Funds ■ Other

*County/Local Funds for Golden Gate Transit includes Golden Gate Bridge Tolls

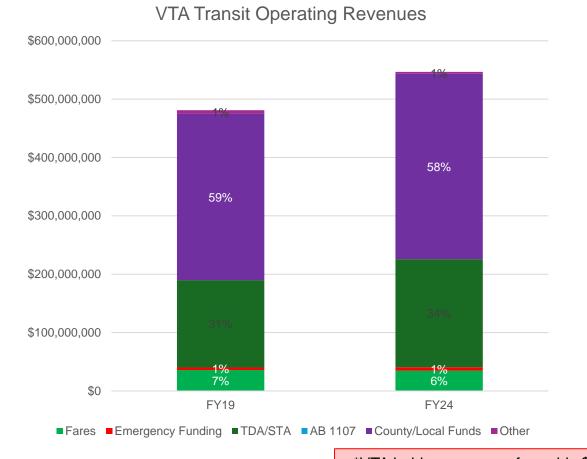
Source: TDA Claims

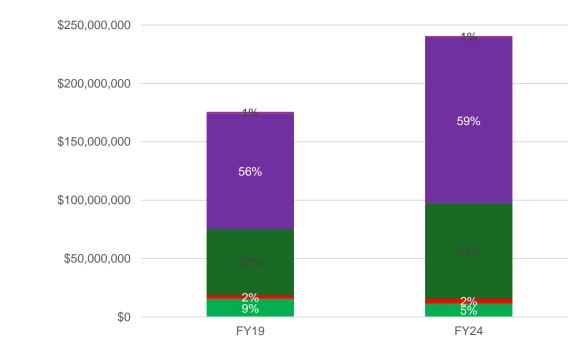
M

METROPOLITAN TRANSPORTATION COMMISSION

Operating Funding Summary: County Sales Tax-Oriented Operators

\$300,000,000





SamTrans Transit Operating Revenues

■ Fares ■ Emergency Funding ■ TDA/STA ■ AB 1107 ■ County/Local Funds ■ Other

Ν Τ ΜΕΤΒΟΡΟΙΙΤΔΝ ΤΒΔΝΟΡΟΒΤΑΤΙΩΝ CO

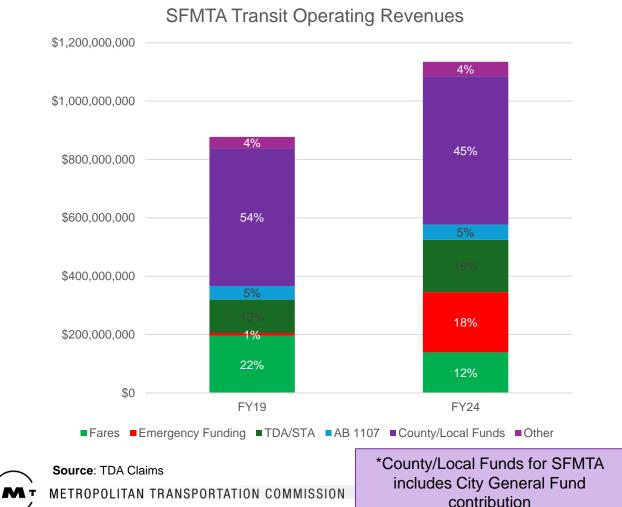
Source: TDA Claims

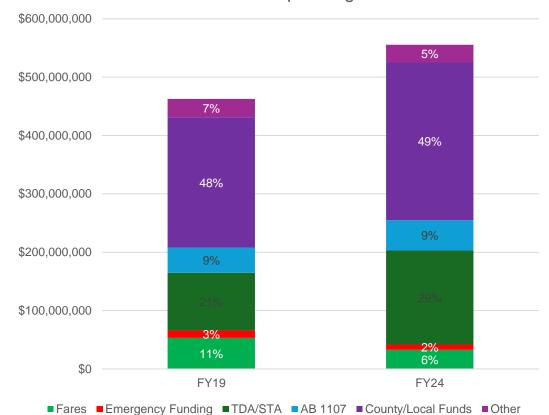
M

METROPOLITAN TRANSPORTATION COMMISSION

*VTA holds a reserve of roughly \$230 million in federal COVID relief funds

Operating Funding Summary: Operators with Mixed or Unique Revenue Streams





AC Transit Transit Operating Revenues

6