

# Metropolitan Transportation Commission

Bay Area Metro Center 375 Beale Street San Francisco, CA 94105

## **Meeting Agenda**

### **Metropolitan Transportation Commission**

Jake Mackenzie, Chair Scott Haggerty, Vice Chair

Wednesday, April 25, 2018

9:40 AM

**Board Room - 1st Floor** 

This meeting is scheduled to be webcast live on the Metropolitan Transportation Commission's website: http://mtc.ca.gov/whats-happening/meetings and will take place at 9:40 a.m. or immediately following the 9:35 a.m. Bay Area Infrastructure Financing Authority meeting.

1. Roll Call / Confirm Quorum

Quorum: A quorum of this Commission shall be a majority of its voting members (10).

- 2. Chair's Report Mackenzie
- 3. Policy Advisory Council Report Randi Kinman
- 4. Executive Director's Report Heminger
- 5. Commissioner Comments
- 6. Consent Calendar:

**6a.** <u>18-0240</u> Minutes of the March 28, 2018 meeting

Action: Commission Approval

Attachments: 6a Commission Meeting Minutes 03-28-2018.pdf

#### Administration Committee

**6b.** <u>18-0138</u> MTC Resolution No. 1198, Revised - Revisions to MTC's Conflict of

Interest Code to Update List of Designated Positions

Action: Commission Approval

Attachments: 6b Admin 2e MTC Reso-1198 Conflict of Interest Code.pdf

Page 1 Printed on 4/19/2018

#### **Programming and Allocations Committee**

**6c.** <u>18-0219</u> MTC Resolution No. 4275, Revised. 2017 Transportation Improvement

Program (TIP) Amendment 2017-32.

Action: Commission Approval

Attachments: 6c PAC 2c Reso-4275 TIP Amendment 2017-32.pdf

**6d.** 18-0124 MTC Resolution No. 4202, Revised. OBAG 2 Revisions and updates on

OBAG 1 and OBAG 2 PCA Program of Projects.

Action: Commission Approval

Attachments: 6d PAC 2f Reso-4202 PCA Programming and OBAG1&2 Review.pdf

**6e.** <u>18-0237</u> MTC Resolution No. 4278, Revised. Update FY2017-18 Regional

Measure 2 (RM2) Operating and Marketing Program to redirect \$440,000

in marketing funds.

Action: Commission Approval

Attachments: 6e PAC 2e Reso-4278 RM2 and Marketing Program.pdf

**6f.** <u>18-0220</u> MTC Resolution No. 4308, Revised. Revisions of MTC's 2018 Regional

Transportation Improvement Program (RTIP) Program of Projects.

Action: Commission Approval

Attachments: 6f PAC 2d Reso-4308 RTIP Program Project Revisions.pdf

#### **Committee Reports**

#### 7. Administration Committee - Glover

**7a.** <u>18-0215</u> MTC Resolution No. 4329 - FY 2018-19 Overall Work Program (OWP),

Planning Certification, and Authorization for Execution of Agreements for

Federal and State Planning Grants

A request for approval of the FY 2018-19 OWP, which guides the

collaborative metropolitan transportation planning process involving MTC,

ABAG, Caltrans, and other local transportation partners and for

authorization to enter into agreements for transportation planning funds.

Action: Commission Approval

Attachments: 7a Admin 3a Reso-4329 FY2018-19 OWP.pdf

#### 8. Legislation Committee – Aguirre

**8a.** 18-0184 Senate Bill 957 (Lara): High-Occupancy Vehicle (HOV) Lanes- Clean Air

Vehicle Access for Low-Income Registered Owners

Clean Air Vehicle Decal Program: Exception from time limit.

Action: Oppose / Commission Approval

Attachments: 8a Leg 3b SB957 CAV Oppose.pdf

8b. <u>18-0228</u> Senate Bill 1014 (Skinner): Transportation Network Companies and

Electric Vehicles - Support and Seek Amendments

Electric Vehicle Target for Transportation Network Companies.

Action: Support and Seek Amendments / Commission Approval

Attachments: 8b Leg 3c SB1014 Support.pdf

**8c.** <u>18-0183</u> Senate Bill 1119 (Newman): Low Carbon Transit Operations Program

Modifies the requirements applicable to the use of Low Carbon Transit

Operations Program funds.

<u>Action:</u> Support and Seek Amendments / Commission Approval

<u>Attachments:</u> 8c Leg 3a SB1119 Newman Support.pdf

#### 9. Planning Committee - Spering

**9a.** 18-0224 MTC Resolution No. 4202, Revised: Approval of \$9.8 million in Priority

Development Area (PDA) Planning, Staffing and Technical Assistance

**Grants and PDA Implementation** 

Refer MTC Resolution No. 4202, Revised, to distribute \$7.3 million in PDA Planning, Technical, and Staffing Assistance grants, and regional PDA implementation, to the Commission for approval, \$2 million for PDA

Planning, Staffing and Technical assistance administration, and \$500,000

for supportive regional PDA implementation studies.

Action: MTC Commission Approval

Attachments: 9a Planning 8a Reso-4202 PDA.pdf

#### 10. Programming and Allocations Committee - Josefowitz

**10a.** <u>17-3058</u> MTC Resolution No. 3925, Revised. Revision to the Cycle 1 Surface

Transportation Block Grant Program/Congestion Mitigation and Air Quality

Improvement (STP/CMAQ) program.

Programming of \$15 million in Surface Transportation Block Grant Program (STP) apportionment for the Doyle Drive/Presidio Parkway

landscaping project in San Francisco.

Action: Commission Approval

<u>Attachments:</u> 10a PAC 4a Reso-3925 DoyleDr PresidioPkwy Landscaping Project.pdf

**10b.** <u>18-0226</u> MTC Resolution Nos. 4202, Revised and 4328. Revision to the One Bay

Area Grant (OBAG 2) program and implementation of a funding exchange agreement with the Sonoma County Transportation Authority (SCTA) for

the US-101 Marin-Sonoma Narrows (MSN) project.

Programming of \$3.4 million in Surface Transportation Block Grant Program (STP) funds available now in exchange for \$3.4 million in

Regional Transportation Improvement Program (RTIP) funds later, to cover

a cost increase in order to award the US-101 Marin-Sonoma Narrows

project in Sonoma County.

Action: Commission Approval

Attachments: 10b PAC 4b Reso-4202-4328 US101 MarinSonomaNarrows Project.pdf

**10c.** 18-0221 MTC Resolution No. 4324. Adoption of the 2019 Regional Active

Transportation Program (ATP) Cycle 4 Guidelines.

The 2019 Regional ATP Cycle 4 will provide about \$37 million in new programming, covering the years FY 2019-20 through FY 2022-23. The Regional ATP Guidelines lay out policies and project selection criteria for

the regional share of ATP Cycle 4 funds.

Action: Commission Approval

Attachments: 10c PAC 3a Reso-4324 Adoption of 2019 ATP Cycle4 Guidelines.pdf

#### 11. Approval

11a. 18-0332 Closed Session - CONFERENCE WITH LEGAL COUNSEL -

ANTICIPATED LITIGATION

Significant exposure to litigation/Initiation of litigation: The Commission will

meet in closed session to confer with legal counsel pursuant to

Government Code Section 54956.9 (d)(2) and (d)(4) (two potential cases), the facts and circumstances of which concern monetary issues related to

the Commission's terminated contract with a counterparty.

**11b.** <u>18-0333</u> Open Session

Action: Commission Approval

#### 12. Public Comment / Other Business

#### 13. Adjournment / Next Meetings:

The next meeting of the Commission will be held on May 23, 2018 at 9:45 a.m. at the Bay Area Metro Center, 375 Beale Street, San Francisco, CA 94105.

Page 5

**Public Comment:** The public is encouraged to comment on agenda items at Commission meetings by completing a request-to-speak card (available from staff) and passing it to the Commission secretary. Public comment may be limited by any of the procedures set forth in Section 3.09 of MTC's Procedures Manual (Resolution No. 1058, Revised) if, in the chair's judgment, it is necessary to maintain the orderly flow of business.

**Meeting Conduct:** If this meeting is willfully interrupted or disrupted by one or more persons rendering orderly conduct of the meeting unfeasible, the Chair may order the removal of individuals who are willfully disrupting the meeting. Such individuals may be arrested. If order cannot be restored by such removal, the members of the Commission may direct that the meeting room be cleared (except for representatives of the press or other news media not participating in the disturbance), and the session may continue.

**Record of Meeting:** Commission meetings are recorded. Copies of recordings are available at a nominal charge, or recordings may be listened to at MTC offices by appointment. Audiocasts are maintained on MTC's Web site (mtc.ca.gov) for public review for at least one year.

**Accessibility and Title VI:** MTC provides services/accommodations upon request to persons with disabilities and individuals who are limited-English proficient who wish to address Commission matters. For accommodations or translations assistance, please call 415.778.6757 or 415.778.6769 for TDD/TTY. We require three working days' notice to accommodate your request.

**可及性和法令第六章**: MTC 根據要求向希望來委員會討論有關事宜的殘疾人士及英語有限者提供服務/方便。需要便利設施或翻譯協助者,請致電 415.778.6757 或 415.778.6769 TDD / TTY。我們要求您在三個工作日前告知,以滿足您的要求。

**Acceso y el Titulo VI:** La MTC puede proveer asistencia/facilitar la comunicación a las personas discapacitadas y los individuos con conocimiento limitado del inglés quienes quieran dirigirse a la Comisión. Para solicitar asistencia, por favor llame al número 415.778.6757 o al 415.778.6769 para TDD/TTY. Requerimos que solicite asistencia con tres días hábiles de anticipación para poderle proveer asistencia.

Attachments are sent to Commission members, key staff and others as appropriate. Copies will be available at the meeting.

All items on the agenda are subject to action and/or change by the Commission. Actions recommended by staff are subject to change by the Commission.

# Metropolitan Transportation Commission

375 Beale Street, Suite 800 San Francisco, CA 94105

# Legislation Details (With Text)

File #: 18-0240 Version: 1 Name:

Type: Minutes Status: Commission Consent

File created: 3/22/2018 In control: Metropolitan Transportation Commission

On agenda: 4/25/2018 Final action:

Title: Minutes of the March 28, 2018 meeting

Sponsors:

Indexes:

Code sections:

Attachments: 6a Commission Meeting Minutes 03-28-2018.pdf

Date Ver. Action By Action Result

Subject:

Minutes of the March 28, 2018 meeting

**Recommended Action:** 

**Commission Approval** 



Bay Area Metro Center 375 Beale Street San Francisco, CA 94105

**Board Room - 1st Floor** 

### **Meeting Minutes**

### **Metropolitan Transportation Commission**

Jake Mackenzie, Chair Scott Haggerty, Vice Chair

9:35 AM

**Call Meeting to Order** 

Wednesday, March 28, 2018

#### 1. Roll Call / Confirm Quorum

Present: 16 - Commission Vice Chair Haggerty, Commissioner Aguirre, Commissioner Bruins,

Commissioner Connolly, Commissioner Cortese, Commissioner Dutra-Vernaci, Commissioner Halsted, Commissioner Glover, Commissioner Kim, Commissioner Liccardo, Commissioner Pedroza, Commissioner Pierce, Commissioner Schaaf, Commissioner Slocum, Commissioner Spering, and Commissioner Worth

Absent: 2 - Commission Chair Mackenzie, and Commissioner Josefowitz

Non-Voting Commissioners Present: Commissioner Giacopini Non-Voting Commissioner Absent: Commissioner Azumbrado and Commissioner Sartipi

#### 2. Chair's Report - Mackenzie

Upon the motion by Commissioner Pierce and the second by Commissioner Dutra-Vernaci, the Commission unanimously adopted MTC Resolution Nos. 4331 and 4319. The motion carried by the following vote:

Aye: 14 - Commission Vice Chair Haggerty, Commissioner Aguirre, Commissioner Bruins, Commissioner Connolly, Commissioner Cortese, Commissioner Dutra-Vernaci, Commissioner Halsted, Commissioner Glover, Commissioner Kim, Commissioner Pedroza, Commissioner Pierce, Commissioner Slocum, Commissioner Spering and Commissioner Worth

**Absent:** 4 - Commission Chair Mackenzie, Commissioner Josefowitz, Commissioner Liccardo and Commissioner Schaaf

**2a.** <u>18-0227</u> MTC Resolution No. 4331 - Resolution of Appreciation to Commissioner

Bijan Sartipi on the occasion of his retirement.

**Action:** Commission Approval

**2b.** 18-0236 MTC Resolution No. 4319 - Resolution of Appreciation to Paula Johnson

on the occasion of her retirement from MTC.

Action: Commission Approval

#### 3. Policy Advisory Council Report - Randi Kinman

Commissioner Schaaf arrived during Agenda Item 3 Policy Advisory Report.

Page 1 Printed on 4/9/2018

#### 4. Executive Director's Report - Heminger

Commissioner Liccardo arrived during Agenda Item 4 Executive Director's Report.

18-0244 Transit Core Capacity Study Correspondence

#### 5. Commissioner Comments

#### 6. Consent Calendar:

Agenda Item 6b was pulled from the Consent Calendar and upon the motion by Commissioner Worth and the second by Commissioner Glover, the Consent Calendar was unanimously approved by the following vote:

Aye: 16 - Commission Vice Chair Haggerty, Commissioner Aguirre, Commissioner Bruins, Commissioner Connolly, Commissioner Cortese, Commissioner Dutra-Vernaci, Commissioner Halsted, Commissioner Glover, Commissioner Kim, Commissioner Liccardo, Commissioner Pedroza, Commissioner Pierce, Commissioner Schaaf, Commissioner Slocum, Commissioner Spering and Commissioner Worth

Absent: 2 - Commission Chair Mackenzie and Commissioner Josefowitz

**6a.** <u>18-0164</u> Minutes of the February 28, 2018 meeting

Action: Commission Approval

#### **Administration Committee**

**6c.** <u>18-0136</u> MTC Resolution No. 4173, Revised - Reauthorization of MTC Investment

Policy

Action: Commission Approval

Presenter: Brian Mayhew

6d. 18-0137 MTC Resolution No. 4265, Revised - Reauthorization of MTC Debt Policy

Action: Commission Approval

Presenter: Brian Mayhew

**6e.** 18-0152 MTC Resolution No. 4277, Revised - FY 2017-18 Overall Work Program

(OWP) Amendment No. 18-03

Action: Commission Approval

Presenter: Sonia Elsonbaty

#### Legislation Committee

**6f.** 18-0167 AB 3124 (Bloom): Three-Position Bike Rack on 60 ft. Buses

Allows three-position bicycle racks to be used on 60 ft. articulated buses.

Action: Support / MTC Commission Approval

Presenter: Rebecca Long

#### **Programming and Allocations Committee**

**6g.** <u>18-0140</u> MTC Resolution Nos. 3989, Revised, 4035, Revised, and 4202, Revised.

Revisions to the One Bay Area Grant (OBAG 1 and OBAG 2) program and the MTC Exchange Program, including the programming of \$1.5 million to

reflect Community-Based Transportation Planning (CBTP) funding

amounts for each of the nine County Congestion Management Agencies

(CMAs) and programming of \$30,000 to support functionality

improvements to the Bay Area Greenprint as part of the OBAG 2 Priority

Conservation Area (PCA) program.

Action: Commission Approval

Presenter: Mallory Atkinson

**6h.** <u>18-0122</u> MTC Resolution No. 4273, Revised. Program of projects for FY2017-18

Cap and Trade Low Carbon Transit Operating Program.

Action: Commission Approval

Presenter: Craig Bosman

**6i.** 18-0123 MTC Resolution No. 4275, Revised. 2017 Transportation Improvement

Program (TIP) Amendment 2017-30.

Action: Commission Approval

Presenter: Adam Crenshaw

**6j.** <u>18-0125</u> MTC Resolution No. 4285, Revised. Allocation of \$20 million in State

Transit Assistance (STA) funds to SFMTA and VTA in support of transit

operations.

Action: Commission Approval

Presenter: Cheryl Chi

#### **Committee Reports**

#### 7. Joint MTC Planning Committee with the ABAG Administrative Committee - Spering

#### 7a. Proposed Amendment to Plan Bay Area 2040:

Upon the motion by Commissioner Spering and the second by Commissioner Aguirre, the Commission unanimously adopted: (a) MTC Resolution No. 4325: Transportation-Air Quality Conformity Analysis for the Amendment to Plan Bay Area 2040 and the 2017 Transportation Improvement Program, as amended by Revision Number 2017-28; (b) MTC Resolution No. 4326: Addendum to the Final Environmental Impact Report for Plan Bay Area 2040; (c) MTC Resolution No. 4327: Amendment to Plan Bay Area 2040; and (d) MTC Resolution No. 4275, Revised: 2017 Transportation Improvement Program, as amended by Revision Number 2017-28. The motion carried by the following vote:

Aye: 16 - Commission Vice Chair Haggerty, Commissioner Aguirre, Commissioner Bruins, Commissioner Connolly, Commissioner Cortese, Commissioner Dutra-Vernaci, Commissioner Halsted, Commissioner Glover, Commissioner Kim, Commissioner Liccardo, Commissioner Pedroza, Commissioner Pierce, Commissioner Schaaf, Commissioner Slocum, Commissioner Spering and Commissioner Worth

Absent: 2 - Commission Chair Mackenzie and Commissioner Josefowitz

#### <u>18-0162</u>

- (a) Transportation-Air Quality Conformity Analysis for the Amendment to Plan Bay Area 2040 and the 2017 Transportation Improvement Program, as amended by Revision Number 2017-28 (MTC Resolution No. 4325)
- (b) Addendum to the Final EIR for Plan Bay Area 2040 (MTC Resolution No. 4326 and ABAG Resolution No. 02-18)
- (c) Amendment to Plan Bay Area 2040 (MTC Resolution No. 4327 and ABAG Resolution No. 03-18)
- (d) Amendment to 2017 Transportation Improvement Program, as amended by Revision Number 2017-28 (MTC Resolution No. 4275, Revised)

- Action: (a) MTC Resolution No. 4325: Transportation-Air Quality Conformity Analysis for the Amendment to Plan Bay Area 2040 and the 2017 Transportation Improvement Program, as amended by Revision Number 2017-28 MTC Commission Approval
  - (b) MTC Resolution No. 4326 and ABAG Resolution No. 02-18, respectively: Addendum to the Final Environmental Impact Report for Plan Bay Area 2040 MTC Commission Approval and ABAG Executive Board Approval
  - (c) MTC Resolution No. 4327 and ABAG Resolution No. 03-18, respectively: Approve the Proposed Amendment to Plan Bay Area 2040 MTC Commission Approval and ABAG Executive Board Approval
  - (d) MTC Resolution No. 4275, Revised: 2017 Transportation Improvement Program, as amended by Revision Number 2017-28 MTC Commission Approval

Presenter: Adam Noelting

#### 8. Programming and Allocations Committee - Josefowitz

**8a.** <u>18-0062</u> Regional Cap and Trade Priorities: Affordable Housing and Sustainable Communities.

Based on the Commission's adopted criteria, staff presented recommended priorities for Round 3 of the Affordable Housing and Sustainable Communities program, which is a statewide competitive program funded by State Cap and Trade proceeds.

Action: Commission Approval

Presenter: Craig Bosman

Upon the motion by Commissioner Dutra-Vernaci and the second by Commissioner Pedroza, the Commission unanimously approved the priorities for Round 3 of the Affordable Housing and Sustainable Communities program. The motion carried by the following vote:

Aye: 16 - Commission Vice Chair Haggerty, Commissioner Aguirre, Commissioner Bruins, Commissioner Connolly, Commissioner Cortese, Commissioner Dutra-Vernaci, Commissioner Halsted, Commissioner Glover, Commissioner Kim, Commissioner Liccardo, Commissioner Pedroza, Commissioner Pierce, Commissioner Schaaf, Commissioner Slocum, Commissioner Spering and Commissioner Worth

Absent: 2 - Commission Chair Mackenzie and Commissioner Josefowitz

8b. 18-0141 MTC Resolution No. 3649, Revised. Allocation of \$1.4 million in Regional Measure 2 funds to the Transportation Authority of Marin (TAM) for the North-South Greenway Project and Reservation of \$3 million for the SMART Multi-Use Pathway in San Rafael.

The Transportation Authority of Marin requests allocation of \$500,000 in Regional Measure 2 (RM2) funds for the final design of the North-South Greenway (Northern Segment), \$850,000 for SMART right-of-way related costs, and \$3 million in RM2 funds for the construction of the Sonoma-Marin Area Rail Transit (SMART) Pathway from 2nd to Andersen in San Rafael.

**Action:** Commission Approval

Presenter: Kenneth Kao

Upon the motion by Commissioner Dutra-Vernaci and the second by Commissioner Bruins, the Commission unanimously adopted MTC Resolution No. 3649, Revised. The motion carried by the following vote:

Aye: 16 - Commission Vice Chair Haggerty, Commissioner Aguirre, Commissioner Bruins,
Commissioner Connolly, Commissioner Cortese, Commissioner Dutra-Vernaci,
Commissioner Halsted, Commissioner Glover, Commissioner Kim, Commissioner
Liccardo, Commissioner Pedroza, Commissioner Pierce, Commissioner Schaaf,
Commissioner Slocum, Commissioner Spering and Commissioner Worth

Absent: 2 - Commission Chair Mackenzie and Commissioner Josefowitz

#### 9. Public Comment / Other Business

Ken Bukowski was called to speak.

10. Adjournment / Next Meetings:

The next meeting of the Commission will be held on April 25, 2018 at 9:35 a.m. at the Bay Area Metro Center, 375 Beale Street, San Francisco, CA 94105.

Jake Mackenzie, Chair



# Metropolitan Transportation Commission

### Legislation Details (With Text)

File #: 18-0138 Version: 1 Name:

Type: Resolution Status: Commission Consent

File created: 2/1/2018 In control: Administration Committee

On agenda: 4/25/2018 Final action:

Title: MTC Resolution No. 1198, Revised - Revisions to MTC's Conflict of Interest Code to Update List of

**Designated Positions** 

**Sponsors:** 

Indexes:

**Code sections:** 

Attachments: 6b Admin 2e MTC Reso-1198 Conflict of Interest Code.pdf

2e MTC Reso-1198 Conflict of Interest Code.pdf

Date	Ver.	Action By	Action	Result
3/7/2018	1	Administration Committee	recommended for approval	Pass

### Subject:

MTC Resolution No. 1198, Revised - Revisions to MTC's Conflict of Interest Code to Update List of Designated Positions

#### Presenter:

Adrienne Weil

#### **Recommended Action:**

**Commission Approval** 

#### **COMMISSION AGENDA ITEM 6b**

Agenda Item 2e



METROPOLITAN
TRANSPORTATION
COMMISSION

Bay Area Metro Center 375 Beale Street San Francisco, CA 94105 TEL 415.778.6700 WEB www.mtc.ca.gov

## Memorandum

TO: Administration Committee DATE: February 28, 2018

FR: General Counsel W.I.: 1111

RE: MTC Resolution No. 1198, Revised – Revisions to MTC's Conflict of Interest Code to Update

List of Designated Positions

The Office of General Counsel reported to this Committee on January 10, 2018 that the Metropolitan Transportation Commission (MTC) Conflict of Interest Code (COIC) requires an update. The MTC COIC also serves as the COIC for the Bay Area Toll Authority (BATA), the MTC Service Authority for Freeways and Expressways (MTC SAFE), the Bay Area Headquarters Authority (BAHA), and the Bay Area Infrastructure Financing Authority (BAIFA), and has been adopted as the COIC of the Advancing California Financing Authority (ACFA), through the terms of its joint powers agreement. The formation of ACFA was approved by the ABAG Finance Authority for Nonprofit Corporations on November 8, 2017 and by the ABAG Executive Board on November 16, 2017.

The update to the COIC revises the designated positions to reflect the MTC-Association of Bay Area Governments (ABAG) staff consolidation, MTC's staffing of the Advancing California Financing Authority (ACFA), and MTC's current organizational structure. Incumbents of positions designated in the Appendix to MTC's proposed COIC must file an annual Statement of Economic Interest (FPPC Form 700) with the agency. The changes in the attached COIC (additions in *underlined italics*, deletions in strikethrough) reflect the addition of designated positions as a result of the MTC-ABAG staff consolidation, effective July 1, 2017, and MTC's staffing of ACFA.

The following new positions added as a result of the MTC-ABAG staff consolidation and MTC's staffing of ACFA have been determined to make or participate in the making of decisions that may foreseeably have a material financial effect on an economic interest: Deputy Executive Director, Local Government Services; and Director, SF Estuary Partnership. These positions have been added to Appendix A of MTC's COIC. The disclosure categories are tailored to the responsibilities of each role. Other revisions have been made to reflect changes in MTC's organizational structure and position nomenclature.

# Administration Committee – MTC Resolution No. 1198, Revised February 28, 2018 Page 2 of 2

The Committee authorized posting the draft changes to MTC Resolution No. 1198 for the 45-day notice period required by the FPPC. We received neither any comments nor a request for a public hearing.

I recommend that this Committee authorize staff to submit the proposed COIC to the FPPC for approval, and once FPPC approval is obtained, to forward Resolution No. 1198, Revised, MTC's Conflict of Interest Code, to the Commission for approval.

Adrienne D. Weil

AW:LGM Attachments

J:\COMMITTE\Administration\2018 by Month\03 Mar'2018 Administration Committee\2e\_Reso-1198\_Conflict\_of\_Interest\_Code Memo.docx

#### Revisions in strikeout and underline

#### CONFLICT OF INTEREST CODE FOR THE

#### METROPOLITAN TRANSPORTATION COMMISSION

The Political Reform Act (Government Code Section 81000, et seq.) requires state and local government agencies to adopt and promulgate conflict of interest codes. The Metropolitan Transportation Commission ("MTC"), a statutorily created regional transportation planning agency pursuant to Government Code Section 66500 et seq., is for the purposes of the Political Reform Act, a local government agency pursuant to Government Code Section 82041. MTC also functions as the MTC Service Authority for Freeways and Expressways ("MTC SAFE") pursuant to Streets and Highways Code Sections 2550-2556, and the Bay Area Toll Authority ("BATA") pursuant to Streets and Highways Code Section 30950 et seq. and, pursuant to the Contract for Services dated as of May 30, 2017 between MTC and the Association of Bay Area Governments ("ABAG"), provides consolidated staff to perform work for ABAG. MTC is also a member of and provides staff for the Bay Area Infrastructure Financing Authority ("BAIFA") and the Bay Area Headquarters Authority ("BAHA"), and staffs the Advancing California Financing Authority ("ACFA"), a joint powers authority formed by ABAG and the ABAG Finance Authority for Nonprofit Corporations. The Fair Political Practices Commission has adopted a regulation (2 Cal. Code Regs. Sec. 18730) that contains the terms of a standard conflict of interest code, which can be incorporated by reference in an agency's code. After public notice and hearings, the standard code may be amended by the Fair Political Practices Commission to conform to amendments in the Political Reform Act. Therefore, the terms of 2 Cal. Code of Regs. Sec. 18730 and any amendments to it duly adopted by the Fair Political Practices Commission are hereby incorporated by reference. This regulation and the attached Appendices, designating positions and establishing disclosure categories, shall constitute the conflict of interest code of the Metropolitan **Transportation Commission (MTC).** 

Individuals holding designated positions shall file their statements of economic interests with MTC, which will make the statements available for public inspection and reproduction. (Gov. Code Sec. 81008.) All statements will be retained by MTC.

### APPENDIX A

#### **DESIGNATED POSITIONS**

<u>Designated Position</u>	Assigned Disclosure Category		
Deputy Executive Director, Policy	1, 3, 4		
Deputy Executive Director, Operations	1, 3, 4		
Deputy Executive Director, Local Government Services (LGS)	1, 3, 4		
General Counsel	1, 3, 4		
Deputy General Counsel	1, 3, 4		
Senior Counsel	1, 3, 4		
Associate Counsel	1, 3, 4		
Special Counsel	1, 3, 4		
Director, Administrative Services Administration & Facilities	(ADS <u>AF</u> ) <u>1, 2,</u> 3		
Director, <u>Integrated</u> Planning <u>Department</u> (PLN)	2, 3		
Director, Operations (OPS)	2		
Director, Electronic Payments (EPS)	2		
Director, Programming and Allocations (PAC)	2, 3		
Director, Legislation and Public Affairs (LPA)	1, 3		
Director, Technology Services (TSS)	2		
Director, Bay Area Headquarters Authority ("BAHA")	1, 3		
Director, SF Estuary Partnership	2, 3		
Director, Budget & Revenue (aka Deputy Finance Director)	<u> </u>		
Director, Treasury (aka Deputy Treasurer)	<u> </u>		
Principals Assistant Directors: ADS, PLN, PAC, LGS	2, 3		
Principals Assistant Directors: OPS, EPS, TSS	2		
Principals Assistant Directors: LPA	1		
Principals Assistant Directors: BAHA AF	1, 3		
Principals Assistant Directors: Finance	1		
Clipper® Executive Board Members	2		
Consultants/New Positions	*		

<sup>\*</sup>Consultants and new positions shall be included in the list of designated positions and shall disclose pursuant to the broadest disclosure category in the code, subject to the following limitation:

The Executive Director may determine in writing that a particular consultant or new position, although a "designated position," is hired to perform a range of duties that is limited in scope and thus is not required to fully comply with the disclosure requirements described in this section. Such determination shall include a description of the consultant's or new position's duties and, based upon

that description, a statement of the extent of disclosure requirements. The Executive Director's determination is a public record and shall be retained for public inspection in the same manner and location as this conflict of interest code. (Gov. Code Section 81008.) Nothing herein excuses any such consultant from any other provision of the conflict-of-interest code.

#### OFFICIALS WHO MANAGE PUBLIC INVESTMENTS

It has been determined that the positions listed below manage public investments and shall file a statement of economic interests pursuant to Government Code Section 87200.

MTC Commissioners Chief Financial Officer Executive Director

An individual holding one of the above listed positions may contact the Fair Political Practices Commission for assistance or written advice regarding their filing obligations if they believe their position has been categorized incorrectly. The Fair Political Practices Commission makes the final determination whether a position is covered by Government Code Section 87200.

#### **APPENDIX B**

#### **DISCLOSURE CATEGORIES**

Designated positions shall disclose pursuant to the appropriate disclosure category as indicated in Appendix A.

- CATEGORY 1 Investments and business positions in business entities, and income, including receipt of loans, gifts, and travel payments, from, entities that provide services, products, or equipment of the type utilized by MTC, including public utilities, consultants, transportation companies, and manufacturers.
- CATEGORY 2 Investments and business positions in business entities, and income including receipt of loans, gifts, and travel payments, from, sources that provide services, products, or equipment of the type utilized by the designated position's department or division.
- CATEGORY 3 All interests in real property located within the jurisdiction or within two miles of the boundaries of the jurisdiction or within two miles of any land owned or used by MTC.
- CATEGORY 4 Investments and business positions in business entities, and income, including receipt of loans, gifts, and travel payments, from, sources that filed a claim against MTC during the previous two years, or have a claim pending against MTC.

W.I.: 99110 I.D.: File 1

Referred by: Administration Committee

Revised: 06/26/91-C 07/27/94-C

11/18/98-C 06/28/00-C 11/20/02-C 09/28/11-C 05/22/13-C 03/25/15-C 09/28/16-C 04/25/18-C

#### **ABSTRACT**

Resolution No. 1198, Revised

#### **Subject**

This resolution adopts the amendments to the Metropolitan Transportation Commission's Conflict of Interest Code, directs the Executive Director to submit a copy of the amended code to the Fair Political Practices Commission, provides for future amendments, and revises Appendix A of the Commission Procedures Manual (Resolution No. 1058).

Resolution No. 1198 supersedes Resolution No. 859.

This resolution was revised on June 26, 1991 to include the disclosure of "business positions in business entities," to add a disclosure category for telecommunications services and equipment manufacturers to cover the activities of the MTC SAFE, to update the designated positions to reflect MTC's current organizational structure, and to clarify the definition of "consultant."

This resolution was revised on July 27, 1994 to amend the disclosure categories to cover MTC and MTC SAFE activities in the areas of towing services and intelligent vehicle highway systems (IVHS) and to update the designated positions to reflect MTC's current organizational structure.

This resolution was revised on November 18, 1998 to amend the conflict of interest code to reflect changes in FPPC regulations, amend the disclosure categories to cover the MTC Service Authority for Freeways and Expressways ("MTC SAFE") and Bay Area Toll Authority ("BATA") activities, and to update the designated positions to reflect MTC's current organizational structure.

This resolution was revised on June 28, 2000 to add Associate Counsel as a designated position, delete the Legislation and Public Affairs and Finance sections to create one Funding and External Affairs section, and rename Treasury to Finance.

This resolution was revised on November 20, 2002, to delete the Funding and External Affairs section, to create a Programming and Allocations section and a Legislation and Public Affairs section, and to replace the Deputy Executive Director's position with two Deputy Directors' Positions.

This resolution was revised on September 28, 2011, to update the designated positions to reflect MTC's current organizational structure and disclosure categories.

This resolution was revised on May 22, 2013, to more accurately reflect the most current designated positions and assigned disclosure categories in MTC's organizational structure.

This resolution was revised on March 25, 2015, to more accurately reflect the most current designated positions and assigned disclosure categories in MTC's organizational structure.

This resolution was revised on September 28, 2016, to more accurately reflect the most current designated positions and assigned disclosure categories in MTC's organizational structure, and to add Clipper<sup>®</sup> Executive Board member as a designated position.

This resolution was revised on April 25, 2018, to add designated positions in MTC's organization and their assigned disclosure categories resulting from the consolidation of the staffs of MTC and the Association of Bay Area Governments ("ABAG"), pursuant to the Contract for Services between ABAG and MTC, dated as of May 30, 2017 and the formation of the Advancing California Finance Authority, its staffing by MTC, and its adoption of the MTC Conflict of Interest Code; and to more accurately reflect the most current designated positions and assigned disclosure categories in MTC's organizational structure.

W.I.: 99110 I.D.: File 1

Referred by: A&O Committee

RE: <u>Adoption of the Amendments to the Metropolitan Transportation Commission's Conflict</u> of Interest Code.

#### METROPOLITAN TRANSPORTATION COMMISSION

#### **RESOLUTION NO. 1198**

WHEREAS, the Metropolitan Transportation Commission (MTC), is the regional transportation planning agency pursuant to Government Code § 66500 *et seq.*; and

WHEREAS, MTC has adopted for purposes of the Political Reform Act (Government Code § 81000 *et seq.*) a Conflict of Interest Code (Resolution No. 859) which has been approved by the Fair Political Practices Commission; and

WHEREAS, MTC desires to amend its Conflict of Interest Code; and

WHEREAS, the proposed amendments have been submitted to the public for comment and subject to a public hearing; now, therefore, be it

RESOLVED, that the amended Conflict of Interest Code, incorporated herein as though set forth at length as Attachment A, is adopted; and, be it further

RESOLVED, that the Executive Director is directed to submit a copy of the Conflict of Interest Code to the California Fair Political Practices Commission for approval; and, be it further

RESOLVED, that MTC may from time to time further amend Attachment A as appropriate, in accordance with the applicable statutory and regulatory provisions; and, be it further

RESOLVED, that MTC Resolution No. 859 is superseded by Resolution No. 1198; and, be it further

Resolution No. 1198 page two

RESOLVED, that Appendix A of the Commission Procedures Manual (MTC Resolution No. 1058) is revised by Resolution No. 1198.

METROPOLITAN TRANSPORTATION COMMISSION

The above resolution was entered into by the Metropolitan Trans-portation Commission at a regular meeting of the Commission held in

Oakland, California, on October 27, 1982.

W.I.: 99110 I.D.: File 1

Referred by: A&O Committee

Revised: 06/26/91-C 07/27/94-C

11/18/98-C 06/28/00-C 11/20/02-C 09/28/11-C 05/22/13-C 03/25/15-C 09/28/16-C 04/25/18-C

Attachment A - Resolution No. 1198 Page 1 of 5

#### CONFLICT OF INTEREST CODE FOR THE

#### METROPOLITAN TRANSPORTATION COMMISSION

The Political Reform Act (Government Code Section 81000, et seq.) requires state and local government agencies to adopt and promulgate conflict of interest codes. The Metropolitan Transportation Commission ("MTC"), a statutorily created regional transportation planning agency pursuant to Government Code Section 66500 et seq., is for the purposes of the Political Reform Act, a local government agency pursuant to Government Code Section 82041. MTC also functions as the MTC Service Authority for Freeways and Expressways ("MTC SAFE") pursuant to Streets and Highways Code Sections 2550-2556, and the Bay Area Toll Authority ("BATA") pursuant to Streets and Highways Code Section 30950 et seq. and, pursuant to the Contract for Services dated as of May 30, 2017 between MTC and the Association of Bay Area Governments ("ABAG"), provides consolidated staff to perform work for ABAG. MTC is also a member of and provides staff for the Bay Area Infrastructure Financing Authority ("BAIFA") and the Bay Area Headquarters Authority ("BAHA"), and staffs the Advancing California Financing Authority ("ACFA"), a joint powers authority formed by ABAG and the ABAG Finance Authority for Nonprofit Corporations. The Fair Political Practices Commission has adopted a regulation (2 Cal. Code Regs. Sec. 18730) that contains the terms of a standard conflict of interest code, which can be incorporated by reference in an agency's code. After public notice and hearings, the standard code may be amended by the Fair Political Practices Commission to conform to amendments in the Political Reform Act. Therefore, the terms of 2 Cal. Code of Regs. Sec. 18730 and any amendments to it duly adopted by the Fair Political Practices Commission are hereby incorporated by reference. This regulation and the attached Appendices, designating positions and establishing disclosure categories, shall constitute the conflict of interest code of the Metropolitan **Transportation Commission (MTC).** 

W.I.: 99110 I.D.: File 1

Referred by: A&O Committee

Revised: 06/26/91-C 07/27/94-C

11/18/98-C 06/28/00-C 11/20/02-C 09/28/11-C 05/22/13-C 03/25/15-C 09/28/16-C 04/25/18-C

Attachment A - Resolution No. 1198 Page 2 of 5

Individuals holding designated positions shall file their statements of economic interests with MTC, which will make the statements available for public inspection and reproduction. (Gov. Code Sec. 81008.) All statements will be retained by MTC.

W.I.: 99110 I.D.: File 1

Referred by: A&O Committee

Revised: 06/26/91-C 07/27/94-C 06/28/00-C

11/18/98-C 11/20/02-C 05/22/13-C 09/28/16-C 09/28/11-C 03/25/15-C 04/25/18-C

Attachment A - Resolution No. 1198 Page 3 of 5

### **APPENDIX A**

#### **DESIGNATED POSITIONS**

Designated Position	Assigned Disclosure Category
Deputy Executive Director, Policy	1, 3, 4
Deputy Executive Director, Operations	1, 3, 4
Deputy Executive Director, Local Government Services (LGS)	1, 3, 4
General Counsel	1, 3, 4
Deputy General Counsel	1, 3, 4
Senior Counsel	1, 3, 4
Associate Counsel	1, 3, 4
Special Counsel	1, 3, 4
Director, Administration & Facilities (AF)	1, 3
Director, Integrated Planning Department (PLN)	2, 3
Director, Operations (OPS)	2
Director, Electronic Payments (EPS)	2
Director, Programming and Allocations (PAC)	2, 3
Director, Legislation and Public Affairs (LPA)	1, 3
Director, Technology Services (TSS)	2
Director, SF Estuary Partnership	2, 3
Director, Budget & Revenue (aka Deputy Finance Director)	1
Director, Treasury (aka Deputy Treasurer)	1
Assistant Directors: PLN, PAC, LGS	2, 3
Assistant Directors: OPS, EPS, TSS	2
Assistant Directors: LPA	1
Assistant Directors: AF	1, 3
Assistant Directors: Finance	1
Clipper® Executive Board Members	2
Consultants/New Positions	*

<sup>\*</sup>Consultants and new positions shall be included in the list of designated positions and shall disclose pursuant to the broadest disclosure category in the code, subject to the following limitation:

W.I.: 99110 I.D.: File 1

Referred by: A&O Committee

Revised: 06/26/91-C 07/27/94-C

11/18/98-C 06/28/00-C 11/20/02-C 09/28/11-C 05/22/13-C 03/25/15-C 09/28/16-C 04/25/18-C

Attachment A - Resolution No. 1198 Page 4 of 5

The Executive Director may determine in writing that a particular consultant or new position, although a "designated position," is hired to perform a range of duties that is limited in scope and thus is not required to fully comply with the disclosure requirements described in this section. Such determination shall include a description of the consultant's or new position's duties and, based upon that description, a statement of the extent of disclosure requirements. The Executive Director's determination is a public record and shall be retained for public inspection in the same manner and location as this conflict of interest code. (Gov. Code Section 81008.) Nothing herein excuses any such consultant from any other provision of the conflict-of-interest code.

#### OFFICIALS WHO MANAGE PUBLIC INVESTMENTS

It has been determined that the positions listed below manage public investments and shall file a statement of economic interests pursuant to Government Code Section 87200.

MTC Commissioners Chief Financial Officer Executive Director

An individual holding one of the above listed positions may contact the Fair Political Practices Commission for assistance or written advice regarding their filing obligations if they believe their position has been categorized incorrectly. The Fair Political Practices Commission makes the final determination whether a position is covered by Government Code Section 87200.

W.I.: 99110 I.D.: File 1

Referred by: A&O Committee

Revised: 06/26/91-C 07/27/94-C

11/18/98-C 06/28/00-C 11/20/02-C 09/28/11-C 05/22/13-C 03/25/15-C 09/28/16-C 04/25/18-C

Attachment A - Resolution No. 1198 Page 5 of 5

#### **APPENDIX B**

#### DISCLOSURE CATEGORIES

Designated positions shall disclose pursuant to the appropriate disclosure category as indicated in Appendix A.

- CATEGORY 1 Investments and business positions in business entities, and income, including receipt of loans, gifts, and travel payments, from, entities that provide services, products, or equipment of the type utilized by MTC, including public utilities, consultants, transportation companies, and manufacturers.
- CATEGORY 2 Investments and business positions in business entities, and income including receipt of loans, gifts, and travel payments, from, sources that provide services, products, or equipment of the type utilized by the designated position's department or division.
- CATEGORY 3 All interests in real property located within the jurisdiction or within two miles of the boundaries of the jurisdiction or within two miles of any land owned or used by MTC.
- CATEGORY 4 Investments and business positions in business entities, and income, including receipt of loans, gifts, and travel payments, from, sources that filed a claim against MTC during the previous two years, or have a claim pending against MTC.

This is the last page of the conflict of interest code for Metropolitan Transportation Commission.



### CERTIFICATION OF FPPC APPROVAL

Pursuant to Government Code Section 87303, the conflict of interest code for **Metropolitan Transportation Commission** was approved on 2018. This code will become effective on 4128 2018.

John M. Feser, Jr.

Senior Commission Counsel

Fair Political Practices Commission



# Metropolitan Transportation Commission

### Legislation Details (With Text)

File #: 18-0219 Version: 1 Name:

Type: Resolution Status: Consent

File created: 3/9/2018 In control: Programming and Allocations Committee

On agenda: 4/11/2018 Final action:

Title: MTC Resolution No. 4275, Revised. 2017 Transportation Improvement Program (TIP) Amendment

2017-32.

**Sponsors:** 

Indexes:

**Code sections:** 

Attachments: 6c PAC 2c Reso-4275 TIP Amendment 2017-32.pdf

2c Reso-4275 TIP Amendment 2017-32.pdf

 Date
 Ver.
 Action By
 Action
 Result

 4/11/2018
 1
 Programming and Allocations

Committee

Subject:

MTC Resolution No. 4275, Revised. 2017 Transportation Improvement Program (TIP) Amendment

2017-32.

Presenter:

Adam Crenshaw

**Recommended Action:** 

Commission Approval

#### **COMMISSION AGENDA ITEM 6c**

# **Metropolitan Transportation Commission Programming and Allocations Committee**

April 11, 2018 Agenda Item 2c

MTC Resolution No. 4275, Revised

**Subject:** 2017 Transportation Improvement Program (TIP) Amendment 2017-32.

**Background:** 

The federally required TIP is a comprehensive listing of Bay Area surface transportation projects that are to receive federal funding, are subject to a federally required action, or are considered regionally significant for air quality conformity purposes during the four-year period from fiscal year 2016-17 through fiscal year 2019-20. MTC, as the federally designated Metropolitan Planning Organization (MPO) for the nine-county San Francisco Bay Area, is required to prepare and adopt an updated TIP every two years under state statute. The 2017 TIP was adopted by the Commission on September 28, 2016, and approval by the Federal Highway Administration (FHWA) and Federal Transit Administration (FTA) was received on December 16, 2016. The 2017 TIP is valid for four years under federal regulations. The TIP may be revised to make necessary changes prior to the next update. The TIP is posted on the Internet at: http://mtc.ca.gov/our-work/fund-invest/transportation-improvement-program.

Amendment 2017-32 makes revisions to 46 projects with a net funding increase of approximately \$952 million. Among other changes, this revision:

- Amends 11 new exempt projects into the TIP and updates the funding plan of one project to reflect programming decisions in the One Bay Area Grant Program 2 (OBAG2) County, Priority Conservation Area and Community-Based Transportation Plans programs;
- Amends four new exempt projects into the TIP and updates nine existing projects to reflect the recent adoption of the 2018 State Transportation Improvement Program;
- Updates the funding plans of three projects to reflect changes in MTC's Regional Exchange program;
- Combines three existing managed lane projects on the I-680 corridor in Contra Costa County into the I-680 North Bound Express Lane Conversion/High Occupancy Vehicle Extension and Operational Improvements project and splits out the Freeway Performance Initiative Program for the I-680 Corridor project into its component pieces to facilitate the delivery of the projects and phases of the Contra Costa Transportation Authority's Innovate 680 Program; and
- Updates the funding plans and back-up listings of six State Highway Operations and Protection Program (SHOPP) funded grouped listings to reflect the recent adoption of the 2018 SHOPP, including the addition of approximately \$724 million in SHOPP funds.

The revisions made with this amendment do not conflict with the financial constraint requirements of the TIP, and therefore the 2017 TIP remains financially constrained with this amendment.

The revisions made pursuant to this amendment will not change the air quality conformity finding; therefore, a conformity determination is not required.

The TIP Revision Summary for this amendment is attached (Attachment 1) and is also available in the MTC offices at 375 Beale Street, San Francisco, CA, and is posted on the Internet at: <a href="http://mtc.ca.gov/our-work/fund-invest/tip/tip-revisions-and-amendments">http://mtc.ca.gov/our-work/fund-invest/tip/tip-revisions-and-amendments</a>.

The TIP public participation process also serves to satisfy the public involvement requirements of the FTA annual Program of Projects, for applicable funds.

The Moving Ahead for Progress in the 21st Century Act (MAP-21) established new requirements for performance management to ensure the most efficient investment of Federal transportation funds. To incorporate the new federal performance requirements into the TIP, MTC is required to show (1) that the TIP "makes progress towards achieving [the region's] performance targets" and (2) that the TIP includes, "to the maximum extent practicable, a description of the anticipated effect of the TIP towards achieving the performance targets." These requirements will apply to any TIP amendment approved after May 27, 2018. Because federal approval of this amendment (2017-32) may occur after that date, MTC's efforts to meet these requirements are described in Attachment 2.

This amendment will be transmitted to Caltrans after the Commission approval; after its review, Caltrans will forward the amendment to FTA/FHWA as required for final federal agency review and approval.

**Issues:** Elements of this revision are contingent upon Commission approval of

programming changes included in Agenda Item 2f MTC Resolution No. 4202, Revised, OBAG2 Revisions and updates on OBAG1 and OBAG2

PCA Program of Projects.

**Recommendation:** Refer Resolution No. 4275, Revised to the Commission for approval.

**Attachments:** Attachment 1, Summary Report of Amended Projects for TIP Amendment

2017-32

Attachment 2, Performance Measure Implementation and Evaluation

MTC Resolution No. 4275, Revised

# TIP Revision Summary 2017-32

# **Attachment 1**

TIP ID	Sponsor	Project Name	Description of Change	Funding Change (\$)	Funding Change (%)
System: Loc	cal Road				
ALA170012	Metropolitan Transportation Commission (MTC)	Bay Bridge Forward-Commuter Parking Access Imps.	Update the funding plan to remove \$2.8M in MTC Regional Exchange funds as these funds are being transferred to REG170004	-\$2,800,000	-77.3%
ALA170061	Newark	Thornton Avenue Pavement Rehabilitation	Update the project description to revise the project limits and update the funding plan to remove \$626K in Local funds	-\$626,000	-41.7%
CC-070075	Contra Costa County	Kirker Pass Road NB Truck Climbing Lanes	Update the funding plan to add \$136K in Salestax funds to PE FY15, add \$135K in Local funds to ROW FY16, add \$1.1M in Local funds to CON FY19; remove \$285K in Local funds from PE FY16, remove \$136K in Salestax funds from ROW FY18	\$917,000	5.3%
MRN170027	Marin County	Hicks Valley/MarshallPetaluma/Wilson Hill Rd Rehab	Amend a new exempt project into the TIP with \$1.2M in OBAG2-PCA-STP funds and \$2.7M in Other Local funds	\$3,845,000	~%
NAP130006	American Canyon	Devlin Road and Vine Trail Extension	Update the funding plan to reprogram CON to FY21 and add \$4.15M in CON STIP and \$535K in CON Local funds	\$4,686,000	162.6%
NAP170008	Napa County	Silverado Trail Phase L Rehab	Amend a new project into the TIP with \$196K in RTIP, \$689K in OBAG2-PCA-STP and \$1.8M in Other Local funds	\$2,699,000	~%
REG130005	Metropolitan Transportation Commission (MTC)	Bay Area Housing Initiatives	Update the project description to reflect that funds were reinvested and to add the Bay Area Preservation Pilot; Update the funding plan to add \$10M in MTC Regional Exchange Funds	\$10,000,000	50.0%
SCL170035	Campbell	Campbell - Winchester Blvd Overlay	Update the funding plan to add \$3M in Local funds and \$1.6M in Sales Tax	\$4,554,000	264.0%
SCL170060	San Jose	DTSJ Mobility Streetscape and Public Life Plan	Amend a new exempt project into the TIP with \$813K in OBAG2-STP and \$144K in Other Local funds	\$957,000	~%
SCL170061	San Jose	W San Carlos Urban Village Streets Improvements	Amend a new exempt project into the TIP with \$3.6M in OBAG2-CMAQ, \$4.4M in STIP, and \$2.2M in Other Local	\$10,100,000	~%
SCL170062	San Jose	East Side Alum Rock (East of 680) Urban Village	Amend a new exempt project into the TIP with \$400K in OBAG2-STP and \$46K in Other Local funds	\$446,000	~%
SM-170046	San Mateo CCAG	ITS Improvements in San Mateo County Northern Citi	Amend a new exempt project into the TIP with $8.5M$ in STIP funds and $2.5M$ in VRF funds	\$10,957,000	~%
SOL110006	Solano Transportation Authority (STA)	Jepson: Leisure Town Road (Commerce to New Ulatis)	Update the project description to include bike/ped path and update the funding plan to add \$1.4M in CMAQ and \$6.4M in Other Local and remove \$64K in RIP and reprogram funds between years and phases	\$7,747,408	62.9%
SOL170016	Solano County	Solano County Farm to Market Phase 3	Amend a new exempt project into the TIP with \$2.1M in OBAG2-PCA-STP funds, \$1M in OBAG2-FAS-STP, and \$397K in Other Local funds	\$3,447,000	~%
System: Pu	blic Lands/Trails				
MRN170026	Novato	Hill Recreation Area Improvements	Amend a new exempt project to the TIP with \$794K in Other Local funds	\$794,000	~%
MRN170028	National Park Service	Fort Baker's Vista Point Trail	Amend a new exempt project to the TIP with \$500K in OBAG2-PCA-STP and \$1.1M in Local funds	\$1,600,000	~%
MRN170029	Novato	Carmel Open Space Acquisition	Amend a new, exempt project into the TIP with \$312K in Other Local funds	\$312,000	~%

# TIP Revision Summary 2017-32

# **Attachment 1**

TIP ID	Sponsor	Project Name	Description of Change	Funding Change (\$)	Funding Change (%)
SON170025	Sonoma County Regional Parks	Joe Rodota Trail Bridge Replacement	Amend a new exempt project into the TIP with \$770K in OBAG2-PCA-STP and \$100K in Local funds	\$870,300	~%
System: Re	gional				
NAP170007	Napa (City)	Vine Trail Gap Closure - Soscol Avenue Corridor	Amend a new exempt project into the TIP with \$650K in OBAG2-PCA-STP funds and \$100K in Other Local funds	\$750,000	~%
REG170004	Metropolitan Transportation Commission (MTC)	Bay Bridge Forward - Commuter Parking Initiative	Update the funding plan to add \$2.8M in MTC exchange funds as they are being transferred from ALA170012	\$2,800,000	30.4%
REG170025	Metropolitan Transportation Commission (MTC)	Community-Based Transportation Planning	Amend a new exempt project into the TIP with \$1.5M in OBAG2-STP funds	\$1,500,000	~%
System: Sta	te Highway				
CC-070022	Contra Costa Transportation Authority (CCTA)	I-680 NB HOV Lane Extension between N.Main & SR242	Convert \$5.3M in funding from Sales Tax to RTP-LRP, combine this project with CC-170017 and delete this listing	-\$54,000,000	-100.0%
CC-170017	Contra Costa Transportation Authority (CCTA)	I-680 NB Exp Lane Conversion/HOV Ext & Op Imp	Combine this project with CC-070022 and CC-170003 and update the funding plan to add \$8M in STP that is being transferred from CC-170023 and \$32.1M in RTP-LRP	\$126,000,000	127.3%
CC-170018	Contra Costa Transportation Authority (CCTA)	SR-4 Operational Improvements - Initial Phases	Update the funding plan to remove \$2.2M in Sales Tax and \$70M in RTP-LRP, add \$7.5M RIP and reprogram funds between years and phases	-\$64,750,000	-45.0%
CC-170023	Metropolitan Transportation Commission (MTC)	Freeway Performance Program: I-680 Corridor	Split this project out to CC-170017, CC-170061 and CC-170062 and delete this project listing	-\$10,000,000	-100.0%
CC-170062	Contra Costa Transportation Authority (CCTA)	I-680 Advanced Techologies	Split this project out of CC-170023 and add \$15.2M in Sales Tax and \$37.5M in RTP-LRP	\$52,700,000	~%
NAP090003	Napa Valley Transportation Authority	SR 12/29/221 Soscol Junction Interchange Study	Update the funding plan to add \$1.3M in FY08 STIP, reprogram PSE from FY10 to FY20 and add \$1.5M in FY20 PSE STIP funds	\$2,800,000	44.4%
NAP170009	Napa (City)	Silverado Trail Five-Way Intersection Improvements	Amend a new exempt project into the TIP with \$3.9M in SHOPP, \$2M in CMAQ, \$1.2M in RIP and \$3.55M in local funds	\$10,603,000	~%
SCL090030	Santa Clara Valley Transportation Authority (VTA)	SR 85 Express Lanes	Update the funding plan to add \$8.6M in PSE STIP, \$600K in ROW STIP, and \$2.3M in CON STIP funds	\$11,500,000	6.5%
SCL110002	Santa Clara Valley Transportation Authority (VTA)	Santa Clara County - US 101 Express Lanes	Update the funding plan to add \$20.8M in PSE STIP, \$368K in ROW STIP, and \$13.9M in CON STIP funds	\$35,045,000	8.1%

# TIP Revision Summary 2017-32

## **Attachment 1**

TIP ID	Sponsor	Project Name	Description of Change	Funding Change (\$)	Funding Change (%)
SCL150001	Santa Clara Valley Transportation Authority (VTA)	I-680 Soundwalls - Capitol Expwy to Mueller Ave	Update the funding plan to remove \$95K in FY16 ENV STIP and \$731K in FY18 PSE STIP, add \$727K in FY16 PE VRF and \$275K in FY19 ROW VRF, and reprogram \$3.3M in CON STIP funds from FY20 to FY21	\$176,000	3.9%
SCL170064	Santa Clara Valley Transportation Authority (VTA)	I-280 Soundwalls - Bird Avenue to Los Gatos Creek	Amend a new exempt project into the TIP with \$7M in STIP funds	\$7,000,000	~%
SM-050027	Redwood City	US 101 / Woodside Interchange Improvement	Update the funding plan to add \$23.7M in Sales Tax, \$10M in Local, and \$8M in STIP funds and reprogram funds between years and phases	\$41,640,000	84.8%
SON150009	Sonoma County Transportation Authority (SCTA)	Highway 116/121 Intersection Improvement Project	Update the funding plan to reprogram \$4.3M in RTP-LRP from CON to ROW, change the source for \$2M in PSE from Other Local to Sales Tax, remove \$4.52M in RTP-LRP and add \$897K in FY18 ROW Sales Tax	-\$4,520,000	-17.3%
VAR170005	Caltrans	GL: Safety Improvements - SHOPP Mobility Program	Update the funding plan and back-up listing to reflect the latest information from Caltrans including the addition of \$38.6M in SHOPP funds	\$38,579,000	40.0%
VAR170006	Caltrans	GL: Pavement Resurf./Rehab - SHOPP Roadway Presv.	Update the funding plan and back-up listing to reflect the latest information from Caltrans including the addition of \$81M in SHOPP funds	\$81,082,000	11.2%
VAR170007	Caltrans	GL: Safety Imprv SHOPP Collision Reduction	Update the funding plan and back-up listing to reflect the latest information from Caltrans including the addition of \$48M in SHOPP funds	\$48,323,000	9.5%
VAR170008	Caltrans	GL: Emergency Repair - SHOPP Emergency Response	Update the funding plan and back-up listing to reflect the latest information from Caltrans including the addition of \$30.5M in SHOPP funds	\$30,501,000	6.8%
VAR170009	Caltrans	GL: Safety Improvements - SHOPP Mandates	Update the funding plan and back-up listing to reflect the latest information from Caltrans including the addition of \$18.7M in SHOPP funds	\$18,656,000	30.1%
VAR170010	Caltrans	GL: Bridge Rehab and Reconstruction - SHOPP	Update the funding plan and back-up listing to reflect the latest information from Caltrans including the addition of \$503M in SHOPP funds	\$503,421,000	132.8%
System: Tol	llway				
CC-170003	Bay Area Infrastructure Financing Authority(BAIFA)	CC-680 Northern Segment Express Lane - Northbound	Convert \$2M in funding from Other Local to RTP-LRP, combine this project with CC-170017 and delete this listing	-\$31,900,000	-100.0%
System: Tra	ansit				
ALA150004	Alameda Contra Costa Transit District (AC Transit)	AC Transit: East Bay Bus Rapid Transit	Update the project description and funding plan to add \$2.7M in Prop 1B funds, \$11.3M in Other State, and \$10.3M in Other Local, between mutiple years and phases	\$24,317,871	13.4%
CC-130048	Bay Area Rapid Transit District (BART)	BART Station Modernization Program	Update the funding plan to remove \$16.7M in STIP funds from CON FY22	-\$16,726,000	-9.1%
CC-170060	Bay Area Rapid Transit District (BART)	Concord BART Station Modernization	Amend a new exempt project into the TIP with \$13M in STIP funds	\$13,000,000	~%
CC-170061	Contra Costa Transportation Authority (CCTA)	I-680 Bus On Shoulder	Split this project out of SCL170023 and add \$9.1M in Sales Tax funds	\$9,100,000	~%

				TIP Revision Summary 2017-32	/	Atta	chment '	1
TIP ID	Sponsor	Project Na	nme	Description of Change			Funding Change (\$)	Funding Change (%)
SF-050024	San Francisco Municipal SFMTA:Train Control & Trolley Signal Transport Agency (SFMTA)		Update the funding plan to add \$13.8M in STIP funds to CON FY21		DN FY21	\$13,752,000	0 15.3%	
						Total Funding Change:	\$951,855,579	9
				TIP Revision Summary				
	Fed	eral	State	Regional	Local	Total		2017 TIP Only
Current:	\$197,0	98,933	\$2,406,518,497	\$73,076,833	\$1,098,081,818	\$3,774,776,08	1	\$2,342,338,409
Proposed:	\$313,1	71,933	\$3,144,816,527	\$73,076,833	\$1,195,566,367	\$4,726,631,66	0	\$3,204,408,390
т торозси.	. ,							

## Agenda Item 2b – Attachment 2 Performance Measure Implementation and Evaluation Page 1 of 3

## **Background**

The Moving Ahead for Progress in the 21st Century Act (MAP-21) established new requirements for performance management to ensure the most efficient investment of Federal transportation funds. To incorporate the new federal performance requirements into the Transportation Improvement Program (TIP), which will apply to amendments made after May 27, 2018, MTC is required to show (1) that the TIP "makes progress towards achieving [the region's] performance targets" and (2) that the TIP includes, "to the maximum extent practicable, a description of the anticipated effect of the TIP towards achieving the performance targets."

## **Implementation Status of Federal Performance Rules**

- Performance Measure 1 (PM1) Target-Setting (Safety) MTC completed its first round of road safety target-setting in January, 2018, choosing to support the State's Towards Zero Deaths 2018 safety targets through ongoing planning and programming. This milestone was reached following a series of meetings with Caltrans officials and representatives of other Metropolitan Planning Organizations (MPOs) during 2017, as well as a public comment period and stakeholder consultation through the Bay Area Partnership. Staff has begun collaboration with Caltrans and other MPOs on 2019 statewide safety targets (which will be completed by August, 2018) and will develop a proposal for 2019 target-setting this fall in time to meet the February, 2019 deadline.
- PM2 Target-Setting (Pavement and Bridge Asset Management) MTC continues to follow the State's Asset Management Plan development process and expects to receive the State's proposal for 2020 and 2022 targets this spring. MTC will develop a recommendation for the first round of pavement and bridge asset management regional target-setting by the fall, with target-setting completed by the November, 2019 deadline.
- PM3 Target-Setting (System Performance and the Congestion Mitigation and Air Quality Improvement Program [CMAQ]) MTC is meeting regularly with the State to develop consistent performance targets for the San Francisco-Oakland Urbanized Area (UA) and the San Jose UA under the CMAQ performance requirements. These targets are expected to be finalized by May, 2018. MTC's approach for target-setting for the first round of non-CMAQ performance targets under PM3 will be finalized by November, 2018.
- Transit Asset Management (TAM) Target-Setting MTC set its first round of regional TAM targets, in coordination with transit operators, in June, 2017. Stakeholder input was provided through the TAM Steering Committee, made up of asset management staff from the region's transit operators. MTC is already working with operators on the second round of this annual target-setting process for calendar year 2018, with an expected completion date later in spring, 2018.
- TIP and Regional Transportation Plan (RTP) Integration Federal requirements related to performance-based planning and programming have been integrated in a range of documents, including the Overall Work Program (OWP), Quarterly Progress Reports (QPRs), and MTC's agency work plan and budgets. With regards to the TIP, staff is developing a new analysis for the 2019 TIP that will provide a much more granular look at how the package of investments listed in the TIP support the advancement of specific federal performance targets (see discussion below). With regards to the RTP, the next RTP (*Plan Bay Area 2050*) will incorporate an evaluation of the proposed Plan against the federal measures and targets. However, as the most recent RTP, *Plan Bay Area 2040*, was just adopted in July, 2017, the next Plan is not expected to be adopted until summer, 2021.

## Agenda Item 2b – Attachment 2 Performance Measure Implementation and Evaluation Page 2 of 3

## **Adopted Targets**

Target-setting summaries taken to the Joint MTC Planning Committee with the ABAG Administrative Committee in June, 2017, for transit asset management, and the MTC Planning Committee in December, 2017, for road safety, are included in Appendices 2-A and 2-B, respectively. The appendices include tables that summarize the numeric targets for each measure, as appropriate, as well as more information about the methodologies and specific targets set. MTC is also in the process of setting CMAQ performance targets and a similar report is expected for those in June, 2018.

### **Evaluating the TIP as Amended**

Staff has reviewed the TIP as Amended through TIP Revision 2017-32 and believes the projects included in this document will yield positive benefits, both in terms of improving roadway safety and improving the condition of transit assets across the region. To demonstrate this, staff have completed three analyses as discussed below.

### Roadway Safety Projects

Staff have reviewed the TIP as Amended through TIP Revision 2017-32 to identify projects that make progress towards achieving the region's roadway safety goals. These projects are funded through a number of programs, including those with a primary focus on improving safety such as the Highway Safety Improvement Program, the state's Active Transportation Program and the regional Safe Routes to School programs. In total, approximately 80 projects aim to direct about \$189 million in funding over the four years of the 2017 TIP to improving safety. Some of the largest projects in the active years of the TIP are:

- City of Alameda's Central Avenue Safety Improvements project;
- MTC's Innovative Deployments to Enhanced Arterials Category 1 program;
- Alameda County's Safe Routes to School program;
- City of East Palo Alto's US-101 Pedestrian/Bicycle Overcrossing; and
- City and County of San Francisco's Lombard Street Vision Zero Project

#### Transit Asset Management Projects

Over the four years of the 2017 TIP, more than \$7.4 billion will be invested in various transit assets. The largest of these projects include Caltrain Modernization, BART Railcar Replacement and Expansion, BART Warm Springs to Berryessa Extension, and BART Transbay Core Capacity Improvements. Of the planned investments of the TIP period, \$2.6 billion is directed to new or expanded transit services, which are expected to improve the region's share of transit assets in good condition by adding new infrastructure, facilities, and vehicle fleets. These new services include: Central Subway, SMART Larkspur Extension, and several Bus Rapid Transit (BRT) projects - Van Ness and Geary in San Francisco, and AC Transit's East Bay BRT. The remaining \$4.8 billion in transit asset investments will be used for the replacement and rehabilitation of existing transit assets, including vehicles, passenger and maintenance facilities, and equipment.

#### All Major Investments

Staff has also explored the cross-cutting performance implications of major projects through the *Plan Bay Area 2040* Project Performance Assessment Process. This analysis includes not only a benefit-cost analysis that incorporates time, cost, safety, health, air quality, greenhouse gas emissions, noise, and other factors, but also a qualitative targets assessment for the agency's 13 regional performance targets. Many of the largest projects in the TIP are reflected in this analysis, including:

## Agenda Item 2b – Attachment 2 Performance Measure Implementation and Evaluation Page 3 of 3

- Route 84 Widening from Pigeon Pass to I-680
- BART Extension from Berryessa to Santa Clara
- Geary BRT
- Jepson Parkway

Notably, the analysis also covers state of good repair investments, including several analyses for rail and bus operators related to their package of overall maintenance investments over the next two decades. More information on the results and methodology used for this work can be found in the Plan Bay Area 2040: Final Performance Assessment Report (<a href="http://2040.planbayarea.org/reports">http://2040.planbayarea.org/reports</a>) and the Plan Bay Area 2040: Project Performance Assessment Final Results (<a href="http://bayareametro.github.io/performance/dashboard/">http://bayareametro.github.io/performance/dashboard/</a>).

#### **Future Efforts**

As noted above, staff is working on a comprehensive performance analysis approach for all projects in the TIP, starting with the 2019 TIP cycle. This approach will reflect all of the federally-required performance targets and seeks to quantify impacts to the greatest extent practicable, while at the same time focusing on consistency and accuracy across projects. Details on the performance assessment methodology and results will be available as part of the draft 2019 TIP document that is expected to be released for public review this summer.

Joint MTC Planning Committee with the ABAG Administrative Committee June 2, 2017
Page 6

Attachment C Agenda Item 5b

## June 2017 Target-Setting Summary: Transit Asset Management Targets

## **Overview**

The transit asset management (TAM) final rule published by FTA in July 2016 established a National TAM System in accordance with MAP-21. The rule contained new requirements for public transit providers, and designated recipients such as MTC. The major requirements of the rule include:

1) State of Good Repair (SGR) Performance Targets – Targets must be set for each applicable asset including Rolling Stock, Equipment, Infrastructure, and Facilities. The final rule establishes SGR standards and SGR performance measures as shown below:

Asset Category	Performance Measure
Rolling Stock: All revenue vehicles	Percentage of revenue vehicles within a particular asset class that have either met or exceeded their Useful Life Benchmark (ULB)
Facilities: All buildings or structures and parking facilities	Percentage of facilities within an asset class, rated below condition 3 (fair) on the TERM scale
Infrastructure: Only rail fixed guideway, tracks, signals and systems	Percentage of guideway directional route-miles with performance restrictions
Equipment: Only non-revenue (service) vehicles	Percentage of non-revenue vehicles that have either met or exceeded their ULB

In the case of rolling stock and facilities, the major asset categories are further broken down into distinct asset classes, with targets required for each asset class. For the 2017 target-setting effort, targets for rolling stock were set by asset class (trains, buses, trolleys, etc.) but a single target was set for all the facilities combined, as MTC does not have all the information required to classify facilities components into the classes defined by FTA.

Note that over time some targets improve relative to existing performance measures if there is funding available to replace or repair assets that are in poor condition. On the other hand, if there is no funding available to replace or repair assets, targets can worsen due to these assets aging another year and exceeding their useful lives.

- 2) **Development of TAM Plans** Tier I operators (rail operators and any operators with 101 or more vehicles) must do their own TAM plan consisting of nine required elements. Tier II operators (operators with 100 vehicles or less) may do their own plan or participate in a group plan. There are only four required elements to the TAM plan for Tier II operators.
- 3) **Reporting** Operators must report annually to FTA on SGR targets, asset conditions, and progress made towards meeting set targets.

The TAM Rule required transit providers to set SGR performance targets by January 1, 2017. The Planning Rule requires that each MPO establish targets no later than 180 days after the date on which the transit providers establish their performance targets. Therefore, staff has developed proposed targets to meet the year 2017 target-setting deadline of July 1st for transit asset management.

Joint MTC Planning Committee with the ABAG Administrative Committee June 2, 2017
Page 7

Appendix 2-A
Attachment C
Agenda Item 5b

#### Target-Setting Approach and Rationale

To set the initial targets, MTC staff assessed the current condition of operators' assets using data from the Regional Transit Capital Inventory (RTCI). The RTCI is a comprehensive regional database of the transit assets that are owned by transit agencies across the region. MTC developed the RTCI in order to collect consistent and comparable data on the region's transit capital assets and associated replacement and rehabilitation costs from each operator.

To set the target for each asset category, MTC staff provided each operator with existing performance measures (by asset class) for their asset inventory included in the RTCI and requested that each operator conduct an analysis of expected funding from all sources for the coming fiscal year that will be used to repair or replace transit assets. Operators used this assessment to predict which vehicle assets would be replaced or repaired, and presented MTC with a target percentage of assets expected not to be in a state of good repair by the end of the fiscal year.

Staff worked with the operators to keep the targets realistic and base them on reasonable financial projections. For revenue vehicles, facilities, and non-revenue vehicles, MTC staff consolidated the targets for all operators to identify a regional target for each asset class. For infrastructure (i.e., rail guideway), MTC staff selected a slightly more ambitious target than the consolidated target of regional operators, which forecast a slight decline in conditions in 2017. By setting a target of preserving current conditions, this target may be more difficult to achieve given available funding.

#### Summary of Proposed Targets

As presented in detail in **Attachment D**, staff recommends setting the following targets for transit asset management for year 2017. As shown below, the regional targets seek to reduce the share of revenue vehicles, facilities, and non-revenue vehicles considered not to be in a state of good repair, while keeping the infrastructure target similar to the current performance measure.

#### Percent of Assets Not in a State of Good Repair

Asset Category	Current Performance	2017 Target
Revenue Vehicles	31%	28%
Facilities	32%	25%
Infrastructure	2.4%	2.4%
Non-Revenue Vehicles	55%	48%

#### Targets to be Set in the Next Six Months

Staff will continue working on 2018 *road safety* targets in coordination with Caltrans and other stakeholders. These targets must be adopted by MTC by February 27, 2018.

Appendix 2-A
Attachment D
Agenda Item 5b

Joint MTC Planning Committee with the ABAG Administrative Committee June 2, 2017 Page  $8\,$ 

## **Proposed 2017 Targets for Transit Asset Management**

## **General Information**

Goal	Infrastructure Condition
Performance Measure(s)	<ul> <li>Percentage of revenue vehicles that have met or exceeded their useful life benchmark (ULB) by asset class</li> <li>Percentage of facilities within a condition rating below fair by asset class</li> <li>Percentage of guideway directional route-miles with performance restrictions</li> <li>Percentage of non-revenue vehicles that have met or exceeded their ULB</li> </ul>
Target(s) for Year	2017
Target(s) Deadline for MTC Approval	July 1, 2017

Joint MTC Planning Committee with the ABAG Administrative Committee June 2, 2017 Page 9

Appendix 2-A
Attachment D
Agenda Item 5b

## **Current Conditions and Proposed Targets**

Measure	Subcategory	Current ( <u>2016</u> )	Target ( <u>2017</u> )	Total #	Measure ID
Percentage of revenue	Articulated bus	24%	13%	400	US-19a
vehicles that have met or exceeded their useful life benchmark (ULB)	Automated guideway vehicle	0%	0%	12	US-19b
benefiniar k (CLB)	Bus	22%	18%	2,120	US-19c
	Bus rapid transit	0%	0%	29	US-19d
	Cable car	0%	0%	42	US-19e
	Commuter rail – locomotive	57%	58%	35	US-19f
	Commuter rail – passenger coach	40%	42%	129	US-19g
	Commuter rail – self-propelled passenger car	42%	44%	50	US-19h
	Ferryboat	28%	29%	18	US-19i
	Heavy rail	88%	85%	669	US-19j
	Light rail	0%	0%	250	US-19k
	Over-the-road bus	3%	12%	176	US-19l
	Trolley bus	0%	0%	333	US-19m
	Van	39%	37%	622	US-19n
	Vintage trolley	46%	25%	43	US-190
Percentage of facilities with a condition rating below fair	n/a*	32%	25%	N/A	US-20
Percentage of guideway directional route-miles with performance restrictions	n/a	2.4%	2.4%	N/A	US-21
Percentage of non-revenue vehicles that have met or exceeded their ULB	n/a	55%	48%	1,941	US-22

<sup>\* =</sup> For the 2017 target-setting effort, a single target was set for all facilities combined. This is due to the fact that MTC does not currently have sufficient information from operators required to classify facilities and components of facilities into the specific classes defined by FTA.

## Performance Measure Implementation and Evaluation Planning Committee December 1, 2017

Appendix 2-B
Attachment B
Agenda Item 4b

**December 2017 Target-Setting Summary:** Road Safety Targets

#### Overview

Page 1

The safety performance management final rule published by FHWA in March 2016 established national road safety performance management in accordance with MAP-21. The rule contained new requirements for State DOTs and MPOs. The major requirements of the rule are:

1) **Road Safety Performance Targets** – The final rule established five performance measures to assess safety on all public roads and targets must be established for each measure. The final rule establishes the following road safety performance measures:

Measure	Definition
Number of fatalities	The total number of persons suffering fatal injuries in a motor vehicle crash during a calendar year.
Rate of fatalities	The ratio of total number of fatalities to the number of vehicle miles traveled (VMT, in 100 Million VMT) in a calendar year.
Number of serious injuries	The total number of persons suffering at least one serious injury in a motor vehicle crash during a calendar year
Rate of serious injuries	The ratio of total number of serious injuries to the number of VMT (in 100 Million VMT) in a calendar year.
Number of non-motorized fatalities and non-motorized serious injuries (bicyclists and pedestrians)	The combined total number of non-motorized fatalities and non-motorized serious injuries involving a motor vehicle during a calendar year.

The measures are reported using 5-year rolling averages to capture long-term performance trends. The first performance period, calendar year 2018, represents the annual average for 2014 to 2018. State DOTs must set annual numerical targets each year for each safety measure to comply with the regulation. MPOs have the option of supporting State targets or setting their own region-specific numerical targets on a target-by-target basis. This decision may be revisited annually.

- 2) **Reporting** MTC must report annually to Caltrans on its proposed safety targets. If MTC chooses to set region-specific numerical targets, MTC must also report progress made towards meeting set targets. The measures and targets should inform agency planning and funding decisions to carry out the Highway Safety Improvement Program (HSIP). MPOs will report progress on these measures in future Regional Transportation Plans (RTPs) and Transportation Improvement Programs (TIPs).
- 3) **Evaluation** State DOTs and MPOs meet or make "significant progress" towards their safety goal if they achieve the target or improve performance in at least four out of five of the safety measures. If a State DOT does not meet or make "significant progress" then it will lose flexibility in spending HSIP funds. FHWA *will not* evaluate MPOs on their progress towards targets. However, FHWA will review MPO performance as part of the triennial review process.

MPOs are required to establish their 2018 safety targets no later than February 28, 2018, six months after the state DOT requirement. The process will be repeated on an annual basis going forward.

Planning Committee December 1, 2017 Page 2 Appendix 2-B
Attachment B
Agenda Item 4b

## Target-Setting Approach and Rationale

In compliance with new federal performance management rules, state and regional safety performance targets must be coordinated with Caltrans. In August 2017, Caltrans set the 2018 statewide safety performance targets. Caltrans used a vision-based target-setting approach to establish ambitious targets that aligned with the State's Towards Zero Deaths goal for zero traffic fatalities in 2030 and the State Highway Safety Plan. The State's most aggressive safety target is for non-motorized fatalities and serious injuries.

This fall, staff sought input from stakeholders on target-setting options for MTC's MPO safety performance targets. Staff sought feedback at meetings with CMA Planning Directors, Partnership Board, and Partnership working groups and through outreach to safety advocates. Stakeholders provided input on their preferred target setting approach and discussed strategies the region could take to improve safety performance. Most stakeholders backed the option to support the State's targets (known as Option 1). There was also support for setting more ambitious region-specific numeric targets (known as Option 3). Stakeholders also noted that this was an unfunded mandate and suggested areas that MTC's programming and policies could be enhanced to improve regional safety and the ability for the region to achieving federal safety targets. A summary of input from stakeholders and comment letters received can be found in **Attachments C and D**, respectively.

Based on target-setting coordination with Caltrans and feedback from Bay Area stakeholders, staff has identified supporting Caltrans 2018 statewide targets as the preferred targets option for MTC. Caltrans' statewide targets are ambitious and align with a Vision Zero approach adopted by several Bay Area jurisdictions. Supporting these aggressive targets reflects the importance of roadway safety to MTC and its stakeholders while providing strong alignment with the state. MTC will monitoring regional progress toward statewide target and report region-specific data for the safety performance measures through Vital Signs.

### Summary of Proposed Targets

Measure	2018 Target
Number of fatalities	Support State Target
Rate of fatalities	Support State Target
Number of serious injuries	Support State Target
Rate of serious injuries	Support State Target
Number of non-motorized fatalities and non-motorized serious injuries (bicyclists and pedestrians)	Support State Target

## Targets to be Set in the Next Six Months

Over the next six months, staff will work to set 2020 targets related to CMAQ (including traffic congestion and mobile emissions) as well as 2018 transit asset management targets. Future work in 2018 will focus on other asset management categories (pavement and bridges) as well as system performance (reliability and goods movement).

Appendix 2-B
Attachment C
Agenda Item 4b

Planning Committee December 1, 2017 Page 1

## **Proposed 2018 Targets for Roadway Safety**

## **General Information**

Goal	Safety
Performance Measure(s)	<ul> <li>Number of fatalities (5-year rolling average; all public roads)</li> <li>Rate of fatalities per 100 million vehicle miles traveled (5-year rolling average; all public roads)</li> <li>Number of serious injuries (5-year rolling average; all public roads)</li> <li>Rate of serious injuries per 100 million vehicle miles traveled (5-year rolling average; all public roads)</li> <li>Number of non-motorized fatalities and non-motorized serious injuries (5-year rolling average; all public roads)</li> </ul>
Target(s) for Year	2018
Target(s) Deadline for MTC Approval	February 28, 2018

The Metropolitan Transportation Commission has elected to support safety targets adopted by Caltrans in August 2017 for use in calendar year 2018. These targets align with a Towards Zero Deaths goal by year 2030.

Date: September 28, 2016

W.I.: 1512 Referred by: PAC Revised: 12/21

12/21/16-C 02/22/17-C 03/22/17-C 04/26/17-C 06/28/17-C 07/26/17-C 09/27/17-C 11/15/17-C 01/24/18-C 02/28/18-C 03/28/18-C 04/25/18-C

## ABSTRACT Resolution No. 4275, Revised

This resolution adopts the 2017 Transportation Improvement Program (TIP) for the San Francisco Bay Area.

Further discussion of the 2017 TIP adoption is contained in the Programming & Allocations Committee summary sheets dated September 14, 2016, December 14, 2016, February 8, 2017, March 8, 2017, April 12, 2017, June 14, 2017, and July 12, 2017, the Planning Committee summary sheet dated July 14, 2017 and the Programming & Allocations Committee summary sheets dated September 13, 2017, November 8, 2017, January 10, 2018, and February 14, 2018, the Planning Committee summary sheet dated March 9, 2018 and the Programming & Allocations Committee summary sheets dated March 7, 2018 and April 11, 2018. This resolution was revised as outlined below. Additional information on each revision is included in attachment B: 'Revisions to the 2017 TIP'.

## 2017 TIP Revisions

				MTC	
Revision		# of	Net Funding	Approval	Final Approval
#	Revision Type	Projects	Change (\$)	Date	Date
2017-01	Admin. Mod.	61	-\$3,823,767	12/21/2016	12/21/2016
2017-02	Admin. Mod.	6	\$544,852	1/31/2017	1/31/2017
2017-03	Amendment	69	\$819,826,956	12/21/2016	2/8/2017
2017-04	Admin. Mod.	15	-\$111,504	3/6/2017	3/6/2017
2017-05	Admin. Mod.	12	\$22,741,790	4/5/2017	4/5/2017
2017-06	Amendment	11	\$68,189,237	2/22/2017	3/14/2017
2017-07	Admin. Mod.	15	-\$8,341,530	4/28/2017	4/28/2017
2017-08	Amendment	73	\$840,375,166	3/22/2017	4/14/2017
2017-09	Admin. Mod.	24	\$17,810,414	6/9/2017	6/9/2017
2017-10	Amendment	14	\$101,213,635	4/26/2017	6/8/2017
2017-11	Admin. Mod.	4	-\$1,360,312	7/6/2017	7/6/2017

ABSTRACT MTC Resolution No. 4275, Revised Page 2

Revision		# of	Net Funding	MTC Approval	Final Approval
#	Revision Type	Projects	Change (\$)	Date	Date
2017-12	Admin. Mod.	20	-\$6,802,149	8/2/2017	8/2/2017
2017-13	Amendment	48	\$221,344,142	6/28/2017	8/3/2017
2017-14	Amendment	61	\$3,846,016,088	7/26/2017	8/23/2017
2017-15	Admin. Mod.	16	\$12,222,653	9/20/2017	9/20/2017
2017-16	Amendment	13	\$19,557,138	7/26/2017	9/5/2017
2017-17	Admin. Mod.	20	-\$336,931	10/12/2017	10/12/2017
2017-18	Admin. Mod.	5	-\$466,894	11/6/2017	11/6/2017
2017-19	Amendment	31	\$4,412,223,691	9/27/2017	10/25/2017
2017-20	Admin. Mod.	18	\$4,097,482	11/21/2017	11/21/2017
2017-21	Admin. Mod.	14	\$30,249,023	12/21/2017	12/21/2017
2017-22	Amendment	19	\$66,639,566	11/15/2017	2/8/2018
2017-23	Admin. Mod.	45	\$74,465,507	2/14/2018	2/14/2018
2017-24	Admin. Mod.	10	\$12,999,000	3/9/2018	3/9/2018
2017-25	Amendment	134	\$581,480,200	1/24/2018	W
2017-26	Admin. Mod.	Pending	Pending	Pending	Pending
2017-27	Amendment	93	\$3,540,181,459	2/28/2018	Pending
2017-28	Amendment	1	\$362,998,000	3/28/2018	Pending
2017-29	Admin. Mod.	Pending	Pending	Pending	Pending
2017-30	Amendment	51	\$74,051,359	3/28/2018	Pending
2017-31	Admin. Mod.	Pending	Pending	Pending	Pending
2017-32	Amendment	46	\$951,855,579	4/25/2018	Pending
Net Fundi	ng Change	949	\$16,059,839,850		
Absolute I	Funding Change		\$16,102,326,024		

Date: September 28, 2016

W.I.: 1512 Referred by: PAC

Re: Adoption of the 2017 Transportation Improvement Program (TIP)

## METROPOLITAN TRANSPORTATION COMMISSION RESOLUTION NO. 4275

WHEREAS, the Metropolitan Transportation Commission (MTC) is the regional transportation planning agency for the San Francisco Bay Area pursuant to California Government Code Section 66500 et seq.; and

WHEREAS, MTC is the federally designated Metropolitan Planning Organization (MPO), pursuant to Section 134(d) of Title 23 of the United States Code (USC) for the nine-county San Francisco Bay Area region (the region); and

WHEREAS, Title 23 Code of Federal Regulations Part 450 (23 CFR §450) requires the region to carry out a continuing, cooperative and comprehensive transportation planning process as a condition to the receipt of federal assistance to develop and update at least every four years, a Transportation Improvement Program (TIP) consisting of a comprehensive listing of transportation projects that receive federal funds or that are subject to a federally required action, or that are regionally significant; and

WHEREAS, the TIP must be consistent with the Regional Transportation Plan (RTP) adopted pursuant to Government Code Section 66508, the State Implementation Plan (SIP) as required by the federal Clean Air Act (42 U.S.C. Section 7401 et seq.); and the San Francisco Bay Area Transportation Air Quality Conformity Protocol (MTC Resolution 3757), which establish the Air Quality Conformity Procedures for MTC's TIP and RTP; and

WHEREAS, federal regulations (23 CFR §450.324(i)) require that the TIP be financially constrained, by year, to reasonable estimates of available federal and state transportation funds; and

WHEREAS, federal regulations (23 CFR §450.316) require that the MPO develop and use a documented public participation plan that defines a process for providing citizens, affected public agencies and interested parties with reasonable opportunities to be involved in the metropolitan transportation planning process; and

WHEREAS, federal regulations (23 CFR §450.330(a)) allow MTC to move projects between years in the first four years of the TIP without a TIP amendment, if Expedited Project Selection Procedures (EPSP) are adopted to ensure such shifts are consistent with the required year by year financial constraints; and

WHEREAS, MTC, the State, and public transportation operators within the region have developed and implemented EPSP for the federal TIP as required by Federal Regulations (23 CFR 450.330(a)) and Section 134 of Title 23 United States Code (USC §134), as outlined in Attachment A to this Resolution, and MTC Resolution 3606, Revised; and

WHEREAS, MTC has found in MTC Resolution No. 4274 that the 2017 TIP, as set forth in this resolution, conforms to the applicable provisions of the SIP for the San Francisco Bay Area; and

WHEREAS, the San Francisco Bay Area air basin was designated by U.S. Environmental Protection Agency as nonattainment for the fine particulate matter (PM2.5) standard in December 2009, and MTC must demonstrate conformance to this standard through an interim emissions test until a PM2.5 SIP is approved by the federal Environmental Protection Agency (U.S. EPA); now, therefore be it

<u>RESOLVED</u>, that MTC adopts the 2017 TIP, attached hereto as Attachment A and incorporated herein as though set forth at length; and be it further

<u>RESOLVED</u>, that MTC has developed the 2017 TIP in cooperation with the county Congestion Management Agencies, transit operators, the Bay Area Air Quality Management District (BAAQMD), the California Department of Transportation (Caltrans), and other partner agencies and interested stakeholders, and in consultation with the Federal Highway Administration (FHWA), Federal Transit Administration (FTA) and U.S. EPA; and, be it further

<u>RESOLVED</u>, that the 2017 TIP was developed in accordance with the region's Public Participation Plan and consultation process (MTC Resolution No. 4174) as required by Federal Regulations (23 CFR §450.316); and, be it further

RESOLVED, that the projects and programs included in the 2017 TIP, attached hereto as Attachment A to this resolution, and incorporated herein as though set forth at length, are consistent with the RTP; and, be it further

<u>RESOLVED</u>, that the 2017 TIP is financially constrained, by year, to reasonable estimates of available federal, state and local transportation funds; and, be it further

RESOLVED, that MTC approves the EPSP developed by MTC, the State, and public transportation operators within the region for the federal TIP as required by federal regulations (23 CFR 450.330(a)) and Section 134 of Title 23 United States Code (USC §134), as outlined in Attachment A to this Resolution, and MTC Resolution 3606, Revised; and, be it further

<u>RESOLVED</u>, that MTC will support, where appropriate, efforts by project sponsors to obtain letters of no prejudice or full funding agreements from FTA for projects contained in the transit element of the TIP; and, be it further

<u>RESOLVED</u>, that the public hearing and public participation process conducted for the 2017 TIP satisfies the public involvement requirements of the FTA annual Program of Projects; and, be it further

<u>RESOLVED</u>, that the adoption of the TIP shall not constitute MTC's review or approval of those projects included in the TIP pursuant to Government Code Sections 66518 and 66520, or provisions in federal regulations (49 CFR Part 17) regarding Intergovernmental Review of Federal Programs; and, be it further

<u>RESOLVED</u>, that MTC's review of projects contained in the TIP was accomplished in accordance with procedures and guidelines set forth in the San Francisco Bay Area Transportation Air Quality Conformity Protocol (MTC Resolution 3757); and, be it further

RESOLVED, that MTC finds that the 2017 TIP conforms to the applicable provisions of the State Implementation Plan (SIP) and the applicable transportation conformity budgets in the SIP approved for the national 8-hour ozone standard and national carbon monoxide standard, and to the emissions test for the national fine particulate matter standard (MTC Resolution No. 4274); and, be it further

<u>RESOLVED</u>, that the projects and programs included in the 2017 TIP do not interfere with the timely implementation of the traffic control measures (TCMs) contained in the SIP; and, be it further

<u>RESOLVED</u>, that MTC finds all regionally significant capacity-increasing projects included in the 2017 TIP are consistent with Plan Bay Area (the 2040 Regional Transportation

Plan including the Sustainable Communities Strategy for the San Francisco Bay Area); and, be it further

RESOLVED, that revisions to the 2017 TIP as set forth in Attachment B to this resolution and incorporated herein as though set forth at length, shall be made in accordance with rules and procedures established in the public participation plan and in MTC Resolution No. 4275, and that MTC's review of projects revised in the TIP shall be accomplished in accordance with procedures and guidelines set forth in the San Francisco Bay Area Transportation Air Quality Conformity Protocol (MTC Resolution 3757) and as otherwise adopted by MTC; and, be it further

RESOLVED, that staff have the authority to make technical corrections, and the Executive Director and Deputy Executive Directors have signature authority to approve administrative modifications for the TIP and Federal Statewide Transportation Improvement Program (FSTIP) under delegated authority by Caltrans, and to forward all required TIP amendments once approved by MTC to the appropriate state and federal agencies for review and approval; and, be it further

<u>RESOLVED</u>, that a copy of this resolution shall be forwarded to FHWA, the FTA, U.S.
EPA, Caltrans, the Association of Bay Area Governments (ABAG), and to such other agencies and local officials as may be appropriate.

METROPOLITAN TRANSPORTATION COMMISSION

Dave Cortese, Chair

This resolution was entered into by the Metropolitan Transportation Commission at a regular meeting of the Commission held in San Francisco, California on September 28, 2016.

Date: September 28, 2016

W.I.: 1512 Referred by: PAC

Revised: 12/21/16-C 02/22/17-C 03/22/17-C

04/26/17-C 06/28/17-C 07/26/17-C 09/27/17-C 11/15/17-C 01/24/18-C 02/28/18-C 03/28/18-C 04/25/18-C

Attachment B

Resolution No. 4275, Revised

Page 1 of 14

#### Revisions to the 2017 TIP

Revisions to the 2017 Transportation Improvement Program (TIP) are included as they are approved.

**Revision 2017-01** is an administrative modification that revises 61 projects with a net funding decrease of approximately \$3.8 million. The revision was approved into the Federal-Statewide TIP by the deputy executive director on December 21, 2016. Among other changes, this revision:

- Updates the funding plans of 32 Surface Transportation Program/Congestion Mitigation and Air Quality Improvement Program (STP/CMAQ) funded projects to reflect planned obligations and other programming decisions, including the programming of \$110 million in CMAQ funds and \$40 million in Regional Measure 2 funds to BART's Rail Car Procurement Program to reflect the programming in the OBAG 2 funding framework;
- Updates the funding plans of five projects to reflect the repurposing of unused earmark funds;
- Updates the funding plans of eight individually-listed Highway Bridge Program funded projects to reflect the latest information from Caltrans;
- Splits the Incident Management Program project into two projects to separate the current and future phases of the program;
- Updates the funding plan of the Caltrain Electrification project to reflect recent programming decisions and funding agreements;
- Updates the funding plan of SFMTA's Van Ness Bus Rapid Transit project to reflect the latest schedule including reprogramming approximately \$60 million in Federal Transit Administration (FTA) Small Starts funding from prior years to fiscal year 2017; and
- Updates the funding plan and back-up listing of the Mandates Program within the State Highway Operations and Protection Program (SHOPP) to reflect the latest information from Caltrans including the addition of \$7.3 million in SHOPP funds.

The administrative modification is financially constrained by year and MTC relies on the State's programming capacity in the amount of approximately \$60 million in FTA Small Starts funds, \$7.3M in SHOPP funds, \$17,489 in repurposed earmark funds, and \$1.9 million in Transportation Fund for Clean Air funds. MTC's 2017 TIP, as revised with Revision No. 2017-01, remains in conformity with the applicable State Implementation Plan (SIP) for air quality and the revision does not interfere with the timely implementation of the Transportation Control Measures contained in the SIP.

Attachment B Resolution No. 4275, Revised Page 2 of 14

**Revision 2017-02** is an administrative modification that revises six projects with a net funding increase of \$544,852. The revision was approved into the Federal-Statewide TIP by the deputy executive director on January 31, 2017. Among other changes, this revision:

- Updates the funding plans of five federally funded projects to reflect actual and planned obligations and Federal Transit Administration grants; and
- Updates the funding plan and back-up listing of the Highway Safety Improvement Program (HSIP) funded grouped listing to reflect the latest programming information from Caltrans related to projects that had unobligated funding from federal fiscal year 2015-16, including the addition of \$399,340 in HSIP funds and \$145,512 in local funds.

The administrative modification is financially constrained by year and MTC relies on the State's programming capacity in the amount of \$399,340 in HSIP funds. MTC's 2017 TIP, as revised with Revision No. 2017-02, remains in conformity with the applicable State Implementation Plan (SIP) for air quality and the revision does not interfere with the timely implementation of the Transportation Control Measures contained in the SIP.

**Revision 2017-03** is an amendment that revises 69 projects with a net funding increase of approximately \$820 million. The revision was referred by the Programming and Allocations Committee on December 14, 2016, and approved by the MTC Commission on December 21, 2016. Caltrans approval was received on January 19, 2017, and final federal approval was received on February 8, 2017. Among other changes, this revision:

- Amends four exempt and four non-exempt, not regionally significant projects into the TIP to reflect the adoption of the Bay Bridge Forward Program;
- Updates the funding plan of the Golden Gate Bridge Suicide Deterrent project to reflect additional funding commitments, including the addition of \$40 million in Highway Bridge Program (HBP) funds, \$40 million in Surface Transportation Block Grant Program funds and \$40 million in Golden Gate Bridge toll funds;
- Updates the funding plans of six additional individually-listed HBP funded projects, updates the funding plan and back-up listing of the HBP funded grouped listing, and combines one individually-listed HBP funded project with the grouped listing to reflect the latest information from Caltrans, including the addition of approximately \$109 million in HBP funds;
- Deletes two projects and updates the funding plans of two other projects to reflect the repurposing of prior year federal earmark funds;
- Adds one new State Highway Operations and Protection Program (SHOPP) funded grouped listing and updates the funding plans and back-up listings of five existing SHOPP funded grouped listings to reflect the latest information from Caltrans, including the addition of approximately \$369 million in SHOPP funds;
- Adds one new Recreational Trails Program funded grouped listing into the TIP;
- Carries forward two exempt and one non-exempt project into the 2017 TIP from the 2015 TIP as these projects were not originally included in the 2017 TIP as adopted;
- Adds one new exempt project to the TIP and updates the scope and funding for an existing project to reflect the award of Federal Transit Administration (FTA) discretionary funds through the FTA Section 5339 Discretionary Program and Transit Oriented Development Planning Pilot Program;

Attachment B Resolution No. 4275, Revised Page 3 of 14

- Adds one new exempt Surface Transportation Block Grant Program/Congestion
  Mitigation and Air Quality Improvement Program (STP/CMAQ) funded project and
  updates the funding plans of 18 other STP/CMAQ funded projects to reflect obligations,
  past funding decisions in the One Bay Area Grant (OBAG) Cycle 1 Transit Performance
  Initiative program, and the selection of projects in OBAG Cycle 2; and
- Adds one new exempt Transit Capital Priority (TCP) funded project, deletes one existing TCP funded project and updates the funding plans of seven other TCP funded projects.

Changes made with this revision do not affect the air quality conformity finding or conflict with the financial constraint requirements.

**Revision 2017-04** is an administrative modification that revises 15 projects with a net funding decrease of \$111,504. The revision was approved into the Federal-Statewide TIP by the deputy executive director on March 6, 2017. Among other changes, this revision:

- Updates the funding plans of five Surface Transportation Program/Congestion Mitigation and Air Quality Improvement Program (STP/CMAQ) funded projects to reflect programming decisions and past and planned obligations;
- Updates the funding plans of three other federally funded projects to reflect planned obligations;
- Updates the funding plan of the Sonoma County Transportation Authority's portion of the US 101 Marin/Sonoma Narrows project to reflect the programming of \$15 million in repurposed federal earmark funds;
- Splits out the I-880 Integrated Corridor Management project from the region-wide Incident Management Program; and
- Updates the funding plan and back-up listing of the Caltrans managed Highway Maintenance Program grouped listing to reflect the latest information from Caltrans.

The administrative modification is financially constrained by year and MTC relies on the State's programming capacity in the amount of \$2 million in High Priority Project Earmark funds, \$15 million in repurposed earmark funds, \$665,042 in Federal Highway Administration Ferry Boat Program funds, and \$3 million in Trade Corridors Improvement Fund funds. MTC's 2017 TIP, as revised with Revision No. 2017-04, remains in conformity with the applicable State Implementation Plan (SIP) for air quality and the revision does not interfere with the timely implementation of the Transportation Control Measures contained in the SIP.

**Revision 2017-05** is an administrative modification that revises 12 projects with a net funding increase of \$22.7 million. The revision was approved into the Federal-Statewide TIP by the deputy executive director on April 5, 2017. Among other changes, this revision:

- Updates the funding plans of seven projects to reflect the programming of funds for FY2016-17 in the Transit Capital Priorities program;
- Updates the funding plans of two Surface Transportation Block Grant Program/Congestion Mitigation and Air Quality Improvement Program (STP/CMAQ) funded projects to reflect planned obligations;
- Updates the funding plan of the Metropolitan Transportation Commission's Clipper Fare Collection System project to reflect the programming of \$7.4 million in bridge toll funds; and

Attachment B Resolution No. 4275, Revised Page 4 of 14

• Updates the funding plan and back-up listing of the Caltrans managed State Highway Operation and Protection Program (SHOPP) Emergency Response grouped listing to reflect the latest information from Caltrans, including the addition of \$5.3 million to the SHOPP.

The administrative modification is financially constrained by year and MTC relies on the State's programming capacity in the amount of \$5.3 million in SHOPP funds. MTC's 2017 TIP, as revised with Revision No. 2017-05, remains in conformity with the applicable State Implementation Plan (SIP) for air quality and the revision does not interfere with the timely implementation of the Transportation Control Measures contained in the SIP.

**Revision 2017-06** is an amendment that revises 11 projects with a net funding increase of approximately \$68 million. The revision was approved by the MTC Commission on February 22, 2017. Caltrans approval was received on February 24, 2017, and final federal approval was received on March 14, 2017. Among other changes, this revision:

- Updates the scope and funding plan of the Central Contra Costa Transit Authority's Replace 18 30-foot Buses project to reflect the award of approximately \$2.7 million in FTA Low or No Emission Vehicle Deployment Program funds;
- Amends the City of Palo Alto's exempt Bay Area Fair Value Commuting Program into the TIP to reflect the award of approximately \$1 million in FTA Mobility on Demand Sandbox Program funds;
- Amends two additional exempt projects into the TIP; and
- Updates the funding plan of one individually listed Highway Safety Improvement Program (HSIP) funded project and updates the funding plan and back-up listing of the HSIP grouped listing to reflect the latest information from Caltrans, including the addition of approximately \$25.5 million in HSIP funds.

Changes made with this revision do not affect the air quality conformity finding or conflict with the financial constraint requirements.

**Revision 2017-07** is an administrative modification that revises 15 projects with a net funding decrease of \$8.3 million. The revision was approved into the Federal-Statewide TIP by the deputy executive director on April 28, 2017. Among other changes, this revision:

- Updates the funding plans of three projects to reflect the programming of funds for the Federal Highway Administration's 2016 Earmark Repurposing transfer requests;
- Updates the funding plan and back-up listing of the Caltrans managed Local Highway Bridge Program (HBP) grouped listing to reflect the latest information from Caltrans, including the addition of \$476,000 for two HBP projects in Santa Clara County;
- Updates the funding plan and back-up listing of the Caltrans managed State Highway Operation and Protection Program (SHOPP) Pavement Resurfacing/Rehabilitation grouped listing, including the removal of \$7.5 million from the SHOPP;
- Updates the funding plans of five Surface Transportation Block Grant Program/ Congestion Mitigation and Air Quality Improvement Program (STP/CMAQ) funded projects to reflect the latest programming decisions and obligations; and
- Reprograms \$20 million in Federal Transit Administration (FTA) Small Starts program funds for the Sonoma Marin Area Rail Transit Corridor project from prior years to fiscal year 2016/17 to reflect a planned FTA grant.

Attachment B Resolution No. 4275, Revised Page 5 of 14

The administrative modification is financially constrained by year and MTC relies on the State's programming capacity in the amount of \$20 million in FTA Small Starts funds, \$476,000 in HBP funds, and \$7.5 million in State STP funds. MTC's 2017 TIP, as revised with Revision No. 2017-07, remains in conformity with the applicable State Implementation Plan (SIP) for air quality and the revision does not interfere with the timely implementation of the Transportation Control Measures contained in the SIP.

**Revision 2017-08** is an amendment that revises 73 projects with a net funding increase of approximately \$840 million. The revision was referred by the Programming and Allocations Committee on March 8, 2017, and approved by the MTC Commission on March 22, 2017. Caltrans approval was received on March 29, 2017, and final federal approval was received on April 14, 2017. Among other changes, this revision:

- Amends 37 new exempt projects into the TIP and updates the funding plans of 35 existing projects to reflect the programming of funds for FY2016-17 in the Transit Capital Priorities program; and
- Archives one project as it has been completed.

Changes made with this revision do not affect the air quality conformity finding or conflict with the financial constraint requirements.

**Revision 2017-09** is an administrative modification that revises 24 projects with a net funding increase of \$17.8 million. The revision was approved into the Federal-Statewide TIP by the deputy executive director on June 9, 2017. Among other changes, this revision:

- Updates the funding plan of the Caltrain Electrification project to reflect the award of \$100 million in Federal Transit Administration (FTA) Capital Investment funds;
- Updates the funding plans of seven Surface Transportation Block Grant Program/ Congestion Mitigation and Air Quality Improvement Program (STP/CMAQ) funded projects to reflect the latest programming decisions and obligations;
- Updates the funding plan of the Santa Clara Valley Transportation Authority's Standard and Small Bus Replacement Project to reflect the award of \$2.5M in FTA Low or No Emissions Vehicle Deployment Program (LoNo) funds; and
- Updates the funding plan and back-up listing of MTC's Lifeline Transportation Program 5307 Job Access and Reverse Commute Set Aside Program –Cycle 4 grouped listing to reflect the latest programming decisions.

The administrative modification is financially constrained by year and MTC relies on the State's programming capacity in the amount of \$100 million in FTA Capital Investment funds, \$2.5 million in FTA LoNo funds, \$1.4 million in High Priority Project funds, and \$3.3 million in Low Carbon Transit Operations Program funds. MTC's 2017 TIP, as revised with Revision No. 2017-09, remains in conformity with the applicable State Implementation Plan (SIP) for air quality and the revision does not interfere with the timely implementation of the Transportation Control Measures contained in the SIP.

**Revision 2017-10** is an amendment that revises 14 projects with a net funding increase of approximately \$101 million. The revision was referred by the Programming and Allocations Committee on April 12, 2017, and approved by the MTC Commission on April 26, 2017.

Attachment B Resolution No. 4275, Revised Page 6 of 14

Caltrans approval was received on May 11, 2017, and final federal approval was received on June 8, 2017. Among other changes, this revision:

- Amends three new exempt Transit Performance Initiative Program funded projects into the TIP;
- Updates the funding plans of two projects to reflect the programming of funds from fiscal year 2016-17 of the Transit Capital Priorities program;
- Updates the funding plans and back-up listings of two grouped listings and adds one new grouped listing to reflect the latest information from Caltrans including the addition of \$55.8 million in State Highway Operation and Protection Program funds and \$3.8 million in Section 130 Railroad/Highway Crossing funds;
- Amends AC Transit's Five Battery-Electric Bus Purchase project into the TIP to reflect the recent award of \$1.5 million in Federal Transit Administration (FTA) Low or No Emission Vehicle Deployment Program funds;
- Amends Bay Area Rapid Transit's Integrated Carpool to Transit Access Program into the TIP to reflect the award of \$358,000 in FTA Mobility on Demand Sandbox Program funds; and
- Amends one new exempt and one previously archived project into the TIP. Changes made with this revision do not affect the air quality conformity finding or conflict with the financial constraint requirements.

**Revision 2017-11** is an administrative modification that revises 4 projects with a net funding decrease of \$1.4 million. The revision was approved into the Federal-Statewide TIP by the deputy executive director on July 6, 2017. Among other changes, this revision:

- Updates the funding plans of two Surface Transportation Block Grant Program/ Congestion Mitigation and Air Quality Improvement Program (STP/CMAQ) funded projects to reflect the latest programming decisions; and
- Updates the funding plan and back-up listing of the Caltran's Section 130 –
   Railroad/Highway Crossing Projects grouped listing to reflect the latest programming decisions.

The administrative modification is financially constrained by year and MTC relies on the State's programming capacity in the amount of \$1.4 million in Section 130 – Railroad/Highway Crossing funds. MTC's 2017 TIP, as revised with Revision No. 2017-11, remains in conformity with the applicable State Implementation Plan (SIP) for air quality and the revision does not interfere with the timely implementation of the Transportation Control Measures contained in the SIP.

**Revision 2017-12** is an administrative modification that revises 20 projects with a net funding decrease of \$6.8 million. The revision was approved into the Federal-Statewide TIP by the deputy executive director on August 2, 2017. Among other changes, this revision:

- Updates the funding plans of two Surface Transportation Program (STP) funded projects to reflect the latest programming decisions;
- Updates the funding plan and back-up listing of the Section 130 Railroad/Highway Crossing Projects grouped listing to reflect the latest information from Caltrans;
- Updates the funding plan of 14 Federal Transit Administration formula funded projects to reflect changes in the fiscal year 2016/17 Transit Capital Priorities Program; and

• Updates the funding plan of one Highway Bridge Program funded project to reflect planned reimbursements for advanced construction.

The administrative modification is financially constrained by year and MTC relies on the State's programming capacity in the amount of \$1.4 million in Section 130 funds. MTC's 2017 TIP, as revised with Revision No. 2017-12, remains in conformity with the applicable State Implementation Plan (SIP) for air quality and the revision does not interfere with the timely implementation of the Transportation Control Measures contained in the SIP.

**Revision 2017-13** is an amendment that revises 48 projects with a net funding increase of approximately \$221 million. The revision was referred by the Programming and Allocations Committee on June 14, 2017, and approved by the MTC Commission on June 28, 2017. Caltrans approval was received on July 17, 2017, and final federal approval was received on August 3, 2017. Among other changes, this revision:

- Amends 13 new exempt projects and one new non-exempt, not regionally significant project into the TIP and updates the funding plans of two existing projects to reflect the programming of Cycle 3 of the Active Transportation Program;
- Amends four new Surface Transportation Block Grant Program/Congestion Mitigation and Air Quality Improvement Program (STP/CMAQ) funded exempt projects into the TIP, updates the funding plans of three other STP/CMAQ funded projects and deletes one STP/CMAQ funded project to reflect changes in the One Bay Area Grant programs;
- Amends three new grouped listings into the TIP to reflect the programming of Federal Transit Administration Section 5310, 5311 and 5311(f) funds. The FTA Section 5310 listing is contingent upon the California Transportation Commission approval on June 28 & 29, 2017;
- Updates the funding plan and back-up listing of the Highway Bridge Program grouped listing to reflect the latest information from Caltrans;
- Splits two projects out of the Highway Safety Improvement Program grouped listings and updates their project scopes to include road diet elements;
- Updates the scope of the City/County Association of Governments of San Mateo County's US-101 High Occupancy Vehicle/High Occupancy Toll Lane project to change the northern project limit to match the most recent cooperative agreement;
- Splits the Bay Area Rapid Transit District's Go Uptown project out of their Station Modernization Program;
- Amends one new San Francisco Municipal Transportation Agency project into the TIP to reflect the award of \$11 million in Advanced Transportation and Congestion Management Technologies Deployment Program funds;
- Amends one new exempt project into the TIP and updates the funding plan on one existing project to reflect changes in the Transit Capital Priorities program;
- Amends two additional exempt projects in the TIP; and
- Archives six projects as they have been completed.

Changes made with this revision do not affect the air quality conformity finding or conflict with the financial constraint requirements.

**Revision 2017-14** is an amendment that serves to conform the 2017 TIP to Plan Bay Area 2040 and revises 61 projects with a net funding increase of approximately \$3.8 billion. The revision

Attachment B Resolution No. 4275, Revised Page 8 of 14

was referred by the Planning Committee on July 14, 2017, and approved by the MTC Commission on July 26, 2017. Caltrans approval was received on August 2, 2017, and final federal approval was received on August 23, 2017. Among other changes, this revision:

- Revises 41 existing projects in the 2017 TIP;
- Adds 14 new projects to the 2017 TIP;
- Archives three projects as they have been completed and are not included in Plan Bay Area 2040 as ongoing projects; and
- Deletes three projects as they will not move forward.

Changes made with this revision do not conflict with the financial constraint requirements. The Transportation-Air Quality Conformity Analysis: Plan Bay Area 2040 and Amended 2017 TIP demonstrates that the TIP and Plan are consistent with ("conform to") the federal air quality plan known as the State Implementation Plan (SIP), as required by federal conformity regulations.

**Revision 2017-15** is an administrative modification that revises 15 projects with a net funding increase of \$12.2 million. The revision was approved into the Federal-Statewide TIP by the deputy executive director on September 20, 2017. Among other changes, this revision:

- Updates the funding plans of six Surface Transportation Block Grant Program/ Congestion Mitigation and Air Quality Improvement Program (STP/CMAQ) funded projects to reflect the latest programming decisions;
- Updates the funding plan and back-up listing of one grouped listing to reflect the latest information from Caltrans regarding the State Highway Operations and Protection Program (SHOPP), including the addition of \$4.8 million in SHOPP funds;
- Updates the funding plan of one Federal Transit Administration (FTA) formula funded project to reflect changes in the fiscal year 2016-17 Transit Capital Priorities Program; and
- Splits the El Cerrito del Norte BART Station Modernization project out of BART's system-wide Station Modernization program along with \$21.5 million in Proposition 1B funds.

The administrative modification is financially constrained by year and MTC relies on the State's programming capacity in the amount of \$4.8 million in SHOPP funds and \$21.5M in Proposition 1B funds. MTC's 2017 TIP, as revised with Revision No. 2017-15, remains in conformity with the applicable State Implementation Plan (SIP) for air quality and the revision does not interfere with the timely implementation of the Transportation Control Measures contained in the SIP.

**Revision 2017-16** is an amendment that revises 13 projects with a net funding increase of approximately \$20 million. The revision was referred by the Programming and Allocations Committee on July 12, 2017, and approved by the MTC Commission on July 26, 2017. Caltrans approval was received on August 7, 2017, and final federal approval was received on September 5, 2017. Among other changes, this revision:

- Adds one new exempt project, deletes one existing project and updates the funding plans of seven projects to reflect changes in the FY2016-17 Transit Capital Priorities Program;
- Updates the funding plan of the Fairfield-Suisun Intercity/Local Bus Replacement project to reflect the programming of funds available through the Transit Performance Initiative Incentive and Investment Programs; and
- Archives two projects as they have been completed.

Attachment B Resolution No. 4275, Revised Page 9 of 14

Changes made with this revision do not affect the air quality conformity finding or conflict with the financial constraint requirements.

**Revision 2017-17** is an administrative modification that revises 20 projects with a net funding decrease of \$336,931. The revision was approved into the Federal-Statewide TIP by the deputy executive director on October 12, 2017. Among other changes, this revision:

- Updates the funding plans of 16 Surface Transportation Block Grant Program/ Congestion Mitigation and Air Quality Improvement Program (STP/CMAQ) funded projects to reflect the latest programming decisions;
- Updates the funding plan and back-up listing of one grouped listing to reflect the latest programming decisions regarding the FTA Section 5310 Elderly and Persons with Disabilities Transit Program, including the addition of \$4.2 million in FTA Section 5310 funds:
- Updates the funding plan of one Federal Transit Administration (FTA) formula funded project to reflect changes in the fiscal year 2016-17 Transit Capital Priorities Program; and
- Updates the funding plan of one State Transportation Improvement Program (STIP) funded project to reflect the latest programming decisions.

The administrative modification is financially constrained by year and MTC relies on the State's programming capacity in the amount of \$4.2 million in Section 5310 funds. MTC's 2017 TIP, as revised with Revision No. 2017-17, remains in conformity with the applicable State Implementation Plan (SIP) for air quality and the revision does not interfere with the timely implementation of the Transportation Control Measures contained in the SIP.

**Revision 2017-18** is an administrative modification that revises five projects with a net funding decrease of \$466,894. The revision was approved into the Federal-Statewide TIP by the deputy executive director on November 6, 2017. Among other changes, this revision:

- Updates the funding plans of four federal earmark funded projects to reflect the repurposing of earmarked funds; and
- Updates the funding plan and back-up listing of the Highway Safety Improvement Program (HSIP) grouped listing to reflect the latest information from Caltrans, including the addition of \$208,500 in HSIP funds.

The administrative modification is financially constrained by year and MTC relies on the State's programming capacity in the amount of \$208,500 in HSIP funds and \$69,840 in repurposed federal earmarked funds. MTC's 2017 TIP, as revised with Revision No. 2017-18, remains in conformity with the applicable State Implementation Plan (SIP) for air quality and the revision does not interfere with the timely implementation of the Transportation Control Measures contained in the SIP.

**Revision 2017-19** is an amendment that revises 31 projects with a net funding increase of approximately \$4.4 billion. The revision was referred by the Programming and Allocations Committee on September 13, 2017, and approved by the MTC Commission on September 27, 2017. Caltrans approval was received on October 9, 2017, and final federal approval was received on October 25, 2017. Among other changes, this revision:

- Amends four new exempt, three new non-exempt, and three new non-exempt-not regionally significant Surface Transportation Block Grant Program/Congestion Mitigation and Air Quality Improvement Program (STP/CMAQ) funded projects into the TIP and updates the funding plans of five existing STP/CMAQ funded projects to reflect changes in the One Bay Area Grant 1 (OBAG1) County Program, the OBAG2 Program, and the Transit Performance Initiative Program;
- Amends Bay Area Rapid Transit's (BART) Transbay Core Capacity Improvements project into the TIP with \$931 million in local funds and \$2.6 billion in uncommitted funds;
- Updates the funding plan of Caltrain's Positive Train Control (PTC) System project to reflect the award of approximately \$22 million in Federal Railroad Administration PTC Implementation grant funds;
- Updates the funding plans of five State Highway Operations and Protection Program (SHOPP) funded grouped listings, the Section 130 Railroad/Highway Crossing Projects funded grouped listing, and the Highway Maintenance Program funded grouped listing to reflect the latest information from Caltrans, including the addition of \$412 million in SHOPP, \$3.8 million in Section 130 funds and \$15 million in Highway Maintenance funds; and
- Amends one new locally-funded exempt project and one new locally-funded non-exempt project into the TIP.

Changes made with this revision do not affect the air quality conformity finding or conflict with the financial constraint requirements.

**Revision 2017-20** is an administrative modification that revises 18 projects with a net funding increase of \$4 million. The revision was approved into the Federal-Statewide TIP by the deputy executive director on November 21, 2017. Among other changes, this revision:

- Updates the funding plans of 11 Surface Transportation Block Grant Program/ Congestion Mitigation and Air Quality Improvement Program (STP/CMAQ) funded projects to reflect the latest programming decisions;
- Updates the funding plan of one federal earmark funded project to reflect the latest programming decisions;
- Updates the funding plans of four individually-listed Federal Highway Bridge Program (HBP) funded projects to reflect the latest information from Caltrans; and
- Updates the funding plan and back-up listing of the HBP funded grouped listing to reflect changes to Contra Costa County's Marsh Creek Rd bridge replacement project, including the addition of \$2.2 million in HBP funds.

The administrative modification is financially constrained by year and MTC relies on the State's programming capacity in the amount of \$2.1 million in HBP funds to reflect the net change in HBP funding over the four years of the TIP. MTC's 2017 TIP, as revised with Revision No. 2017-20, remains in conformity with the applicable State Implementation Plan (SIP) for air quality and the revision does not interfere with the timely implementation of the Transportation Control Measures contained in the SIP.

Attachment B Resolution No. 4275, Revised Page 11 of 14

**Revision 2017-21** is an administrative modification that revises 14 projects with a net funding increase of \$30 million. The revision was approved into the Federal-Statewide TIP by the deputy executive director on December 21, 2017. Among other changes, this revision:

- Updates the funding plans of seven Surface Transportation Block Grant Program/ Congestion Mitigation and Air Quality Improvement Program (STP/CMAQ) funded projects to reflect the latest programming decisions;
- Updates the funding plan of one federal earmark funded project to reflect the latest programming decisions;
- Updates the funding plans of three Active Transportation Program (ATP) funded projects to reflect the latest programming decisions;
- Updates the funding plan and back-up listing of the State Highway Operations and Protection Program (SHOPP) Safety Improvements funded grouped listing to reflect the addition of \$7.5 million in SHOPP funds;
- Updates the funding plan and back-up listing of the SHOPP Bridge Rehabilitation funded grouped listing to reflect the addition of \$9 million in SHOPP funds; and
- Updates funding plan and back-up listing of the Federal Highway Bridge Program (HBP) funded grouped listing to reflect the use of advanced construction for Contra Costa County's Marsh Creek Rd bridge replacement project.

The administrative modification is financially constrained by year and MTC relies on the State's programming capacity in the amount of \$16.5 million in SHOPP funds to reflect the net change in SHOPP funding over the four years of the TIP. MTC's 2017 TIP, as revised with Revision No. 2017-21, remains in conformity with the applicable State Implementation Plan (SIP) for air quality and the revision does not interfere with the timely implementation of the Transportation Control Measures contained in the SIP.

**Revision 2017-22** is an amendment that revises 19 projects with a net funding increase of approximately \$66.6 million. The revision was referred by the Programming and Allocations Committee on November 8, 2017, and approved by the MTC Commission on November 15, 2017. Caltrans approval was received on January 9, 2018, and final federal approval was received on February 8, 2018. Among other changes, this revision:

- Adds five exempt and one non-exempt, not regionally significant Surface Transportation Block Grant Program/Congestion Mitigation and Air Quality Improvement Program (STP/CMAQ) funded projects to the TIP and updates one existing STP/CMAQ funded project to reflect the latest programming decisions;
- Splits out two State Highway Operations and Protection Program (SHOPP) funded projects from the SHOPP Mobility grouped listing to the new Alameda County-Traffic Operations Systems/Mobility Program grouped listing, transfers two project segments and \$20 million in CMAQ funds from the Freeway Performance Initiative (FPI) program to the new grouped listing, and adds one new project to the new grouped listing along with \$40.4 million in SHOPP funds;
- Adds one new SHOPP funded grouped listing for the Marin County-Traffic Operations Systems/Mobility Program with \$13 million in SHOPP funds; and
- Archives eight projects as they have been completed.

Changes made with this revision do not affect the air quality conformity finding or conflict with the financial constraint requirements.

**Revision 2017-23** is an administrative modification that revises 45 projects with a net funding increase of \$74 million. The revision was approved into the Federal-Statewide TIP by the deputy executive director on February 14, 2018. Among other changes, this revision:

- Updates the funding plan of 23 Federal Transit Administration (FTA) formula funded projects to reflect changes to the Transit Capital Priorities Program;
- Updates the funding plans of 19 Surface Transportation Block Grant Program/ Congestion Mitigation and Air Quality Improvement Program (STP/CMAQ) funded projects to reflect the latest programming decisions; and
- Updates the funding plans of three Active Transportation Program (ATP) funded projects to reflect the latest programming decisions.

The administrative modification is financially constrained by year and MTC relies on the State's programming capacity in the amount of \$5.7 million in ATP funds to reflect the net change in ATP funding over the four years of the TIP. MTC's 2017 TIP, as revised with Revision No. 2017-23, remains in conformity with the applicable State Implementation Plan (SIP) for air quality and the revision does not interfere with the timely implementation of the Transportation Control Measures contained in the SIP.

**Revision 2017-24** is an administrative modification that revises 10 projects with a net funding increase of \$13 million. The revision was approved into the Federal-Statewide TIP by the deputy executive director on March 9, 2018. Among other changes, this revision:

- Updates the funding plans of four Surface Transportation Block Grant Program/ Congestion Mitigation and Air Quality Improvement Program (STP/CMAQ) funded projects to reflect the latest programming decisions;
- Updates the funding plan and back-up listing of two grouped listings to reflect the latest information from Caltrans regarding the State Highway Operations and Protection Program (SHOPP), including the addition of \$11.5 million in SHOPP funds; and
- Updates the funding plans of two Regional Measure 2 (RM2) funded projects to reflect the latest programming decisions.

The administrative modification is financially constrained by year and MTC relies on the State's programming capacity in the amount of \$11.5 million in SHOPP funds to reflect the net change in SHOPP funding over the four years of the TIP. MTC's 2017 TIP, as revised with Revision No. 2017-24, remains in conformity with the applicable State Implementation Plan (SIP) for air quality and the revision does not interfere with the timely implementation of the Transportation Control Measures contained in the SIP.

**Revision 2017-25** is an amendment that revises 134 projects with a net funding increase of approximately \$581 million. The revision was referred by the Programming and Allocations Committee on January 10, 2018, and approved by the MTC Commission on January 24, 2018. Caltrans approval was received on February 1, 2018, and final federal approval was received on February 26, 2018. Among other changes, this revision:

- Amends six new Active Transportation Program (ATP) funded projects into the TIP and revises the funding plans of six existing ATP funded projects;
- Updates the funding plans and back-up listings of three grouped listings to reflect the latest information from Caltrans;

Attachment B Resolution No. 4275, Revised Page 13 of 14

- Amends 103 new projects into the TIP and updates the funding plans of seven existing projects to reflect the adoption of the One Bay Area Grant 2 (OBAG2) County Program;
- Amends four new projects into the TIP to reflect recent changes to the OBAG2 Regional Arterial Operations Management and Climate Initiatives Programs;
- Amends three new projects into the TIP to reflect previously approved changes to the One Bay Area Grant 1 (OBAG1) Transit Performance Initiative and Climate Change Initiative Programs; and
- Updates the funding plan of one project to reflect recent changes to the Transit Capital Priorities program.

Changes made with this revision do not affect the air quality conformity finding or conflict with the financial constraint requirements.

**Revision 2017-26** is a pending administrative modification.

**Revision 2017-27** is an amendment that revises 93 projects with a net funding increase of approximately \$3.5 billion. The revision was referred by the Programming and Allocations Committee on February 14, 2018, and approved by the MTC Commission on February 28, 2018. Caltrans approval is expected in late March, 2018, and final federal approval is expected in mid-April, 2018. Among other changes, this revision:

- Amends 38 new exempt projects into the TIP and updates 50 existing projects to reflect the programming of funds for FY2017-18, FY2018-19 and FY2019-20 in the Transit Capital Priorities program including the programming of \$473 million in FTA Section 5307, \$612 million in FTA Section 5337 and \$35 million in FTA Section 5339 funds;
- Updates the funding plan of the Napa Valley Transportation Authority's Replacement Rolling Stock project to reflect the award of approximately \$1 million in FTA Low or No Emissions Bus Program discretionary funds; and
- Updates the City of Vallejo's Sonoma Blvd. Improvements project to reflect the latest information from Caltrans regarding the Highway Safety Improvement Program.

Changes made with this revision do not affect the air quality conformity finding or conflict with the financial constraint requirements.

Revision 2017-28 is an amendment that revises the U.S. Highway 101 Managed Lanes Project in San Mateo County to maintain consistency with the Amended Plan Bay Area 2040, including a net increase in funding of approximately \$363 million. The revision was referred by the Planning Committee on March 9, 2018, and approved by the MTC Commission on March 28, 2018. Caltrans approval is expected in mid-April, 2018, and final federal approval is expected in late April, 2018. Changes made with this revision do not conflict with the financial constraint requirements. The revision of this project to the 2017 TIP requires a new Transportation-Air Quality Conformity Analysis on the Amended Plan Bay Area 2040 and the Amended 2017 TIP.

**Revision 2017-29** is a pending administrative modification.

**Revision 2017-30** is an amendment that revises 51 projects with a net funding increase of approximately \$74 million. The revision was referred by the Programming and Allocations Committee on March 7, 2018, and approved by the MTC Commission on March 28, 2018.

Caltrans approval is expected in mid-April, 2018, and final federal approval is expected in mid-May, 2018. Among other changes, this revision:

- Amends 34 new projects into the TIP and updates the funding plans of three existing projects to reflect the adoption of the One Bay Area Grant Program 2 (OBAG2) County program;
- Amends two other new projects into the TIP;
- Archives two projects as they have been completed;
- Splits the Port of Oakland's 7<sup>th</sup> St. Grade Separation and Port Arterial Improvements project into three separate projects; and
- Add \$25.8 million to the cost of the Contra Costa Transportation Authority's I-680/SR-4 Interchange Reconstruction—Phase 3 project to reflect the full project cost.

Changes made with this revision do not affect the air quality conformity finding or conflict with the financial constraint requirements.

**Revision 2017-31** is a pending administrative modification.

**Revision 2017-32** is an amendment that revises 46 projects with a net funding increase of approximately \$952 million. The revision was referred by the Programming and Allocations Committee on April 11, 2018, and approved by the MTC Commission on April 25, 2018. Caltrans approval is expected in mid-May, 2018, and final federal approval is expected in mid-June, 2018. Among other changes, this revision:

- Amends 11 new exempt projects into the TIP and updates the funding plan of one project to reflect programming decisions in the One Bay Area Grant Program 2 (OBAG2) County, Priority Conservation Area and Community-Based Transportation Plans programs;
- Amends four new exempt projects into the TIP and updates nine existing projects to reflect the recent adoption of the 2018 State Transportation Improvement Program;
- Updates the funding plans of three projects to reflect changes in MTC's Regional Exchange program;
- Combines three existing managed lane projects on the I-680 corridor in Contra Costa
  County into the I-680 North Bound Express Lane Conversion/High Occupancy Vehicle
  Extension and Operational Improvements project and splits out the Freeway Performance
  Initiative Program for the I-680 Corridor project into its component pieces to facilitate
  the delivery of the projects and phases of the Contra Costa Transportation Authority's
  Innovate 680 Program; and
- Updates the funding plans and back-up listings of six State Highway Operations and Protection Program (SHOPP) funded grouped listings to reflect the recent adoption of the 2018 SHOPP, including the addition of approximately \$724 million in SHOPP funds.

Changes made with this revision do not affect the air quality conformity finding or conflict with the financial constraint requirements.



# Metropolitan Transportation Commission

## Legislation Details (With Text)

File #: 18-0124 Version: 1 Name:

Type: Resolution Status: Consent

File created: 2/1/2018 In control: Programming and Allocations Committee

On agenda: 4/11/2018 Final action:

Title: MTC Resolution No. 4202, Revised. OBAG 2 Revisions and updates on OBAG 1 and OBAG 2 PCA

Program of Projects.

Sponsors:

Indexes:

**Code sections:** 

Attachments: 6d PAC 2f Reso-4202 PCA Programming and OBAG1&2 Review.pdf

2f Reso-4202 PCA Programming and OBAG1&2 Review.pdf

DateVer.Action ByActionResult4/11/20181Programming and Allocations

Committee

Subject:

MTC Resolution No. 4202, Revised. OBAG 2 Revisions and updates on OBAG 1 and OBAG 2 PCA

Program of Projects.

Presenter:

Mallory Atkinson

**Recommended Action:** 

Commission Approval

## **COMMISSION AGENDA ITEM 6d**

## **Metropolitan Transportation Commission Programming and Allocations Committee**

April 11, 2018 Agenda Item 2f

#### MTC Resolution No. 4202, Revised

#### **Subject:**

Revisions to the One Bay Area Grant (OBAG 2) program, including the programming of \$8.2 million within the Priority Conservation Area (PCA) program for the North Bay PCA Program of Projects; and review of OBAG 1 and upcoming OBAG 2 Regional PCA Programs.

### **Background:**

The OBAG 2 programs adopted by the Commission establish commitments and policies for investing Surface Transportation Block Grant Program (STP) and Congestion Mitigation and Air Quality Improvement (CMAQ) funds for regional and local programs from FY2017-18 through FY2021-22.

Introduced in 2013, the PCA program was created to support the region's focused growth strategy by preserving regionally significant open spaces which have broad consensus for long-term protection but which face nearer-term development pressures. A companion to the PCA program's focused growth efforts are Priority Development Areas (PDAs), existing transit-rich neighborhoods that have been locally identified as appropriate for future compact growth. PCAs and PDAs work together to promote compact development in established communities and easing development pressures on the region's vast and varied open spaces and agricultural lands.

The Commission directed \$16.4 million within the OBAG 2 framework for the second round of the PCA Program.

This month, staff proposes programming \$8.2 million to 11 projects recommended for funding within the North Bay PCA Program.

#### **OBAG 1 PCA Program**

The PCA grant program was first introduced in 2013, with \$10 million in STP/CMAQ funding provided through OBAG 1. The program was divided into two components:

- North Bay Program | Marin, Napa, Solano, Sonoma
   The four North Bay Congestion Management Agencies (CMAs) managed the \$5 million program. Each CMA received an equal portion of the \$5 million program, developed their own program criteria, conducted project solicitations, and selected projects for grants.
- Competitive Program | Alameda, Contra Costa, San Francisco, San Mateo, Santa Clara The remaining \$5 million was administered by the State Coastal Conservancy (SCC) in coordination with MTC and the Association of Bay Area Governments (ABAG) under the program guidelines adopted by the Commission. In addition to MTC's funds, the Conservancy augmented the program with \$2.5 million of its own bond measure funds. The evaluation panel included SCC, MTC, and ABAG staff.

The projects selected through the OBAG 1 PCA Program are detailed in **Attachment A**.

## **OBAG 2 PCA Program**

With the adoption of OBAG 2 in November 2015, the Commission increased its commitment to the PCA Program, programming \$16.4 million to the second cycle of the program. Similar to the first cycle, the OBAG 2 PCA Program is divided into North Bay and Competitive components:

North Bay Program | Marin, Napa, Solano, Sonoma
 The OBAG 2 framework directs the four North Bay CMAs to manage the \$8.2 million
 North Bay program. Similar to OBAG 1, the North Bay CMAs each received an equal
 share of the program (\$2.1 million), and developed their own program criteria, project
 solicitations, and project recommendations.

The projects recommended by the North Bay CMAs for funding are listed below and are also included in Attachment B-1 to the resolution. *Staff recommends Commission* approval of the North Bay PCA Program of Projects.

OBAG 2 North Bay PCA Program, as recommended by North Bay CMAs

County	Sponsor	Project	Amount
Marin	Marin County	Hicks Valley Rd, Wilson Hill Rd, Marshall-Petaluma Rd Rehab. (exchange for <i>Corte Madera Paradise Dr Multi-Use Pathway</i> )	\$312,000
Marin	Marin County	Hicks Valley Rd, Wilson Hill Rd, Marshall-Petaluma Rd Rehab.	\$869,000
Marin	Novato	Nave Dr, Bel Marin Keys Blvd Rehabilitation (exchange for Carmel Open Space Acquisition)	\$104,000
Marin	Novato	Vineyard Rd Improvements (exchange for Hill Recreation Area Improvements)	\$265,000
Marin	National Park Service	Fort Baker's Vista Point Trail	\$500,000
Napa	NVTA	Vine Trail - St. Helena to Calistoga	\$711,000
Napa	Napa	Vine Trail - Soscol Ave Corridor	\$650,000
Napa	Napa County	Silverado Trail Rehabilitation – Phase L	\$689,000
Solano	Solano County	Suisun Valley Farm to Market – Phase 3 Bike Improvements	\$2,050,000
Sonoma	Sonoma County	Crocker Bridge Bike and Pedestrian Passage	\$1,280,000
Sonoma	Sonoma County	Joe Rodota Trail Bridge Replacement	\$770,000
		OBAG 2 North Bay PCA Program Total	\$8,200,000

• Competitive Program | Alameda, Contra Costa, San Francisco, San Mateo, Santa Clara The remaining \$8.2 million is administered by the SCC in cooperation with the MTC integrated staff, under the OBAG 2 PCA program framework adopted by the Commission. The detailed guidelines and timeline for the call for projects are currently being finalized. Commission approval of the Competitive PCA Program of Projects is anticipated for winter 2018/2019.

**Issues:** None.

**Recommendation:** Refer MTC Resolution No. 4202, Revised to the Commission for approval. Because Resolution

No. 4202 is also proposed for revision under Agenda Item 4b, it is included under this Agenda Item with all proposed revisions. Further, MTC Resolution No. 4202 is also on the April Joint Planning Committee agenda for consideration of Priority Development Area (PDA) planning grants. Only the applicable recommendations approved by the Planning Committee and by the Programming and Allocations Committee will be referred to the Commission.

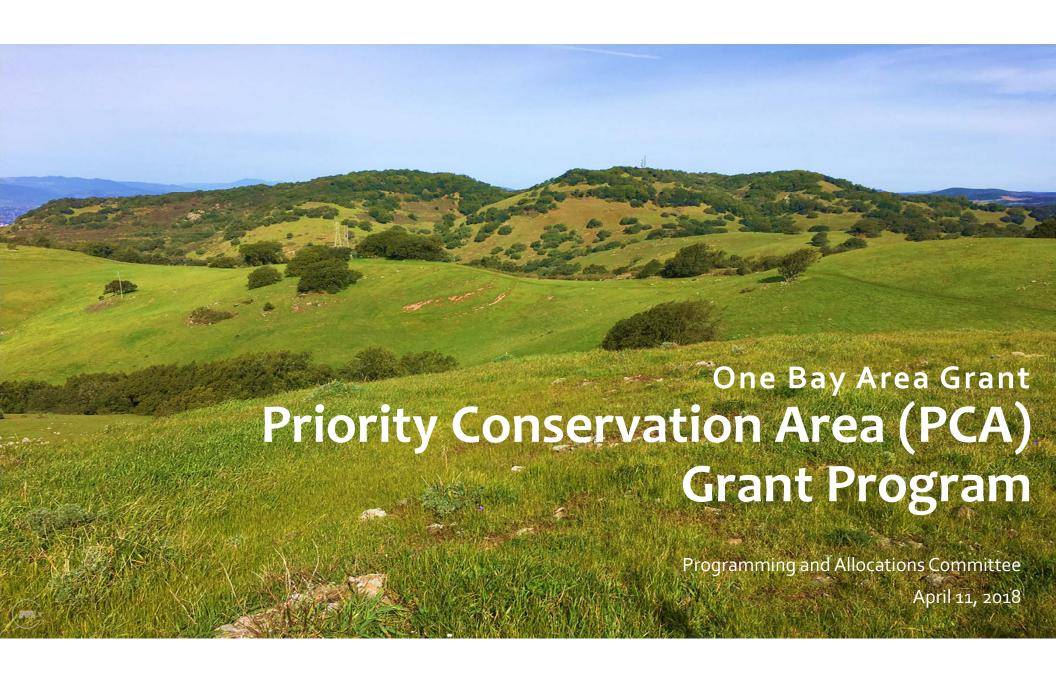
**Attachments:** Attachment A – OBAG 1 PCA Program

Presentation

MTC Resolution No. 4202, Revised, Attachment B-1

County	Sponsor	Project Name	MTC PCA Grant	SCC PCA Grant	OBAG 1 PCA Grant Total
North Bay PCA	Program   Managed	by North Bay Congestion Management Agencies			
Marin	Mill Valley	Bayfront Park Recreational Bay Access	\$140,000	\$0	\$140,000
Marin	Marin County	Mill Valley-Sausalito Pathway Preservation	\$320,000	\$0	\$320,000
Marin	San Anselmo	Sunny Hill Ridge and Red Hill Trails	\$40,000	\$0	\$40,000
Marin	Novato	Thacher Ranch Easement Acq. (Vineyard Rd Improvements exchange)	\$250,000	\$0	\$250,000
Marin	Novato	Pacheco Hill Parkland Acq. (Vineyard Rd Improvements exchange)	\$500,000	\$0	\$500,000
Napa	Napa County	Silverado Trail Yountville-Napa Safety Improvements	\$143,000	\$0	\$143,000
Napa	Napa County	Napa Soscol Headwaters Preserve Acq. (Silverado Trail Phase G Overlay exchange)	\$1,107,000	\$0	\$1,107,000
Solano	Solano County	Suisun Valley Farm-to-Market Bike/Ped Improvements - Phases 1 & 2	\$1,175,000	\$0	\$1,175,000
Solano	STA	Solano PCA Asessment Plan	\$75,000	\$0	\$75,000
Sonoma	Sonoma County	Bodega Hwy Roadway Preservation	\$1,000,000	\$0	\$1,000,000
Sonoma	Sonoma County	Sonoma County Urban Footprint Planning	\$250,000	\$0	\$250,000
		North Bay Subtotal	\$5,000,000	\$0	\$5,000,000
PCA Competiti	ve Program   Peninsu	ıla, Southern and Eastern Counties			
Alameda	Berkeley	Bay Trail Shoreline Access Staging Area	\$500,000	\$500,000	\$1,000,000
Alameda	EBRPD	SF Bay Trail, Gilman St to Buchanan St	\$0	\$750,000	\$750,000
Contra Costa	EBRPD	Dotson Family Marsh Restoration and Public Access	\$1,000,000	\$0	\$1,000,000
Contra Costa	EBRPD	SF Bay Trail, Pinole Shores to Bay Front Access	\$119,711	\$0	\$119,711
Contra Costa	Contra Costa RCD	Pinole Fish Passage	\$0	\$100,000	\$100,000
San Francisco	Port of SF	Crane Cove Park Access Improvements	\$1,000,000	\$0	\$1,000,000
San Francisco	SF Rec. and Parks	900 Innes Park Planning	\$0	\$500,000	\$500,000
San Francisco	SF Rec. and Parks	Twin Peaks Connectivity Conceptual Plan	\$167,589	\$0	\$167,589
San Mateo	Pacifica	Milagra-Battery Trail	\$0	\$100,000	\$100,000
San Mateo	San Mateo Co Parks	Office of Education Loma Mar Acquisition	\$0	\$500,000	\$500,000
San Mateo	SF PUC	Southern Skyline Blvd. Ridge Trail Extension	\$1,000,000	\$0	\$1,000,000
Santa Clara	San Jose	Coyote Creek Trail: Brokaw Road to Union Pacific Railroad	\$712,700	\$0	\$712,700
_		Competitive Program Subtotal		\$2,450,000	\$6,950,000
OBAG 1 PCA Program Total			\$9,500,000	\$2,450,000	\$11,950,000

J:\PROJECT\Funding\T5-FAST\OBAG2\Implementation\Regional Program\PCA\Competitive\Presentation\[OBAG1\_PCA\_Info.xlsx]2018



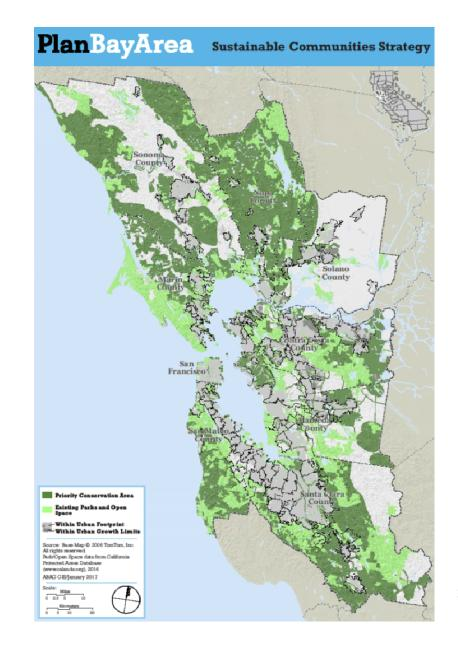
## Bay Area PDA's & PCA's

# Priority Development Areas (PDA's)

- Focus for future growth
- Locally-identified and approved
- Nearly 200 PDA's

# Priority Conservation Areas (PCA's)

- Areas identified for protection, preservation, and access
- Locally-identified and approved
- 165 PCA's





## **OBAG 1 PCA Program**

PCA Program MTC Investment\*

\$10M

North Bay Program

\$5M

Managed by CMAs

Competitive


**Program** 

\$5M + \$2M\* = \$7M

Partnership between MTC, ABAG, and SCC

PCA Program
Total Investment

\$12M



\*MTC's investment in the OBAG 1 PCA Program was Federal STP/CMAQ funds. State Coastal Conservancy's contribution was state resource bond funds.



## **OBAG 1 PCA Program**

## **Project Types**



Bicycle and pedestrian access improvements



Planning activities



Visual enhancements or viewing areas



Habitat restoration or enhancements



Protection of natural resource, open space, or agricultural lands







## **OBAG 1 Program Summary**

Summary Information	North Bay	<b>Competitive</b> MTC/ABAG/SCC	PCA Total
# Projects	11	12	23
PCA Investment			
Total	\$5 million	\$7 million	\$12 million
Average Grant	\$455,000	\$579,000	\$520,000
Project Cost			
Total	\$22 million	\$43 million	\$65 million
Average	\$2 million	\$3.6 million	\$2.8 million
Project Elements*			
Bike/Ped/Water Access or Improvements	6	8	14
Planning	2	2	4
Habitat Restoration/Enhancement	2	3	5
Protection/Acquisition	3	2	5
Farm-to-Market (road rehab.)	2	0	3

## **Project Status Update**

- Completed/Constructed (16)
- Currently under construction (2)
- Anticipated completion, 2018 or 2019 (4)





## **OBAG 1 Program Summary**

Summary Information	North Bay	Competitive MTC/ABAG/SCC	PCA Total
Trails and Water Access			
Trails Constructed/Improved	o.9 miles	9.7 miles	10.6 miles
Water Trail Access	1 location	1 location	2 locations
Acquisition, Restoration or Park Impr	ovements		
Agricultural easements	623 acres	o acres	623 acres
Natural preserve	709 acres	o acres	709 acres
Park/open space	91 acres	178 acres	269 acres
Habitat restoration			
Land or marsh habitat	709 acres	164 acres	873 acres
Stream habitat	1.5 miles	5 miles	6.5 miles









## **OBAG 2 PCA Program**

PCA Program
MTC Investment\*

\$16.4M

**North Bay** 

**Program** 

Managed by CMAs

Competitive

Program

Partnership between MTC, ABAG, and SCC

\$8.2M

\$8.2M + \$1.8M\* = \$10M

PCA Program
Total Investment

\$18.2M







\*MTC's investment includes both Federal STP/CMAQ funds and non-federal exchange funds. State Coastal Conservancy's contribution is state resource bond funds; and may be increased depending on future revenues.



## **North Bay PCA**

## OBAG 2 Program of Projects (Proposed for Action)

Millions, rounded

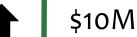
County	Sponsor	Project Name	Amount
Marin	Marin County	Hicks Valley Rd, Wilson Hill Rd, Marshall-Petaluma Rd Rehabilitation (exchange for Corte Madera Paradise Dr Multi-Use Pathway)	\$0.3
Marin	Marin County	Hicks Valley Rd, Wilson Hill Rd, Marshall-Petaluma Rd Rehabilitation	\$0.9
Marin	Novato	Nave Dr, Bel Marin Keys Blvd Rehabilitation (exchange for Carmel Open Space Acquisition)	\$0.1
Marin	Novato	Vineyard Rd Improvements  (exchange for Hill Recreation Area Improvements)	\$0.3
Marin	National Park Service	Fort Baker's Vista Point Trail	\$0.5
Napa	NVTA	Vine Trail - St. Helena to Calistoga	\$0.7
Napa	Napa	Vine Trail - Soscol Ave Corridor	\$0.7
Napa	Napa County	Silverado Trail Rehabilitation – Phase L	\$0.7
Solano	Solano County	Suisun Valley Farm to Market – Phase 3 Bike Improvements	\$2.1
Sonoma	Sonoma County	Crocker Bridge Bike and Pedestrian Passage	\$1.3
Sonoma	Sonoma County	Joe Rodota Trail Bridge Replacement	\$0.8
		OBAG 2 North Bay PCA Total	\$8.2



## **Competitive PCA**

## OBAG 2 Call for Projects Key Features

Program Size 👚



Match Req. .



2:1 non-PCA funds

Fund Source



100% Non-federal

Expands opportunity for additional conservation projects; new applicants

Project Types



Existing and potential green spaces in cities that increase habitat connectivity, improve community health, capture carbon emissions, and address stormwater



## **Competitive PCA**

OBAG 2 Call for Projects Timeline

November 2015 MTC approves OBAG 2

April 2018 Finalize Program Guidelines

May 2018 | Call for projects

June 2018 Letters of Interest Due

October 2018 Full Applications Due

Winter 2018/2019

Winter | SCC Board, MTC Approval of Competitive PCA Program

SCC to recommend program approval to MTC MTC to approve MTC-funded projects

### **Evaluation Committee**

- SCC & MTC Integrated Staff
- Develop recommendations for SCC Board, MTC



## Recommendation

Now:

Refer MTC Resolution No. 4202, Revised, to the Commission for approval

Adds North Bay PCA Program of Projects

\$8.2 million, 11 projects

**Upcoming:** 

Commission approval of Competitive PCA Program of Projects:

Winter 2018/19



Date: November 18, 2015

W.I.: 1512 Referred by: PAC

Revised: 07/27/16-C 10/26/16-C 12/21/16-C

03/22/17-C 04/26/17-C 05/24/17-C 06/28/17-C 07/26/17-C 09/27/17-C 10/25/17-C 11/15/17-C 12/20-17-C 01/24/18-C 02/28/18-C 03/28/18-C

04/25/18-C

### **ABSTRACT**

### Resolution No. 4202, Revised

Adoption of the project selection policies and project programming for the second round of the One Bay Area Grant program (OBAG 2). The project selection criteria and programming policy contain the project categories that are to be funded with various fund sources including federal surface transportation act funding available to MTC for its programming discretion to be included in the federal Transportation Improvement Program (TIP) for the OBAG 2 funding period.

The resolution includes the following attachments:

Attachment A – OBAG 2 Project Selection Criteria and Programming Policy

Attachment B-1 - OBAG 2 Regional Program Project List

Attachment B-2 – OBAG 2 County Program Project List

On July 27, 2016, Attachment A, and Attachments B-1 and B-2 were revised to add additional funding and projects to the OBAG 2 framework, including \$72 million in additional Fixing America's Surface Transportation Act (FAST) funding, and to incorporate housing-related policies.

On October 26, 2016, Attachment A, and Attachment B-1 were revised to clarify language related to the North Bay Priority Conservation Area (PCA) Program in Attachment A and to deprogram \$2,500,000 from the Water Emergency Transportation Authority (WETA) Ferry Service Enhancement Pilot within the Regional Active Operational Management Program.

On December 21, 2016, Attachments B-1 and B-2 were revised to redirect \$417,000 in unprogrammed balances from the Regional Active Operational Management program to MTC's Spare the Air Youth within the Climate Initiatives Program; divide MTC's Rideshare Program into three subcomponents totaling \$10,000,000: \$720,000 for Rideshare Implementation, \$7,280,000 for the Carpool Program, and \$2,000,000 for the Vanpool Program; direct \$1,785,000 from 511 Next Gen to the Commuter Benefits program; direct \$1,000,000 in un-programmed balances to SMART's

ABSTRACT MTC Resolution No. 4202, Revised Page 2

Multi-Use Pathway; transfer \$1,000,000 from MTC's Casual Carpool project to MTC's Eastbay Commuter Parking project within the Bay Bridge Forward program, as the former will be funded with non-federal funds; transfer \$500,000 from the Freeway Performance Initiative program and \$500,000 in un-programmed balances to US 101/Marin Sonoma Narrow's B2 Phase 2 project in the Regional Active Operational Management Program; shift \$40,000,000 from the BART Car Replacement/Expansion project to the Golden Gate Bridge Suicide Deterrent project and \$13 million from MTC's Clipper project to un-programmed balances within the Transit Priorities program as part of a RM2 funding action to address a cost increase on the Golden Gate Bridge Suicide Deterrent project; and program \$5,990,000 to Alameda County's Safe Routes to School Program in the County Program.

On March 22, 2017, Attachment B-1 was revised to program \$17,000,000 in un-programmed balances within the Regional Transit Priorities Program to MTC's Clipper Program, as part of the FY17 Transit Capital Priorities program.

On April 26, 2017, Attachment B-2 was revised to program \$1,655,000 to the Sonoma Safe Routes to School program; and redirect \$1,000 from Contra Costa Transportation Authority's Planning Activities Base to its discretionary balance and \$1,000 from San Francisco County Transportation Authority's Planning Activities Base to its discretionary balance to address an inconsistency between amounts programmed to planning activities in Appendix A-3 and reflect actual amounts obligated for planning.

On May 24, 2017, Attachment B-1 was revised to redirect \$1,237,000 from 511 Next Gen to AOM Implementation within the Regional Active Operational Management program to reflect reorganization of staff between program elements; direct \$18,000,000 in Arterial/Transit Performance to the Program for Arterial System Synchronization (\$5,000,000) and the Next Gen Arterial Operations Program (\$13,000,000) within the Regional Active Operational Management program; direct \$19,000,000 from the Transportation Management System (TMS) Field Equipment Devices Operations and Maintenance to TMS Implementation (\$2,910,000), Performance-Based Intelligent Transportation Systems Device Maintenance and Rehabilitation (\$5,940,000), Transportation Management Center Asset Upgrade and Replacement (\$4,000,000), I-880 Communication Upgrade and Infrastructure Gap Closures (\$4,000,000) and a Detection Technology Pilot (\$5,000,000) within the Regional Active Operational Management program; and remove \$290,556 in un-programmed balances from the Regional Active Operational Management program to address over-programming in a previous cycles of the STP/CMAQ regional programs.

On June 28, 2017, Attachments B-1 and B-2 were revised to reprogram \$1,000,000 from the SMART Pathway – 2<sup>nd</sup> to Andersen to San Rafael's Grand Ave Bike/Pedestrian Improvements within the Regional Climate Initiatives program as part of a funding exchange within the City of San Rafael, conditioned on San Rafael committing \$1 million in non-federal funds to the construction of the pathway, and a resolution of local support for the use of federal funds on the Grand Ave project, and TAM approval of the redirection of local measure funds between the projects; split out \$8,729,000 from the 511 Next Gen program to 511 Implementation within the Regional Active Operational Management program; program \$1,250,000 to Golden Gate Bridge Highway and Transportation District for the Bettini Transit Center as part of the Marin County Program; and program \$2,617,000 within the San Mateo County Program to the San Mateo County Office of Education for the SRTS program, including \$223,000 in supplemental funds from San Mateo's discretionary balance.

On July 26, 2017, Attachment B-1 was revised to program \$12,000,000 to the US 101 Marin Sonoma Narrows project as part of a fund exchange agreement with Sonoma County Transportation Authority; \$11,000,000 in exchange funds are added to the program for tracking purposes, with the final \$1 million in exchange funds to be identified through a future Commission action.

On September 27, 2017, Attachment B-1 was revised to change the name of the Next Gen Arterial Operations Program (NGAOP) to Innovative Deployment for Enhanced Arterials (IDEA) to reflect program rebranding and additional focus on advanced technologies; program \$4,160,000 to Incident Management Implementation and \$8,840,000 to I-880 Integrated Corridor Mobility project within the Regional Active Operational Management program; split out the Connected Vehicles/Shared Mobility program into the Connected Vehicles/Automated Vehicles program for \$2,500,000 and the Shared Use Mobility program for \$2,500,000; and program \$16,000,000 for three corridors within the Freeway Performance Program, with \$8,000,000 for I-680, \$3,000,000 for I-880, and \$5,000,000 for SR-84.

On October 25, 2017, Attachment B-1 was revised to program \$10,000,000 to the Bay Area Air Quality Management District for the Spare the Air program, in lieu of the Electric Vehicle Programs within the Regional Climate Initiatives Program, conditioned on the Air District contribution of an additional \$10 million to advance implementation of electric vehicles within the region.

On November 15, 2017, Attachment B-2 was revised to program \$200,000 in the Alameda County Program to the I-580 Corridor Study, to support a joint corridor study between Alameda County Transportation Commission (ACTC) and MTC; \$122,000 within the Napa County Program to Napa Valley Transportation Authority (NVTA) for the Napa County Safe Routes to School (SRTS) Program; and \$300,000 within the Contra Costa County Program to San Ramon for the San Ramon Valley Street Smarts Program.

On December 20, 2017, Attachments A, Appendix A-3, B-1, and B-2 were revised to program \$334 million in the County Program to local and county projects recommended by the nine Congestion Management Agencies (CMAs); redirect \$10,248,000 from BART Car Replacement/Expansion to Clipper within the Regional Transit Priorities Program; revise the CMA Planning Activities funding amounts to reflect the supplementary funds requested by several CMAs through their County Programs; and clarify the program details for the Local Housing Production Incentive program (also known as the 80K by 2020 Challenge Grant).

On January 24, 2018, Attachment B-1 was revised to redirect \$4,100,000 from Performance-Based ITS Device Maintenance and Rehabilitation to I-880 Communication Upgrade and Infrastructure Gap Closures, within the Transportation Management System program.

On February 28, 2018, Attachments B-1 and B-2 were revised to program \$13 million in Innovative Deployments to Enhance Arterials (IDEA) program grants within the Regional Active Operational Management Program; redirect \$822,000 within Contra Costa County's Safe Routes to School Program (SRTS) for future SRTS projects; program \$2,813,000 to San Francisco SRTS Non-Infrastructure Program within the San Francisco County Program; and clarify MTC exchange fund projects.

On March 28, 2018, Attachment B-1 was revised to distribute the \$1.5 million Community-Based Transportation Planning Program among the nine county Congestion Management Areas (CMAs); clarify the limits of three Freeway Performance Program projects within the Regional Active Operational Management Program; and reflect the programming of \$30,000 in MTC exchange funds for Bay Area Greenprint Functionality Improvements, as part of the PCA program.

On April 25, 2018, Attachment B-1 was revised to program \$8,200,000 in Priority Conservation Area (PCA) grants within the North Bay PCA Program; \$3,400,000 to Sonoma County

ABSTRACT MTC Resolution No. 4202, Revised Page 5

Transportation Authority (SCTA) for the Marin Sonoma Narrows B2 Phase 2 project, as part of an exchange agreement in which an equal amount of SCTA's future Regional Transportation Improvement Program (RTIP) funds will be programmed at MTC's discretion; \$7,288,000 in PDA Planning and Implementation grants; and \$500,000 to MTC for PDA Implementation.

Further discussion of the project selection criteria and programming policy is contained in the memorandum to the Programming and Allocations Committee dated November 4, 2015, July 13, 2016, October 12, 2016, December 14, 2016, February 8, 2017 (action deferred to March 2017), March 8, 2017, April 12, 2017, May 10, 2017, June 14, 2017, July 12, 2017, September 13, 2017, October 11, 2017, November 8, 2017, December 13, 2017, January 10, 2018, February 14, 2018, March 7, 2018, and April 11, 2018; and the Planning Committee dated April 6, 2018.

Date: November 18, 2015

W.I.: 1512

Referred By: Programming & Allocations

RE: One Bay Area Grant Program Second Round (OBAG 2) Project Selection Criteria and Programming Policy

## METROPOLITAN TRANSPORTATION COMMISSION RESOLUTION NO. 4202

WHEREAS, the Metropolitan Transportation Commission (MTC) is the Regional Transportation Planning Agency (RTPA) for the San Francisco Bay Area pursuant to Government Code Section 66500 et seq.; and

WHEREAS, MTC is the designated Metropolitan Planning Organization (MPO) for the ninecounty San Francisco Bay Area region and is required to prepare and endorse a Transportation Improvement Program (TIP) which includes federal funds; and

WHEREAS, MTC is the designated recipient for state and federal funding assigned to the RTPA/MPO of the San Francisco Bay Area for the programming of projects; and

WHEREAS, state and federal funds assigned for RTPA/MPO programming discretion are subject to availability and must be used within prescribed funding deadlines regardless of project readiness; and

WHEREAS, MTC, in cooperation with the Association of Bay Area Governments (ABAG), the Bay Area Air Quality Management District (BAAQMD), the Bay Conservation and Development Commission (BCDC), California Department of Transportation (Caltrans), Congestion Management Agencies (CMAs), county Transportation Authorities (TAs), transit operators, counties, cities, and interested stakeholders, has developed criteria, policies and procedures to be used in the selection of projects to be funded with various funding including regional federal funds as set forth in Attachments A, B-1 and B-2 of this Resolution, incorporated herein as though set forth at length; and

WHEREAS, using the policies set forth in Attachment A of this Resolution, MTC, in cooperation with the Bay Area Partnership and interested stakeholders, will develop a program of projects to be funded with these funds for inclusion in the federal TIP, as set forth in Attachments B-1 and B-2 of this Resolution, incorporated herein as though set forth at length; and

WHEREAS the federal TIP and subsequent TIP amendments and updates are subject to public review and comment; now therefore be it

<u>RESOLVED</u> that MTC approves the "Project Selection Criteria and Programming Policy" for projects to be funded in the OBAG 2 Program as set forth in Attachments A, B-1 and B-2 of this Resolution; and be it further

<u>RESOLVED</u> that the regional discretionary funding shall be pooled and distributed on a regional basis for implementation of project selection criteria, policies, procedures and programming, consistent with the Regional Transportation Plan (RTP); and be it further

<u>RESOLVED</u> that the projects will be included in the federal TIP subject to final federal approval and requirements; and be it further

<u>RESOLVED</u> that the Executive Director or designee may make technical adjustments and other non-substantial revisions, including updates to fund sources and distributions to reflect final funding criteria and availability; and be it further

<u>RESOLVED</u> that the Executive Director or designee is authorized to revise Attachments B-1 and B-2 as necessary to reflect the programming of projects as the projects are selected, revised and included in the federal TIP; and be it further

<u>RESOLVED</u> that the Executive Director or designee shall make available a copy of this resolution, and attachements as may be required and appropriate.

METROPOLITAN TRANSPORTATION COMMISSION

Dave Cortese, Chair

The above resolution was entered into by the Metropolitan Transportation Commission at the regular meeting of the Commission held in Oakland, California, on November 18, 2015 Attachment B-1 MTC Resolution No. 4202 OBAG 2 Regional Programs FY 2017-18 through FY 2021-22 April 2018

MTC Res. No. 4202 Attachment B-1

Adopted: 11/18/15-C

Revised: 07/27/16-C 10/26/16-C 12/21/16-C 03/22/17-C 05/24/17-C 06/28/17-C 07/26/17-C 09/27/17-C 10/25/17-C 12/20/17-C 01/24/18-C 02/28/18-C

03/28/18-C 04/25/18-C

#### **OBAG 2 Regional Programs Project List**

PROJECT CATEGORY AND TITLE	COUNTY	SPONSOR	Total STP/CMAQ	Other
DBAG 2 REGIONAL PROGRAMS			\$476,765,000	\$18,200,000
REGIONAL PLANNING ACTIVITIES	Daniamurida	NATC	¢0 FFF 000	
Regional Planning  REGIONAL PLANNING ACTIVITIES	Regionwide	MTC	\$9,555,000	
		TOTAL:	\$9,555,000	
Payament Management Program	Daniamurida	NATC	¢1 F00 000	
Pavement Management Program	Regionwide	MTC MTC	\$1,500,000 \$7,500,000	
Pavement Technical Advisory Program (PTAP) Statewide Local Streets and Roads (LSR) Needs Assessment	Regionwide Regionwide	MTC/Caltrans	\$250,000	
PAVEMENT MANAGEMENT PROGRAM	Regionwide	TOTAL:	\$9,250,000	
3. PDA PLANNING & IMPLEMENTATION		TOTAL	75,250,000	
PDA Planning and Implementation				
PDA Implementation	Regionwide	MTC	\$2,000,000	
PDA Supportive Studies	Regionwide	MTC	\$500,000	
PDA Planning		<u></u>	++++++	
Union City: Decoto Industrial Parkway Study Area Specific Plan 2.0	Alameda	MTC	\$800,000	
El Cerrito: San Pablo Avenue Specific Plan and EIR Update/Amendments	Contra Costa	MTC	\$308,000	
Moraga: Moraga Center Specific Plan Implementation Project	Contra Costa	MTC	\$140,000	
San Rafael: Downtown Precise Plan	<u>Marin</u>	MTC	\$500,00 <u>0</u>	
San Francisco: HUB Area EIR	San Francisco	<u>MTC</u>	<u>\$500,000</u>	
San Francisco: Transit Corridors Study	San Francisco	<u>MTC</u>	\$500,000	
San Jose: Diridon Integrated Station Area Concept Plan	Santa Clara	MTC	\$800,000	
San Jose: SW Expressway/Race Street Light Rail Urban Village Plans	Santa Clara	MTC	\$500,000	
Vacaville: Downtown Specific Plan	<u>Solano</u>	MTC	\$350,000	
Santa Rosa: Downtown Station Area Specific Plan Update/Amendment	<u>Sonoma</u>	<u>MTC</u>	\$800,000	
Staffing Assistance	Alamada	NATC	Ć190 000	
Emeryville: Mitigate Regulation-Induced Displacement, Streamlined Asset Management Fremont: SB743 Implementation	Alameda Alameda	MTC MTC	\$180,000 \$150,000	
Hayward: SB743 Implementation	Alameda	MTC	\$150,000	
Oakland: ADU Initiative	Alameda	MTC	\$200,000	
Oakland: Innovative Construction Initiative	Alameda	MTC	\$200,000	
Concord: VMT-based Transportation Impact Standards	Contra Costa	MTC	\$150,000	
Concord: Galindo Street Corridor Plan	Contra Costa	MTC	\$200,000	
Lafayette: Updated Parking Ordinance and Strategies	Contra Costa	MTC	\$150,000	
San Jose: PDA/Citywide Design Guidelines	Santa Clara	MTC	\$200,000	
Windsor: Parking Management and Pricing	<u>Sonoma</u>	<u>MTC</u>	<u>\$120,000</u>	
Technical Assistance				
Emeryville: Developing the Highest and Best Use of the Public Curb	<u>Alameda</u>	MTC_	\$65,000	
Oakland: General Plan Framework - PDA Community Engagement Program	<u>Alameda</u>	MTC	\$65,000	
San Francisco: Mission-San Jose PDA Housing Feasibility Analysis	San Francisco	MTC	\$65,000	
San Francisco: PDA Density Bonus Program Belmont: Transportation Demand Management Program	San Francisco San Mateo	MTC	\$65,000	
Rohnert Park: Central Rohnert Park PDA/Creekside Neighb. Subarea Connector Path		MTC MTC	\$65,000 \$65,000	
			\$8,712,000	
Linning rammen nalance	Regionwide	MTC		
Unprogrammed balance Community-Based Transportation Plan (CBTP) Undates	Regionwide Regionwide	MTC MTC	<del>30,712,000</del>	
Community-Based Transportation Plan (CBTP) Updates	Regionwide	MTC		
			\$300,000 \$215,000	
Community-Based Transportation Plan (CBTP) Updates ACTC: Community-Based Transportation Plans	Regionwide Alameda	MTC MTC	\$300,000	
Community-Based Transportation Plan (CBTP) Updates ACTC: Community-Based Transportation Plans CCTA: Community-Based Transportation Plans	Regionwide Alameda Contra Costa	MTC MTC MTC	\$300,000 \$215,000	
Community-Based Transportation Plan (CBTP) Updates ACTC: Community-Based Transportation Plans CCTA: Community-Based Transportation Plans TAM: Community-Based Transportation Plans	Regionwide Alameda Contra Costa Marin	MTC MTC MTC MTC	\$300,000 \$215,000 \$75,000	
Community-Based Transportation Plan (CBTP) Updates ACTC: Community-Based Transportation Plans CCTA: Community-Based Transportation Plans TAM: Community-Based Transportation Plans NVTA: Community-Based Transportation Plans SFCTA: Community-Based Transportation Plans C/CAG: Community-Based Transportation Plans	Regionwide Alameda Contra Costa Marin Napa	MTC MTC MTC MTC MTC MTC MTC MTC MTC	\$300,000 \$215,000 \$75,000 \$75,000 \$175,000 \$120,000	
Community-Based Transportation Plan (CBTP) Updates ACTC: Community-Based Transportation Plans CCTA: Community-Based Transportation Plans TAM: Community-Based Transportation Plans NVTA: Community-Based Transportation Plans SFCTA: Community-Based Transportation Plans	Regionwide Alameda Contra Costa Marin Napa San Francisco	MTC	\$300,000 \$215,000 \$75,000 \$75,000 \$175,000	
Community-Based Transportation Plan (CBTP) Updates ACTC: Community-Based Transportation Plans CCTA: Community-Based Transportation Plans TAM: Community-Based Transportation Plans NVTA: Community-Based Transportation Plans SFCTA: Community-Based Transportation Plans C/CAG: Community-Based Transportation Plans VTA: Community-Based Transportation Plans STA: Community-Based Transportation Plans	Regionwide Alameda Contra Costa Marin Napa San Francisco San Mateo Santa Clara Solano	MTC	\$300,000 \$215,000 \$75,000 \$75,000 \$175,000 \$120,000 \$300,000 \$95,000	
Community-Based Transportation Plan (CBTP) Updates  ACTC: Community-Based Transportation Plans CCTA: Community-Based Transportation Plans TAM: Community-Based Transportation Plans NVTA: Community-Based Transportation Plans SFCTA: Community-Based Transportation Plans C/CAG: Community-Based Transportation Plans VTA: Community-Based Transportation Plans STA: Community-Based Transportation Plans STA: Community-Based Transportation Plans	Regionwide Alameda Contra Costa Marin Napa San Francisco San Mateo Santa Clara Solano Sonoma	MTC	\$300,000 \$215,000 \$75,000 \$75,000 \$175,000 \$120,000 \$300,000 \$95,000 \$110,000	
Community-Based Transportation Plan (CBTP) Updates  ACTC: Community-Based Transportation Plans CCTA: Community-Based Transportation Plans TAM: Community-Based Transportation Plans NVTA: Community-Based Transportation Plans SFCTA: Community-Based Transportation Plans C/CAG: Community-Based Transportation Plans VTA: Community-Based Transportation Plans STA: Community-Based Transportation Plans SCTA: Community-Based Transportation Plans SCTA: Community-Based Transportation Plans	Regionwide Alameda Contra Costa Marin Napa San Francisco San Mateo Santa Clara Solano	MTC	\$300,000 \$215,000 \$75,000 \$75,000 \$175,000 \$120,000 \$300,000 \$95,000 \$110,000 \$35,000	
Community-Based Transportation Plan (CBTP) Updates  ACTC: Community-Based Transportation Plans CCTA: Community-Based Transportation Plans TAM: Community-Based Transportation Plans NVTA: Community-Based Transportation Plans SFCTA: Community-Based Transportation Plans C/CAG: Community-Based Transportation Plans VTA: Community-Based Transportation Plans STA: Community-Based Transportation Plans STA: Community-Based Transportation Plans SCTA: Community-Based Transportation Plans SCTA: Community-Based Transportation Plans CBTP Program Evaluation  3. PDA PLANNING & IMPLEMENTATION	Regionwide Alameda Contra Costa Marin Napa San Francisco San Mateo Santa Clara Solano Sonoma	MTC	\$300,000 \$215,000 \$75,000 \$75,000 \$175,000 \$120,000 \$300,000 \$95,000 \$110,000	
Community-Based Transportation Plan (CBTP) Updates  ACTC: Community-Based Transportation Plans CCTA: Community-Based Transportation Plans TAM: Community-Based Transportation Plans NVTA: Community-Based Transportation Plans SFCTA: Community-Based Transportation Plans C/CAG: Community-Based Transportation Plans VTA: Community-Based Transportation Plans STA: Community-Based Transportation Plans STA: Community-Based Transportation Plans SCTA: Community-Based Transportation Plans CBTP Program Evaluation  B. PDA PLANNING & IMPLEMENTATION  B. CLIMATE INITIATIVES	Regionwide Alameda Contra Costa Marin Napa San Francisco San Mateo Santa Clara Solano Sonoma Regionwide	MTC	\$300,000 \$215,000 \$75,000 \$75,000 \$175,000 \$120,000 \$300,000 \$95,000 \$110,000 \$35,000	
Community-Based Transportation Plan (CBTP) Updates  ACTC: Community-Based Transportation Plans CCTA: Community-Based Transportation Plans TAM: Community-Based Transportation Plans NVTA: Community-Based Transportation Plans SFCTA: Community-Based Transportation Plans C/CAG: Community-Based Transportation Plans VTA: Community-Based Transportation Plans STA: Community-Based Transportation Plans SCTA: Community-Based Transportation Plans SCTA: Community-Based Transportation Plans CBTP Program Evaluation  DESTIPPING TRANSING & IMPLEMENTATION  CLIMATE INITIATIVES Climate Initiatives Program of Projects	Regionwide Alameda Contra Costa Marin Napa San Francisco San Mateo Santa Clara Solano Sonoma Regionwide	MTC	\$300,000 \$215,000 \$75,000 \$75,000 \$175,000 \$120,000 \$300,000 \$95,000 \$110,000 \$35,000 \$12,000,000	
Community-Based Transportation Plan (CBTP) Updates  ACTC: Community-Based Transportation Plans CCTA: Community-Based Transportation Plans TAM: Community-Based Transportation Plans NVTA: Community-Based Transportation Plans SFCTA: Community-Based Transportation Plans C/CAG: Community-Based Transportation Plans VTA: Community-Based Transportation Plans STA: Community-Based Transportation Plans SCTA: Community-Based Transportation Plans SCTA: Community-Based Transportation Plans CBTP Program Evaluation  PDA PLANNING & IMPLEMENTATION  CLIMATE INITIATIVES Climate Initiatives Program of Projects Spare the Air & EV Program Outreach (for Electric Vehicle Programs)	Regionwide Alameda Contra Costa Marin Napa San Francisco San Mateo Santa Clara Solano Sonoma Regionwide  TBD Regionwide	MTC	\$300,000 \$215,000 \$75,000 \$75,000 \$175,000 \$120,000 \$300,000 \$95,000 \$110,000 \$20,000,000 \$12,000,000	
Community-Based Transportation Plan (CBTP) Updates  ACTC: Community-Based Transportation Plans CCTA: Community-Based Transportation Plans TAM: Community-Based Transportation Plans NVTA: Community-Based Transportation Plans SFCTA: Community-Based Transportation Plans C/CAG: Community-Based Transportation Plans VTA: Community-Based Transportation Plans STA: Community-Based Transportation Plans SCTA: Community-Based Transportation Plans SCTA: Community-Based Transportation Plans CBTP Program Evaluation B. PDA PLANNING & IMPLEMENTATION B. CLIMATE INITIATIVES Climate Initiatives Program of Projects Spare the Air & EV Program Outreach (for Electric Vehicle Programs) Spare the Air Youth Program - 2	Regionwide Alameda Contra Costa Marin Napa San Francisco San Mateo Santa Clara Solano Sonoma Regionwide  TBD Regionwide Regionwide	MTC	\$300,000 \$215,000 \$75,000 \$75,000 \$175,000 \$120,000 \$300,000 \$95,000 \$110,000 \$20,000,000 \$12,000,000 \$10,000,000 \$1,417,000	
Community-Based Transportation Plan (CBTP) Updates  ACTC: Community-Based Transportation Plans CCTA: Community-Based Transportation Plans TAM: Community-Based Transportation Plans NVTA: Community-Based Transportation Plans SFCTA: Community-Based Transportation Plans C/CAG: Community-Based Transportation Plans VTA: Community-Based Transportation Plans STA: Community-Based Transportation Plans SCTA: Community-Based Transportation Plans SCTA: Community-Based Transportation Plans CBTP Program Evaluation B. PDA PLANNING & IMPLEMENTATION  I. CLIMATE INITIATIVES Climate Initiatives Program Outreach (for Electric Vehicle Programs) Spare the Air & EV Program - 2 Grand Ave Bike/Ped Imps (for SMART 2nd to Andersen Pathway)	Regionwide Alameda Contra Costa Marin Napa San Francisco San Mateo Santa Clara Solano Sonoma Regionwide  TBD Regionwide	MTC	\$300,000 \$215,000 \$75,000 \$75,000 \$175,000 \$120,000 \$300,000 \$95,000 \$110,000 \$35,000 \$120,000,000 \$1417,000 \$1,000,000	
Community-Based Transportation Plan (CBTP) Updates  ACTC: Community-Based Transportation Plans CCTA: Community-Based Transportation Plans TAM: Community-Based Transportation Plans NVTA: Community-Based Transportation Plans SFCTA: Community-Based Transportation Plans C/CAG: Community-Based Transportation Plans VTA: Community-Based Transportation Plans STA: Community-Based Transportation Plans SCTA: Community-Based Transportation Plans SCTA: Community-Based Transportation Plans CBTP Program Evaluation B. PDA PLANNING & IMPLEMENTATION  I. CLIMATE INITIATIVES Climate Initiatives Program Outreach (for Electric Vehicle Programs) Spare the Air Youth Program - 2 Grand Ave Bike/Ped Imps (for SMART 2nd to Andersen Pathway)  I. CLIMATE INITIATIVES	Regionwide Alameda Contra Costa Marin Napa San Francisco San Mateo Santa Clara Solano Sonoma Regionwide  TBD Regionwide Regionwide	MTC	\$300,000 \$215,000 \$75,000 \$75,000 \$175,000 \$120,000 \$300,000 \$95,000 \$110,000 \$20,000,000 \$12,000,000 \$10,000,000 \$1,417,000	
Community-Based Transportation Plan (CBTP) Updates  ACTC: Community-Based Transportation Plans CCTA: Community-Based Transportation Plans TAM: Community-Based Transportation Plans NVTA: Community-Based Transportation Plans SFCTA: Community-Based Transportation Plans C/CAG: Community-Based Transportation Plans VTA: Community-Based Transportation Plans STA: Community-Based Transportation Plans SCTA: Community-Based Transportation Plans SCTA: Community-Based Transportation Plans CBTP Program Evaluation 3. PDA PLANNING & IMPLEMENTATION 4. CLIMATE INITIATIVES Climate Initiatives Program Outreach (for Electric Vehicle Programs) Spare the Air & EV Program Outreach (for Electric Vehicle Programs) Spare the Air Youth Program - 2 Grand Ave Bike/Ped Imps (for SMART 2nd to Andersen Pathway) 4. CLIMATE INITIATIVES 5. REGIONAL ACTIVE OPERATIONAL MANAGEMENT	Regionwide Alameda Contra Costa Marin Napa San Francisco San Mateo Santa Clara Solano Sonoma Regionwide  TBD Regionwide Regionwide	MTC	\$300,000 \$215,000 \$75,000 \$75,000 \$175,000 \$120,000 \$300,000 \$95,000 \$110,000 \$35,000 \$120,000,000 \$1417,000 \$1,000,000	
Community-Based Transportation Plan (CBTP) Updates  ACTC: Community-Based Transportation Plans CCTA: Community-Based Transportation Plans TAM: Community-Based Transportation Plans NVTA: Community-Based Transportation Plans SFCTA: Community-Based Transportation Plans C/CAG: Community-Based Transportation Plans VTA: Community-Based Transportation Plans STA: Community-Based Transportation Plans SCTA: Community-Based Transportation Plans SCTA: Community-Based Transportation Plans CBTP Program Evaluation B. PDA PLANNING & IMPLEMENTATION CLIMATE INITIATIVES Climate Initiatives Program Outreach (for Electric Vehicle Programs) Spare the Air & EV Program Outreach (for Electric Vehicle Programs) Spare the Air Youth Program - 2 Grand Ave Bike/Ped Imps (for SMART 2nd to Andersen Pathway) CLIMATE INITIATIVES REGIONAL ACTIVE OPERATIONAL MANAGEMENT Active Operational Management	Regionwide Alameda Contra Costa Marin Napa San Francisco San Mateo Santa Clara Solano Sonoma Regionwide  TBD Regionwide Regionwide Marin	MTC	\$300,000 \$215,000 \$75,000 \$75,000 \$175,000 \$175,000 \$120,000 \$300,000 \$110,000 \$35,000 \$20,000,000 \$10,000,000 \$1,417,000 \$1,000,000 \$24,417,000	
Community-Based Transportation Plan (CBTP) Updates  ACTC: Community-Based Transportation Plans CCTA: Community-Based Transportation Plans TAM: Community-Based Transportation Plans NVTA: Community-Based Transportation Plans SFCTA: Community-Based Transportation Plans C/CAG: Community-Based Transportation Plans VTA: Community-Based Transportation Plans STA: Community-Based Transportation Plans STA: Community-Based Transportation Plans SCTA: Community-Based Transportation Plans CBTP Program Evaluation  CBTP Program Evaluation  CLIMATE INITIATIVES Climate Initiatives Program of Projects Spare the Air & EV Program Outreach (for Electric Vehicle Programs) Spare the Air Youth Program - 2 Grand Ave Bike/Ped Imps (for SMART 2nd to Andersen Pathway)  CLIMATE INITIATIVES  REGIONAL ACTIVE OPERATIONAL MANAGEMENT	Regionwide Alameda Contra Costa Marin Napa San Francisco San Mateo Santa Clara Solano Sonoma Regionwide  TBD Regionwide Regionwide	MTC	\$300,000 \$215,000 \$75,000 \$75,000 \$175,000 \$120,000 \$300,000 \$95,000 \$110,000 \$35,000 \$120,000,000 \$1417,000 \$1,000,000	

Attachment B-1 MTC Resolution No. 4202 OBAG 2 Regional Programs FY 2017-18 through FY 2021-22 April 2018

MTC Res. No. 4202 Attachment B-1

Adopted: 11/18/15-C

Revised: 07/27/16-C 10/26/16-C 12/21/16-C 03/22/17-C 05/24/17-C 06/28/17-C 07/26/17-C 09/27/17-C 10/25/17-C 12/20/17-C 01/24/18-C 02/28/18-C

03/28/18-C 04/25/18-C

#### **OBAG 2 Regional Programs Project List**

PROJECT CATEGORY AND TITLE DBAG 2 REGIONAL PROGRAMS	COUNTY	SPONSOR	Total STP/CMAQ \$476,765,000	Other \$18,200,00
Bay Area 511 Traveler Information			3470,703,000	710,200,00
511 Next Gen	Regionwide	MTC	\$27,249,000	
511 Implementation	Regionwide	MTC	\$8,729,000	
Rideshare	Negionwide	WITC	\$8,729,000	
Rideshare Implementation	Regionwide	MTC	\$720,000	
Carpool Program	Regionwide	MTC	\$7,280,000	
	•		: ' '	
Vanpool Program	Regionwide	MTC	\$2,000,000 \$674,000	
Commuter Benefits Implementation	Regionwide	MTC		
Commuter Benefits Program	Regionwide	MTC	\$1,111,000	
Bay Bridge Forward	A I = =	A C T	ć4 200 000	
Transbay Higher Capacity Bus Fleet/Increased Service Frequencies	Alameda	AC Transit	\$1,200,000	
Pilot Transbay Express Bus Routes	Alameda	AC Transit	\$800,000	
Eastbay Commuter Parking	Alameda	MTC	\$2,500,000	
Transbay Higher Capacity Bus Fleet/Increased Service Frequencies Columbus Day Initiative (CDI)	Contra Costa	WestCat	\$2,000,000	
Freeway Performance Program	Regionwide	MTC	\$27,000,000	
FPP: I-880 (SR 237 to Hegenberger)	Alameda/Santa Clara		\$3,000,000	
FPP: I-680 (Alameda Co. Line to Solano Co. Line)	Contra Costa	MTC	\$8,000,000	
FPP: SR 84 (US 101 to I-880)	Alameda/San Mateo	MTC	\$5,000,000	
US 101/Marin Sonoma Narrows (MSN) B2 Phase 2	Sonoma	SCTA	\$1,000,000	
US 101/Marin Sonoma Narrows (MSN) B2 Phase 2 (Fund Exchange)	Sonoma	SCTA	\$15,400,000	
Program for Arterial System Synchronization (PASS)	Regionwide	MTC	\$5,000,000	
Innovative Deployments for Enhanced Arterials (IDEA)				
IDEA Technical Assistance	Various	MTC	\$1,547,000	
IDEA Category 1				
AC Transit: Dumbarton Express Route (SR84)	Various	MTC	\$2,300,000	
Alameda: Webster & Posey Tubes (SR 260), Park St	Alameda	MTC	\$276,000	
Hayward: Various Locations	Alameda	MTC	\$302,000	
Oakland: Bancroft Ave	Alameda	MTC	\$310,000	
Pleasanton: Various Locations	Alameda	MTC	\$290,000	
Union City: Union City Blvd & Decoto Rd	Alameda	MTC	\$710,000	
San Ramon: Bollinger Canyon Rd & Crow Canyon Rd	Contra Costa	MTC	\$563,000	
San Rafael: Downtown San Rafael	Marin	MTC	\$830,000	
South San Francisco: Various Locations	San Mateo	MTC	\$532,000	
San Jose: Citywide	Santa Clara	MTC	\$1,400,000	
IDEA Category 2	Santa Clara	IVITC	71,400,000	
Dublin: Citywide	Alameda	MTC	\$385,000	
Emeryville: Powell, Shellmound, Christie & 40th St	Alameda	MTC	\$785,000	
CCTA: Concord Blvd, Clayton Rd & Willow Pass Rd	Contra Costa		1 1	
· •		MTC	\$560,000	
Walnut Creek: Various locations	Contra Costa	MTC	\$680,000	
Los Gatos: Los Gatos Blvd	Santa Clara	MTC	\$700,000	
VTA: Veterans Admin. Palo Alto Medical Center	Santa Clara	MTC	\$830,000	
Connected Vehicles/Automated Vehicles (CV/AV)	Regionwide	MTC	\$2,500,000	
Shared Use Mobility	Regionwide	MTC	\$2,500,000	
Transportation Management System			\$9,060,000	\$3,940,0
TMS Implementation	Regionwide	MTC	\$2,910,000	
Performance-Based ITS Device Maintenance & Rehab.	Regionwide	MTC	\$1,840,000	
TMC Asset Upgrade and Replacement	Regionwide	MTC	\$1,150,000	
I-880 Communication Upgrade and Infrastructure Gap Closures	Various	MTC	\$8,100,000	
Detection Technology Pilot	Regionwide	MTC	\$5,000,000	
Incident Management				
Incident Management Implementation	Regionwide	MTC	\$4,160,000	
I-880 ICM Central	Alameda	MTC	\$8,840,000	
REGIONAL ACTIVE OPERATIONAL MANAGEMENT		TOTAL:	\$186,060,000	<del>\$3,940,0</del>
TRANSIT PRIORITIES				
BART Car Replacement/Expansion	Various	BART	\$99,752,000	
GGB Suicide Deterrent (for BART Car Replacement/Expansion)	SF/Marin	GGBH&TD	\$40,000,000	
Clipper	Regionwide	MTC	\$34,248,000	
Unprogrammed Balance	regionwide	IVIIC	\$15,283,000	
TRANSIT PRIORITIES		TOTAL:	\$189,283,000	
PRIORITY CONSERVATION AREA (PCA)		IOIAL:	7103,203,000	
Regional Peninsula, Southern and Eastern Counties PCA Program				
Peninsula, Southern and Eastern Counties PCA (Funding Exchange)	TBD	MTC/CCC		\$8,170,0

Attachment B-1 MTC Resolution No. 4202 OBAG 2 Regional Programs FY 2017-18 through FY 2021-22 April 2018

MTC Res. No. 4202 Attachment B-1

Adopted: 11/18/15-C

Revised: 07/27/16-C 10/26/16-C 12/21/16-C 03/22/17-C 05/24/17-C 06/28/17-C 07/26/17-C 09/27/17-C 10/25/17-C 12/20/17-C 01/24/18-C 02/28/18-C

03/28/18-C 04/25/18-C

### **OBAG 2 Regional Programs Project List**

PROJECT CATEGORY AND TITLE	COUNTY	SPONSOR	Total STP/CMAQ	Other
OBAG 2 REGIONAL PROGRAMS			\$476,765,000	\$18,200,000
Bay Area GreenPrint: PCA Functionality Improvements	Regionwide	MTC/GreenIn	fo Network	\$30,000
Local Northbay PCA Program				
Marin County: Hicks Valley/Wilson Hill/Marshall-Petaluma Rehab. (for Corte Made	<u>Marin</u>	Marin County	\$312,000	
Marin County: Hicks Valley/Wilson Hill/Marshall-Petaluma Rd Rehabilitation	<u>Marin</u>	Marin County	\$869,000	
Novato: Nave Dr/Bell Marin Keys Rehab. (for Carmel Open Space Acquisition	<u>Marin</u>	<u>Novato</u>	<u>\$104,000</u>	
Novato: Vineyard Rd Improvements (for Hill Recreation Area Improvements	<u> Marin</u>	<u>Novato</u>	<u>\$265,000</u>	
National Parks Service: Fort Baker's Vista Point Trail	<u>Marin</u>	<u>NPS</u>	<u>\$500,000</u>	
NVTA: Vine Trail - St. Helena to Calistoga	<u>Napa</u>	<u>NVTA</u>	<u>\$711,000</u>	
Napa: Vine Trail - Soscol Ave Corridor	<u>Napa</u>	<u>Napa</u>	<u>\$650,000</u>	
Napa County: Silverado Trail Rehabilitation - Phase L	<u>Napa</u>	Napa County	<u>\$689,000</u>	
Solano County: Suisun Valley Farm-to-Market - Phase 3 Bike Improvements	<u>Solano</u>	Solano Count	\$2,050,000	
Sonoma County: Crocker Bridge Bike/Pedestrian Bridge	<u>Sonoma</u>	Sonoma Cour	\$1,280,000	
Sonoma County: Joe Rodota Trail Bridge Replacement	<u>Sonoma</u>	Sonoma Cour	<u>\$770,000</u>	
7. PRIORITY CONSERVATION AREA (PCA)		TOTAL:	\$8,200,000	\$8,200,000
8. BAY AREA HOUSING INITIATIVES				
Bay Area Preservation Pilot (BAPP) (Funding Exchange)	Regionwide	MTC		\$10,000,000
Local Housing Production Incentive	TBD	TBD	\$30,000,000	
8. BAY AREA HOUSING INITIATIVES		TOTAL:	\$30,000,000	\$10,000,000
OBAG 2 REGIONAL PROGRAMS		TOTAL:	\$476,765,000	\$18,200,000



## Metropolitan Transportation Commission

### Legislation Details (With Text)

File #: 18-0237 Version: 1 Name:

Type: Resolution Status: Consent

File created: 3/22/2018 In control: Programming and Allocations Committee

On agenda: 4/11/2018 Final action:

Title: MTC Resolution No. 4278, Revised. Update FY2017-18 Regional Measure 2 (RM2) Operating and

Marketing Program to redirect \$440,000 in marketing funds.

Sponsors:

Indexes:

Code sections:

Attachments: 6e PAC 2e Reso-4278 RM2 and Marketing Program.pdf

2e Reso-4278 RM2 and Marketing Program.pdf

 Date
 Ver.
 Action By
 Action
 Result

 4/11/2018
 1
 Programming and Allocations

Committee

Subject:

MTC Resolution No. 4278, Revised. Update FY2017-18 Regional Measure 2 (RM2) Operating and

Marketing Program to redirect \$440,000 in marketing funds.

Presenter:

Cheryl Chi

**Recommended Action:** 

Commission Approval

### **COMMISSION AGENDA ITEM 6e**

	Metropolitan Transportation Commission Programming and Allocations Committee
April 11, 2018	Item Number 2e Resolution No. 4278, Revised
Subject:	Update FY2017-18 Regional Measure 2 (RM2) Operating and Marketing Program to redirect \$260,000 in marketing funds.
Background:	Some RM2 marketing funds are available for programming due to cost savings by both the Clipper® and 511 Programs, of approximately \$390,000.
	Staff now proposes to redirect some of the funding available in the RM2 marketing program to other key initiatives that have new or increased

marketing program to other key initiatives that have new or increased marketing needs as follows:

- \$200,000 to the Seamless Transit Map project to help advance the creation of consistent and integrated wayfinding across the region.
- \$35,000 to support Bike to Work month activities and public information due to the loss of a major sponsor.
- \$25,000 to AC Transit to update and distribute the Late Night Transit Map.

A small balance remains in the program that could be used for other eligible, urgent priorities this fiscal year.

**Issues:** None

Refer MTC Resolution No. 4278, Revised to the Commission for **Recommendation:** 

approval.

**Attachments:** MTC Resolution No. 4278, Revised

J:\SECTION\ALLSTAFF\Resolution\TEMP-RES\MTC\April PAC\tmp-4278.docx

Date: June 28, 2017

W.I.: 1255 Referred by: PAC

Revised: 07/26/17-C

04/25/18-C

### **ABSTRACT**

Resolution No. 4278, Revised

This resolution adopts the Regional Measure 2 (RM2) Operating Assistance Program for FY2017-18.

This resolution was revised on July 26, 2017 to include programming for Clipper Operations and Transbay Transit Center as a result of the public hearing to add the two projects.

This resolution was revised on April 25, 2018 to redirect \$255,000 in marketing funds to other eligible projects.

Further discussion of this action is contained in the Programming and Allocations Committee Summary Sheet dated June 14, 2017, July 13, 2017, and April 11, 2018.

Date: June 28, 2017

W.I.: 1255 Referred by: PAC

### RE: Adoption of FY2017-18 RM2 Operating Assistance Program

### METROPOLITAN TRANSPORTATION COMMISSION RESOLUTION NO. 4278

WHEREAS, the Metropolitan Transportation Commission (MTC) is the regional transportation planning agency for the San Francisco Bay Area pursuant to California Government Code § 66500 et seq.; and

WHEREAS, Streets and Highways Code Sections 30950 *et seq*. created the Bay Area Toll Authority ("BATA"), which is a public instrumentality governed by the same board as that governing MTC; and

WHEREAS, on March 2, 2004, voters approved Regional Measure 2, which increased the toll for all vehicles on the seven State-owned toll bridges in the San Francisco Bay Area by \$1.00, with this extra dollar funding various transportation projects within the region that have been determined to reduce congestion or to make improvements to travel in the toll bridge corridors, as identified in SB 916 (Chapter 715, Statutes of 2004), commonly referred as Regional Measure 2 ("RM2"); and

WHEREAS, RM2 establishes the Regional Traffic Relief Plan and identifies specific projects eligible to receive RM2 funding for operating assistance as identified in Section 30914(d) of the California Streets and Highways Code; and

WHEREAS, BATA shall fund the projects of the Regional Traffic Relief Plan by bonding or transfers to MTC; and

WHEREAS, RM2 assigns administrative duties and responsibilities for the implementation of the Regional Traffic Relief Plan to MTC; and

WHEREAS, MTC has developed guidelines for the programming and use of the RM2 funds for operating support of transit projects, and

WHEREAS, these guidelines state that MTC will adopt a project specific budget for RM2 operating funds prior to the beginning of each fiscal year, now, therefore be it

WHEREAS, these guidelines state that MTC will adopt a project specific budget for RM2 operating funds prior to the beginning of each fiscal year, now, therefore be it

RESOLVED, that MTC adopts a program that establishes RM2 operating subsidy amounts for FY2017-18, as outlined in Attachment A and incorporated herewith as though set forth at length; and, be it further

<u>RESOLVED</u>, that the Executive Director is authorized to make programming changes to Attachment A, up to \$100,000 for each project, in consultation with the affected sponsor.

METROPOLITAN TRANSPORTATION COMMISSION

Jake Mackenzie, Chair

The above resolution was entered into by the Metropolitan Transportation Commission at a regular meeting of the Commission held in San Francisco, California on June 28, 2017.

Date: June 28, 2017 W.I.: 1255 Referred by: PAC Revised: 07/26/17-C 04/25/18-C

Attachment A

MTC Resolution No. 4278

Page 1 of 2

FY 2017-18 RM-2 Operating Assistance Program -- Streets and Highways Code 30914(d)

Project #	Project Name	Sponsor	Route	Programmed (1,2)	Notes
1	Richmond Bridge Express	Golden Gate Transit	Route 40	2,130,612	
	Bus	Golden Gate Transit	Route 40 Express Service Pilot	343,113	
			Tota	al 2,473,725	
2	Napa VINE Service	NCTPA	Route 29	426,400	
			Tota	al 426,400	
3	Express Bus North	SolTrans	Route 78	731,700	
	•	SolTrans	Route 80	578,000	
		SolTrans	Route 85	201,741	
		ECCTA	Route 300	531,835	
		Fairfield/Suisun Transit	Route 40	433,100	
		Fairfield/Suisun Transit	Route 90	636,600	
		Golden Gate Transit	Route 72x	101,264	
		Golden Gate Transit	Route 101	195,339	
		WestCat	Route JPX	249,294	
		SolTrans	Route 82 Pilot	30,000	
		Solano TA	TBD	61,734	
			Tota	· ·	
4	Express Bus South	AC Transit	Route F	890,865	
•	1	AC Transit	Route LA	146,761	
		AC Transit	Route NL/BA	2,678,379	
		AC Transit	Route NX1	91,779	
		AC Transit	Route NX2	88,191	
		AC Transit	Route O	779,077	
		AC Transit	Route P	385,034	
		AC Transit	Route U - Dumbarton Corridor	311,238	
		AC Transit	Route W	56,580	
		CCCTA	Route 96X	145,339	
		WestCat	Hercules LYNX/JX	819,550	
		WestCat	Bay Bridge Forward Service Start-up	100,000	
		LAVTA	Rapid	580,836	
		LIIVIII	Tot	·	
5	Dumbarton Bus (3)	AC Transit	Routes DB	1,432,828	
	(-)	AC Transit	Route DB1	1,534,148	
			Tot		
6	Ferry Service	WETA	Alameda Harbor Bay	900,800	
	,	WETA	Alameda/Oakland	5,123,400	
		WETA	Vallejo	6,353,000	
		WETA	South San Francisco	2,922,800	
		WETA	Bay Bridge Forward Service Expansion	1,200,000	
			Tot		
7	Owl Service	AC Transit	Route 800	665,771	
		AC Transit	Route 801	667,852	
		MUNI	Route 14	187,501	
		SamTrans	Route 397	305,876	
		AC Transit	Route 800 Service Enhancements	227,000	
		AC Hunsit	Total		
8	MUNI Metro 3rd Street	SF MUNI	Metro 3rd Street extension	2,500,000	
9	AC Transit Rapid Bus	AC Transit	Enhanced Bus Service in the Berkeley/	2,500,000	
	Corridor	AC Hunsit	Oakland/San Leandro Corridor	3,000,000	
11	WETA planning	WETA	Planning and operations	3,000,000	
12	Clipper	MTC	Operations	2,000,000	
13	Transbay Transit Center	TJPA	Terminal Operations		
13	Transpay Transit Center	1 J1 /1	Grand Tot	3,000,000 (a) 48,745,338	

Grand Total

48,745,338

#### RM2 Marketing Assistance Program (4)

Project Name	Operator	Description	Programmed (4)	Notes
Clipper®	MTC	Public Information and Marketing	2,475,000	
			2,700,000	
511 Real Time Transit	MTC	Public Information and Marketing	35,000	
			200,000	
Seamless Transit Map	MTC	Public Information	470,000	
			<del>270,000</del>	
Wayfinding	MTC	Public Information	40,000	
The Hub Regional Resource	MTC	Center Operations	100,000	
Center				
AC Transit Services	AC Transit	Public Information and Marketing	500,000	
Late Night Map	AC Transit	Public Information	25,000	
Bike to Work	MTC	Public Information and Marketing	35,000	
New or Expanded Transit	TBD	Public Information and Marketing	180,000	
Services			50,00	
		Grand Total	3,860,000	

Notes:

- The amounts listed reflect the RM-2 base subsidy, with certain projects subject to a 1.5% annual escalation rate through FY2015-16. Escalation was suspended starting in FY2008-09 until BATA RM2 receipts surpass the amounts budgeted to fund the legislative operating projects. Escalation was restored in FY2015-16 for eligible projects.
- 2. Amounts shown are subject to approval of the FY 2017-18 BATA Budget.
- 3. The funding for Route DB1 is consistent with the cost to provide full-day service for one fiscal year. Future funding levels are contingent upon successful performance of all-day service, i.e., satisfactory cost/passenger ratio.
- Marketing assistance programs are funded with RM2 toll revenue receipts pursuant to Streets and Highways Code 30914(f) and are outside of the 38% limit on operating funding as described in Streets and Highways Code 30914(d).



## Metropolitan Transportation Commission

### Legislation Details (With Text)

File #: 18-0220 Version: 1 Name:

Type: Resolution Status: Consent

File created: 3/9/2018 In control: Programming and Allocations Committee

On agenda: 4/11/2018 Final action:

Title: MTC Resolution No. 4308, Revised. Revisions of MTC's 2018 Regional Transportation Improvement

Program (RTIP) Program of Projects.

Sponsors:

Indexes:

Code sections:

Attachments: 6f PAC 2d Reso-4308 RTIP Program Project Revisions.pdf

2d Reso-4308 RTIP Program Project Revisions.pdf

DateVer.Action ByActionResult4/11/20181Programming and Allocations

Committee

Subject:

MTC Resolution No. 4308, Revised. Revisions of MTC's 2018 Regional Transportation Improvement Program (RTIP) Program of Projects.

Presenter:

Kenneth Kao

### **Recommended Action:**

**Commission Approval** 

## **Metropolitan Transportation Commission Programming and Allocations Committee**

April 11, 2018 Agenda Item 2d

MTC Resolution No. 4308, Revised

**Subject:** Revision of MTC's 2018 Regional Transportation Improvement Program

(RTIP) Program of Projects.

**Background:** The 2018 RTIP is MTC's proposal for spending funding available to the

region as part of the State Transportation Improvement Program (STIP). MTC is responsible for developing the region's funding priorities for the RTIP, and for submitting the proposed projects to the California Transportation Commission (CTC) for adoption into the STIP. Resolution No. 4308 established MTC's policies, procedures, criteria, schedule, and funding targets for the 2018 RTIP, and included the program of projects approved by the CTC. The 2018 STIP includes \$291 million in new

programming capacity for the Bay Area and covers the fiscal years 2018-19

through 2022-23.

### 2018 STIP Revisions

CTC adopted the 2018 STIP on March 21, 2018. The adopted 2018 STIP included many delays to projects requested for programming in the first two years. This affected projects in Alameda, Contra Costa, Napa, San Mateo, Santa Clara, and Solano. In addition, a few projects were withdrawn by project sponsors. The full list of revisions are detailed in Attachment 1. The attached update to Resolution No. 4308, Revised, reflects these changes which were all approved by the CTC.

Many of the projects delayed have also requested funding in SB 1 competitive programs, including for the I-680/SR-4 Interchange project in Contra Costa County (Local Partnership Program – Competitive), US-101 Express Lanes in San Mateo County (Solution for Congested Corridors), and the I-80/680/12 Interchange project in Solano County (Trade Corridor Enhancement Program). CTC staff indicated that STIP programming will be adjusted to align with SB1 competitive program funding if successful.

#### **Board of Equalization Four Cent Excise Tax Increase**

The Board of Equalization (BOE) failed to act on the four cent Gas Excise Tax increase at its last meeting in February, which is called for under the gas tax swap. A four cent excise tax equates to a \$271 million reduction to the STIP. However, CTC's STIP Fund Estimate only assumed a two cent gas excise tax increase for this year, meaning the effect on FY 18-19 of the STIP is only about \$157 million. Depending on next fiscal year's allocation capacity, CTC may withhold certain pre-construction allocations, but they took no immediate action at this month's meeting.

**Issues:** None.

**Recommendation:** Refer MTC Resolution No. 4308, Revised to the Commission for approval.

**Attachments:** Attachment 1: Summary of 2018 RTIP Adjustments

MTC Resolution No. 4308, Revised – Attachment B – Program of Projects

## **Summary of 2018 RTIP Adjustments**

County	Agency	Project	Adjusted Amount \$1,000s	Phases	Description of Change
Alameda	AC Transit	AC Transit Bus Rapid Transit Project	(\$13,125)	CON	Project withdrawn by AC Transit due to pending supplemental funds request
Alameda	ACTC	SR 84/I-680 Widening and I/C Imps.	\$0	CON	Funds advanced one year to FY 2019-20
Alameda	ACTC	I-80 Gilman I/C Reconstruction and Access Imps.	\$0	CON	Funds delayed two years to FY 2020-21
Contra Costa	CCTA	I-80/San Pablo Dam Rd Interchange (Ph. 2)	\$0	ROW	Funds delayed two years to FY 2021-22
Contra Costa	CCTA	I-680/SR4 Interchange Improvements – Phase 3	\$0	CON	Funds delayed one year to FY 2019-20
Contra Costa	CCTA	SR4 Operational Improvements	\$0	PS&E	CTC Programmed available capacity instead of APDE share
Napa	Caltrans	Soscol Junction	\$0	ROW/CON	Project split to properly reflect project sponsor by phase
Napa	NVTA	Soscol Junction	\$0	PS&E	Project split to properly reflect project sponsor by phase
Napa	American Canyon	Devlin Road and Vine Trail Extension	\$0	CON	Funds delayed two years to FY 2020-21
Napa/Solano	Napa Co.	Silverado Trail Repaving Phase L	\$0	CON	Funds delayed one year to FY 2020-21
San Francisco	SFMTA	2020 Restoration of SFMTA Light Rail Lines	(\$5,500)	CON	Project withdrawn by SFMTA due to scope refinement
San Francisco	SFMTA	2021 Restoration of SFMTA Light Rail Lines	(\$8,252)	CON	Project withdrawn by SFMTA due to scope refinement
San Francisco	SFMTA	Restoration of SFMTA Light Rail Lines: Axle Counters	\$13,752	CON	Project replaces above projects
San Mateo	SM C/CAG	US 101 Managed Lane Project	\$0	ROW/CON	Construction phase delayed one year to FY 2020-21
San Mateo	Redwood City	US 101/Woodside Road Interchange Imp. Project	\$0	ROW	Funds delayed three years to FY 2021-22
San Mateo	SM C/CAG	ITS Imps. in Daly City, Brisbane, and Colma	\$0	ENV/PS&E	Project split to properly reflect project sponsor by phase
San Mateo	Daly/Brisbane/ Colma	ITS Imps. in Daly City, Brisbane, and Colma	\$0	CON	Project split to properly reflect project sponsor by phase
Santa Clara	VTA	I-680 Soundwall from Capitol to Mueller	\$0	ROW/CON	Funds delayed one year to FY 2019-22 and 2020-21
Santa Clara	VTA	US 101 Express Lanes - Phase 3	\$0	ROW/CON	CON funds delayed one year to FY 2019-20
Santa Clara	VTA	US 101 Express Lanes - Phase 4-Civil	\$0	ROW/CON	Project split to properly reflect project phases
Santa Clara	VTA	US 101 Express Lanes - Phase 4-ETS	\$0	PS&E	Project split to properly reflect project phases
Solano	STA	SR 37 Project/Mare Island Interchange Project	(\$5,000)	ENV	Project withdrawn by STA due to delayed PSR
		Total	(\$18,125)		

Date: October 25, 2017

W.I.: 1515 Referred by: PAC

Revised: 12/20/17-C

04/25/18-C

### **ABSTRACT**

### Resolution No. 4308, Revised

This resolution adopts the policies, procedures, project selection criteria, and program of projects for the 2018 Regional Transportation Improvement Program (RTIP) for the San Francisco Bay Area, for submission to the California Transportation Commission (CTC), consistent with the provisions of Senate Bill 45 (Chapter 622, Statutes 1997).

Attachment A – Policies, Procedures and Project Selection Criteria for the 2018 RTIP (with

appendices)

Attachment B - 2018 RTIP Program of Projects

Attachment C - STIP Amendment / Extension Rules and Procedures

This resolution was revised by Commission Action on December 20, 2017 to update Attachment B - 2018 RTIP Program of Projects with the final project listing.

This resolution was revised by Commission Action on April 25, 2018 to update Attachment B – 2018 RTIP Program of Projects with the final project listing as approved by the California Transportation Commission.

Further discussion of these actions is contained in the Summary Sheet to the MTC Programming and Allocations Committee dated October 11, 2017, December 13, 2017, and April 11, 2018.

Date: October 25, 2017

W.I.: 1515 Referred by: PAC

RE: Adoption of 2018 Regional Transportation Improvement Program (RTIP)
Program Policies, Procedures, Project Selection Criteria, and Program of Projects

## METROPOLITAN TRANSPORTATION COMMISSION RESOLUTION NO. 4308

WHEREAS, the Metropolitan Transportation Commission (MTC) is the regional transportation planning agency for the San Francisco Bay Area pursuant to Government Code Section 66500 *et seq.*; and

WHEREAS, MTC has adopted and periodically revises, pursuant to Government Code Sections 66508 and 65080, a Regional Transportation Plan (RTP); and

WHEREAS, MTC shares responsibility with the Association of Bay Area Governments (ABAG) for developing and implementing a Sustainable Communities Strategy (SCS) that integrates transportation, land use, and housing to meet greenhouse gas (GHG) reduction goals (Government Code Section 65080(b) 2(B)).

WHEREAS, MTC adopts, pursuant to Government Code Section 65082, a Regional Transportation Improvement Program (RTIP) when additional State Transportation Improvement Program funding is available, that is submitted, pursuant to Government Code Section 14527, to the California Transportation Commission (CTC) and the California Department of Transportation (Caltrans); and

WHEREAS, MTC has developed, in cooperation with Caltrans, operators of publicly owned mass transportation services, congestion management agencies, countywide transportation planning agencies, and local governments, policies, procedures and project selection criteria to be used in the development of the 2018 RTIP, and a five-year program for the funding made available for highways, roadways and state-funded mass transit guideways and other transit capital improvement projects, to include projects programmed in fiscal years 2018-19 through 2022-23; and

WHEREAS, using the process and criteria set forth in the Attachments to this resolution, attached hereto as though set forth at length, a set of capital priorities for the 2018 Regional Transportation Improvement Program (RTIP) was developed; and

WHEREAS, the 2018 RTIP has been developed consistent with the policies and procedures outlined in this resolution, and with the STIP Guidelines adopted by the CTC on August 16, 2017; and

WHEREAS, the 2018 RTIP will be subject to public review and comment; now, therefore, be it

<u>RESOLVED</u>, that MTC approves the process and criteria to be used in the evaluation of candidate projects for inclusion in the 2018 RTIP, as set forth in Attachment A of this resolution, and be it further

<u>RESOLVED</u>, that MTC adopts the 2018 RTIP Program of Projects, attached hereto as Attachment B and incorporated herein as though set forth at length, and finds it consistent with the RTP; and, be it further

<u>RESOLVED</u>, that MTC approves the STIP Amendment / Extension Rules and Procedures to be used in processing STIP amendment and extension requests, as set forth in Attachment C of this resolution, and be it further

<u>RESOLVED</u>, that the Executive Director may make adjustments to Attachment B in consultation with the respective Congestion Management Agency (CMA) or County Transportation Planning Agency, to respond to direction from the California Transportation Commission and/or the California Department of Transportation; and, be it further

<u>RESOLVED</u>, that MTC's adoption of the programs and projects in the 2018 RTIP is for planning purposes only, with each project still subject to MTC's project review and application approval pursuant to MTC Resolution Nos. 3115 and 3757; and, be it further

<u>RESOLVED</u>, that the Executive Director shall forward a copy of this resolution, and such other information as may be required to the CTC, Caltrans, and to such other agencies as may be appropriate.

### METROPOLITAN TRANSPORTATION COMMISSION

Jake Mackenzie, Chair

The above resolution was entered into by the Metropolitan Transportation Commission at a regular meeting of the Commission held in San Francisco, California, on October 25, 2017.

Date: December 20, 2017 Attachment B MTC Resolution No. 4308, Revised Revised: 04/25/18-C

## MTC 2018 Regional Transportation Improvement Program

### 2018 RTIP

April 25, 2018 (all numbers in thousands)

				2018 RTIP		2018 RTIP F	unding by Fi	scal Year		Outside
County	Agency	PPNO	Project	Total	18-19	19-20	20-21	21-22	22-23	RTIP
Alameda Coun	ty Shares									
Alameda	BART	2010C	19th Street BART Station Modernization	3,726	3,726	0	0	0	0	0
Alameda	MTC	2100	Planning, programming, and monitoring	606	140	0	150	155	161	0
Alameda	ACTC	2179	Planning, programming, and monitoring	2,100	565	0	1,535	0	0	0
Alameda	ACTC		SR 84/I-680 Widening and I/C Imps.	11,114	0	11,114	0	0	0	0
Alameda	ACTC	2323	I-80 Gilman I/C Reconstruction and Access Imps.	25,784	0	0	25,784	0	0	0
Alameda	MTC		MTC Transportation Incentive Program	0	0	0	0	0	0	5,063
			Alameda County Total	43,330	4,431	11,114	27,469	155	161	5,063
Contra Costa C	ounty Shares									
Contra Costa	CCTA	222E	I-680 SB HOV Gap Closure (N. Main-Livorna)	15,557	15,557	0	0	0	0	0
Contra Costa	CCTA	242K	I-80/San Pablo Dam Rd Interchange (Ph. 2)	9,200	0	0	0	9,200	0	0
Contra Costa	CCTA	298E	I-680/SR4 Interchange Improvements – Phase 3	18,800	0	18,800	0	0	0	0
Contra Costa	BART	2010B	Walnut Creek BART TOD Intermodal Project	5,300	0	5,300	0	0	0	0
Contra Costa	BART	2010C1	Concord BART Station Modernization	13,000	3,500	0	9,500	0	0	0
Contra Costa	CCTA	20110	Planning, programming, and monitoring	1,521	454	0	355	356	356	0
Contra Costa	MTC	2118	Planning, programming, and monitoring	393	91	0	97	101	104	0
Contra Costa	CCTA	2025H	I-80/Central Avenue - Local Road Improvement	7,773	0	0	5,900	1,873	0	0
Contra Costa	CCTA	2025J	Kirker Pass Rd NB Truck Climbing Lane	2,650	2,650	0	0	0	0	0
Contra Costa	CCTA	new	SR4 Operational Improvements	7,500	0	0	0	7,500	0	0
Contra Costa	MTC		MTC Transportation Incentive Program	0	0	0	0	0	0	31,090
			Contra Costa Total	81,694	22,252	24,100	15,852	19,030	460	31,090
Marin County S	Shares									
Marin	TAM		Planning, programming, and monitoring	287	0	0	287	0	0	0
Marin	MTC	2127	Planning, programming, and monitoring	113	26	0	28	29	30	0
Marin	MTC	•	MTC Transportation Incentive Program	0	0	0	0	0	0	571
	_		Marin County Total	400	26	-	315	29	30	571

Page 1 of 3 Date Printed: 4/4/2018

Date: December 20, 2017 Attachment B MTC Resolution No. 4308, Revised Revised: 04/25/18-C

### MTC 2018 Regional Transportation Improvement Program

#### 2018 RTIP

April 25, 2018 (all numbers in thousands)

				2018 RTIP		2018 RTIP F	unding by Fi	scal Year		Outside
County	Agency	PPNO	Project	Total	18-19	19-20	20-21	21-22	22-23	RTIP
Napa County Sh	nares									
Napa	Caltrans	0376	Soscol Junction	3,719	0	600	0	3,119	0	6,100
Napa	NVTA	0376	Soscol Junction	3,000	0	3,000	0	0	0	0
Napa	NVTA	1003E	Planning, programming, and monitoring	193	0	0	65	64	64	0
Napa	MTC	2130	Planning, programming, and monitoring	69	16	0	17	18	18	0
Napa	American Cyn	2130D	Devlin Road and Vine Trail Extension	4,151	0	0	4,151	0	0	0
Napa	Calistoga	2130M	Petrified Forest Rd and SR-128, Intersection Improvements	-50	0	0	0	0	0	0
Napa	Calistoga	2130M	Petrified Forest Rd and SR-128, Intersection Improvements	475	0	475	0	0	0	0
Napa	Yountville	2130N	Hopper Creek Pedestrian Path (Oak Cir - Mission)	500	0	500	0	0	0	0
Napa	City of Napa	new	Silverado Five- Way Intersection Improvements	1,153	0	0	0	1,153	0	0
Napa	County of Napa	new	Silverado Trail Repaving Phase L	98	0	0	98	0	0	0
Napa	MTC		MTC Transportation Incentive Program	0	0	0	0	0	0	376
			Napa County Total	13,308	16	4,575	4,331	4,354	82	6,476
San Francisco (	County Shares									
San Francisco	SFCTA	2007	Planning, programming, and monitoring	778	0	0	260	259	259	0
San Francisco	MTC	2131	Planning, programming, and monitoring	308	71	0	76	79	82	0
San Francisco	SFMTA	2137	Restoration of SFMTA Light Rail Lines: Axle Counters	13,752	0	0	13,752	0	0	0
San Francisco	MTC		MTC Transportation Incentive Program	0	0	0	0	0	0	1,548
			San Francisco County Total	14,838	71	-	14,088	338	341	1,548
San Mateo Coul	nty Shares									
San Mateo	SM C/CAG	668D	SR 92/US 101 Interchange Imps Phase 2	5,628	0	2,411	3,217	0	0	0
San Mateo	Caltrans	690A	US-101 Willow Rd I/C Reconst. (AB3090 Reimbursement)	8,000	0	4,000	4,000	0	0	0
San Mateo	MTC	2140	Planning, programming, and monitoring	320	74	0	79	82	85	0
San Mateo	SM C/CAG		Planning, programming, and monitoring	1,125	338	0	263	262	262	0
San Mateo	Caltrans		Countywide ITS Imps San Mateo County	4,298	240	4,058	0	0	0	0
San Mateo	SM C/CAG	new	US 101 Managed Lane Project	33,500	16,000	0	17,500	0	0	0
San Mateo	Redwood City		US 101/Woodside Road Interchange Imp. Project	8,000	0	0	0	8,000	0	0
San Mateo	S. San Francisco	new	US 101 Produce Avenue Interchange - Imps.	5,000	0	0	5,000	0	0	0
San Mateo	SM C/CAG	new	ITS Imps. in Daly City, Brisbane, and Colma	1,600	600	0	0	1,000	0	0
San Mateo	Daly/Brisbane/C	new	ITS Imps. in Daly City, Brisbane, and Colma	6,900	0	0	0	0	6,900	0
San Mateo	MTC		MTC Transportation Incentive Program	0	0	0	0	0	0	1,598
			San Mateo County Total	74,371	17,252	10,469	30,059	9,344	7,247	1,598

Page 2 of 3 Date Printed: 4/4/2018

Date: December 20, 2017 Attachment B MTC Resolution No. 4308, Revised Revised: 04/25/18-C

## MTC 2018 Regional Transportation Improvement Program

#### 2018 RTIP

April 25, 2018 (all numbers in thousands)

				2018 RTIP		2018 RTIP F	unding by F	iscal Year		Outside
County	Agency	PPNO	Project	Total	18-19	19-20	20-21	21-22	22-23	RTIP
Santa Clara C	ounty Shares									
Santa Clara	VTA	503J	I-280 Soundwalls at Bird Ave. in San Jose	7,000	0	833	929	456	4,782	0
Santa Clara	VTA	521C	I-680 Soundwall from Capitol to Mueller	3,630	0	355	3,275	0	0	0
Santa Clara	MTC	2144	Planning, programming, and monitoring	707	163	0	175	181	188	0
Santa Clara	BART	2147E	BART Phase 2: Extension to Downtown San Jose/Santa Clara	29,702	0	0	0	29,702	0	0
Santa Clara	SCVTA	2255	Planning, programming, and monitoring	2,607	783	0	912	912	0	0
Santa Clara	San Jose	new	San Jose West San Carlos Urban Village Streetscape Imps.	4,350	0	0	0	4,350	0	0
Santa Clara	VTA	new	US 101 Express Lanes - Phase 3	14,268	368	13,900	0	0	0	0
Santa Clara	VTA	new	US 101 Express Lanes - Phase 4-Civil	2,900	600	2,300	0	0	0	0
Santa Clara	VTA	new	US 101 Express Lanes - Phase 4-ETS	8,600	0	8,600	0	0	0	0
Santa Clara	VTA	new	US 101 Express Lanes - Phase 5-ETS	10,188	0	10,188	0	0	0	0
Santa Clara	MTC		MTC Transportation Incentive Program	0	0	0	0	0	0	3,632
			Santa Clara County Total	83,952	1,914	36,176	5,291	35,601	4,970	3,632
Solano Count	y Shares									
Solano	MTC	2152	Planning, programming, and monitoring	186	43	0	46	48	49	0
Solano	STA	2263	Planning, programming, and monitoring	681	204	0	159	159	159	0
Solano	Solano TA	5301L	I-80/I-680/SR12 I/C - Package 2A	9,000	0	9,000	0	0	0	0
Solano	Vacaville	5301V	Jepson Pkwy (Leisure Town from Commerce to Orange)	9,296	0	0	9,296	0	0	0
Napa	County of Napa	new	Silverado Trail Repaving Phase L	98	0	0	98	0	0	0
Solano	Solano TA	new	SR 12/Church Rd	1,939	0	0	1,939	0	0	0
Solano	MTC		MTC Transportation Incentive Program	0	0	0	0	0	0	945
			Solano County Total	21,200	247	9,000	11,538	207	208	945
Sonoma Cour	ty Shares									
Sonoma	MTC	2156	Planning, programming, and monitoring	223	52	0	55	57	59	0
Sonoma	STA		Planning, programming, and monitoring	591	0	0	197	197	197	0
Sonoma	MTC		MTC Transportation Incentive Program	0	0	0	0	0	0	1,177
			Sonoma County Total	814	52	-	252	254	256	1,177
		2040 DT	D. Total Day Avec	222.007	40.004	05.424	400 405	CO 242	40.755	F2 400
		2010 K I I	P Total - Bay Area	333,907	46,261	95,434	109,195	69,312	13,755	52,100

Note: Detail on project programming by year and phase was submitted to CTC

J:\SECTION\ALLSTAFF\Resolution\TEMP-RES\MTC\RES-4308\_2018RTIP\[tmp-4308\_B\_Program of Projects.xlsx]MTC 2018-04

Page 3 of 3 Date Printed: 4/4/2018



#### Metropolitan Transportation Commission

#### Legislation Details (With Text)

Version: 1 File #: 18-0215 Name:

Type: Resolution Status: Commission Approval File created: 3/8/2018 In control: Administration Committee

On agenda: 4/11/2018 Final action:

Title: MTC Resolution No. 4329 - FY 2018-19 Overall Work Program (OWP), Planning Certification, and

Authorization for Execution of Agreements for Federal and State Planning Grants

A request for approval of the FY 2018-19 OWP, which guides the collaborative metropolitan transportation planning process involving MTC, ABAG, Caltrans, and other local transportation partners and for authorization to enter into agreements for transportation planning funds.

Sponsors:

Indexes:

Code sections:

Attachments: 7a Admin 3a Reso-4329 FY2018-19 OWP.pdf

3a Reso-4329 FY2018-19 OWP.pdf

Date	Ver.	Action By	Action	Result
4/11/2018	1	Administration Committee		

4/11/2018 Administration Committee

#### Subject:

MTC Resolution No. 4329 - FY 2018-19 Overall Work Program (OWP), Planning Certification, and Authorization for Execution of Agreements for Federal and State Planning Grants

A request for approval of the FY 2018-19 OWP, which guides the collaborative metropolitan

transportation planning process involving MTC, ABAG, Caltrans, and other local transportation partners and for authorization to enter into agreements for

transportation planning funds.

#### Presenter:

**Brian Mayhew** 

#### **Recommended Action:**

Commission Approval

#### **COMMISSION AGENDA ITEM 7a**



METROPOLITAN
TRANSPORTATION
COMMISSION

Bay Area Metro Center 375 Beale Street San Francisco, CA 94105 TEL 415.778.6700 WEB www.mtc.ca.gov

Agenda Item 3a

#### Memorandum

TO: Administration Committee DATE: April 4, 2018

FR: Executive Director W. I. 1152

RE: MTC Resolution No. 4329 – FY 2018-19 Overall Work Program (OWP), Planning Certification, and Authorization for Execution of Agreements for Federal and State Planning Grants

Staff requests that the Committee refer the OWP (MTC Resolution No. 4329) to the Commission for approval.

#### **Background and Overall Work Program Overview**

The OWP is the principal document governing the budget, allocation, and use of federal and State transportation planning funds in the nine-county San Francisco Bay Area. It is prepared with the Association of Bay Area Governments and California Department of Transportation (Caltrans), which are partners in regional transportation planning activities in the Bay Area. MTC's portion of the OWP includes MTC's unified work program for FY 2018-19, as well as certain activities of MTC's transportation planning partners, including the congestion management agencies (CMAs) and transit operators.

On November 28, 2017, MTC held the annual Metropolitan Planning Organization meeting with FHWA, FTA and Caltrans where attendees discussed the FY 2018-19 Planning Emphasis areas which are the basis for this OWP. These agencies' comments on the draft OWP have been incorporated into the final OWP.

Attached for your review and consideration for referral to the Commission is MTC Resolution No. 4329, which includes the following actions:

- Approves the final Overall Work Program (OWP) for FY 2018-19;
- Authorizes the programming of approximately \$18 million in FY 2018-19 transportation planning funds which also includes estimated FHWA PL, FTA 5303 and SB1 FY 2018-19 carryover funds as follows:

FHWA PL FY'19	\$ 8,142,204
Estimated FHWA PL FY17-18 c/o	2,533,042
FTA 5303 FY'19	3.437.418
Estimated FTA 5303 FY17-18 c/o	616,409
Estimated FTA 5304 FY'18 c/o	741,657
Estimated SP&R FY'18 c/o	220,569
Estimated SB1 c/o and Grant Award	2,804,513
Total	\$ 18,495,812

- Certifies that MTC's planning process will be implemented in accordance with applicable statutes and regulations; and
- Authorizes the Executive Director or his designee to apply for grants and execute
  agreements to secure federal and other funds for transportation planning activities in
  FY 2018-19. These funds are used to support staff and consultant costs for activities
  related to the federal planning emphasis areas and activities managed by the Bay
  Conservation Development Commission and CMAs.

The carryover estimates will not be final until the completion of the audit and reconciliation of final expenditure is sent to Caltrans.

In addition to the transportation planning funds authorized in MTC Resolution No. 4329, a number of grant and project funds are included in the MTC Budget Summary tab of the OWP.

Commission approval is the first step in authorizing the FY 2018-19 expenditure of federal and state funds. Following approval by the Commission, Caltrans will review and approve the OWP budget, which must then be included in the MTC Operating budget for FY 2018-19.

An electronic version of the FY 2018-19 OWP can be reviewed at the following link: https://mtc.ca.gov/sites/default/files/FY2018-19 OWP.pdf.

#### Recommendation

Staff recommends that the Committee refer MTC Resolution No. 4329 to the Commission for approval.

Steve Heminger

SH:es Attachment

J:\COMMITTE\Administration\2018 by Month\04 Apr'2018 Administration Committee\3b\_Reso-4329 FY2018-19\_OWP\_Memo.doc

W.I.: 1152

Referred by: Administration Committee

#### **ABSTRACT**

Resolution No. 4329

This resolution approves MTC's Overall Work Program (OWP) for transportation planning activities in the nine-county San Francisco Bay Area for FY 2018-19, certifies that the planning process of the Metropolitan Transportation Commission is in conformance with the applicable joint metropolitan transportation planning and programming regulations of the U.S. Department of Transportation, and authorizes MTC's Executive Director to apply for and execute agreements with the U.S. Department of Transportation for grants to aid in the financing of the OWP.

Further discussion of the OWP is contained in the Executive Director's memorandum dated April 4, 2018.

W.I.: 1152

Referred by: Administration Committee

Re: Overall Work Program for Fiscal Year 2018-19, Certification of Compliance with Requirements of Federal Metropolitan Transportation Planning and Programming Regulations, and Authorization to Apply for and Execute Agreements for Federal Grants.

#### METROPOLITAN TRANSPORTATION COMMISSION

#### RESOLUTION NO. 4329

WHEREAS, the Metropolitan Transportation Commission (MTC) is the regional transportation planning agency for the San Francisco Bay Area pursuant to Government Code Section 66500 *et seq.*; and

WHEREAS, MTC is also the designated Metropolitan Planning Organization (MPO) for the Bay Area and is charged with carrying out the metropolitan transportation planning and programming process required to maintain the region's eligibility for federal funds for transportation planning, capital improvements, and operations; and

WHEREAS, MTC has articulated goals and objectives for the region's transportation system through its current Regional Transportation Plan (RTP)/Sustainable Communities Strategy (SCS) entitled Plan Bay Area 2040, which was adopted in July 2017; and

WHEREAS, MTC has developed, in cooperation with the State of California and with publicly-owned operators of mass transportation services, a work program for carrying out continuing, comprehensive, and cooperative transportation planning; and

WHEREAS, an Overall Work Program (OWP) for planning activities in the Bay Area for FY 2018-19 has been prepared by MTC, the Association of Bay Area Governments, and the California Department of Transportation; and

WHEREAS, the OWP for Fiscal Year 2018-19 includes MTC's unified work program for the fiscal year to achieve the goals and objectives in MTC's RTP; and

WHEREAS, MTC's Administration Committee has reviewed and recommended adoption of the OWP for FY 2018-19; and

WHEREAS, 23 CFR 450.334 requires that the designated MPO certify each year that the planning process is being conducted in conformance with the applicable requirements; and

WHEREAS, MTC desires to apply for and execute one or more agreements with the United States Department of Transportation (DOT) for a grant(s) to aid in the financing of MTC's unified work program for fiscal year 2018-19; now, therefore, be it

RESOLVED, that MTC does hereby adopt the FY 2018-19 OWP and proposed budget therein, attached hereto as Attachment A to this Resolution and incorporated herein as though set forth at length; and be it further

RESOLVED, that MTC certifies that MTC's planning process is addressing the major issues in the metropolitan area and will be conducted in accordance with 23 CFR 450.334 and the Fixing America's Surface Transportation Act (FAST Act) and applicable requirements that are set forth in Attachment B to this Resolution and incorporated herein as though set forth at length; and be it further

RESOLVED, that MTC's Administration Committee shall monitor, direct, and update the OWP as necessary during Fiscal Year 2018-19 and shall incorporate any amendments into appropriate supplements to the OWP; and be it further

RESOLVED, that the Executive Director or his designee is authorized to apply for and execute any agreements with DOT for grants to aid in the financing of MTC's unified work program included in Attachment A to this Resolution and to execute any subsequent amendments to such agreement(s) consistent with Attachment C to this Resolution; and be it further

RESOLVED, that the Executive Director or his designee is authorized to execute and file with such application assurances or other documentation requested by

DOT of MTC's compliance with applicable federal statutory and regulatory requirements; and be it further

<u>RESOLVED</u>, that the Executive Director or his designee is authorized to make administrative changes to the grant application(s) so long as such changes do not affect the total amount of the grant or scope of work.

METROPOLITAN TRANSPORTATION COMMISSION
Jake Mackenzie, Chair

The above resolution was entered into by the Metropolitan Transportation Commission at a regular meeting of the Commission held in San Francisco, California on April 25, 2018

W.I.: 1152 Referred by: Admin

> Attachment A Resolution No. 4329 Page 1 of 1

Attachment A is the FY 2018-19 Overall Work Program for Planning Activities in the San Francisco Bay Area. Copies are on file at the MTC library.

W.I.: 1152

Referred by: Administration Committee

Attachment B Resolution No. 4329 Page 1 of 1

In accordance with 23 CFR 450.334 and 450.218, and the Fixing America's Surface Transportation Act (the "FAST Act"), Metropolitan Transportation Commission ("MTC"), the Metropolitan Planning Organization for the San Francisco Bay Area, hereby certifies that the transportation planning process is addressing the major issues in the metropolitan planning area, and is being conducted in accordance with all applicable requirements, including:

- (1) 23 U.S.C. 134 and 135, 49 U.S.C. 5303 and 5304, and Part 450 of Subchapter E of Chapter 1 of Title 23 of the Code of Federal Regulations;
- (2) In nonattainment and maintenance areas, sections 174 and 176 (c) and (d) of the Clean Air Act, as amended (42 U.S.C. 7504, 7506 (c) and (d)) and 40 CFR part 93;
- (3) Title VI of the Civil Rights Act of 1964, as amended (42 U.S.C. 2000d–1) and 49 CFR part 21;
- (4) 49 U.S.C. 5332, prohibiting discrimination on the basis of race, color, creed, national origin, sex, or age in employment or business opportunity;
- (5) Section 1101(b) of the FAST Act (Pub.L. 114-94) and 49 CFR part 26 regarding the involvement of disadvantaged business enterprises in USDOT funded projects;
- (6) 23 CFR part 230, regarding the implementation of an equal employment opportunity program on Federal and Federal-aid highway construction contracts;
- (7) The provisions of the Americans with Disabilities Act of 1990 (42 U.S.C. 12101 et seq.) and 49 CFR parts 27, 37, and 38;
- (8) The Older Americans Act, as amended (42 U.S.C. 6101), prohibiting discrimination on the basis of age in programs or activities receiving Federal financial assistance;
- (9) Section 324 of title 23 U.S.C. regarding the prohibition of discrimination based on gender; and
- (10) Section 504 of the Rehabilitation Act of 1973 (29 U.S.C. 794) and 49 CFR part 27 regarding discrimination against individuals with disabilities.

W.I.: 1152 Referred by: Admin

Attachment C Resolution No. 4329 Page 1 of 1

Attachment C includes all amendments and supplements to the FY 2018-19 Overall Work Program for Planning Activities in the San Francisco Bay Area. Copies are on file at the MTC offices.





#### Legislation Details (With Text)

File #: 18-0184 Version: 1 Name:

Type: Senate Bill Status: Commission Approval File created: 3/8/2018 In control: Legislation Committee

On agenda: 4/13/2018 Final action:

Title: Senate Bill 957 (Lara): High-Occupancy Vehicle (HOV) Lanes- Clean Air Vehicle Access for Low-

Income Registered Owners

Clean Air Vehicle Decal Program: Exception from time limit.

Sponsors:

Indexes:

**Code sections:** 

Attachments: 8a Leg 3b SB957 CAV Oppose.pdf

3b SB 957 CAV Oppose.pdf

Date	Ver.	Action By	Action	Result

4/13/2018 1 Legislation Committee

#### Subject:

Senate Bill 957 (Lara): High-Occupancy Vehicle (HOV) Lanes- Clean Air Vehicle Access for Low-Income Registered Owners

Clean Air Vehicle Decal Program: Exception from time limit.

#### Presenter:

Rebecca Long

#### **Recommended Action:**

Oppose / Commission Approval

#### Attachments:

#### **COMMISSION AGENDA ITEM 8a**



METROPOLITAN
TRANSPORTATION
COMMISSION

Bay Area Metro Center 375 Beale Street San Francisco, CA 94105 TEL 415.778.6700 WEB www.mtc.ca.gov

Agenda Item 3b

#### Memorandum

TO: Legislation Committee DATE: April 6, 2018

FR: Executive Director

RE: Senate Bill 957 (Lara): High-Occupancy Vehicle (HOV) Lanes- Clean Air Vehicle Access for Low-Income Registered Owners

#### **Background**

SB 957 (Lara) would allow a person with a household income at or below 80% of the statewide median income, or who is eligible for low-income housing financial assistance, to renew a Clean Air Vehicle (CAV) decal without limitation, granting a qualifying vehicle owner access to HOV lanes without the required number of occupants for as long as they own the vehicle. According to the author, the goal of SB 957 is to expand access to clean vehicles for low-income households. However, the bill does nothing to make such vehicles more affordable. Instead, it simply makes them more attractive by eliminating the time limit to access HOV lanes as a single-occupant vehicle (SOV) for qualifying CAV owners. While this may marginally increase the uptake of CAVs among lower-income consumers as they weigh the price tag of the vehicle against future time savings in HOV lanes, it seems unlikely to significantly accelerate the share of CAVs in the state's vehicle fleet since it doesn't make the vehicles more affordable.

Staff is concerned that this bill would undermine legislation enacted just last year – AB 544 (Bloom) – which sought to balance the goal of incentivizing CAV purchases against the need to limit the number of SOVs using the state's HOV lanes in order to retain a time-savings advantage for carpools, vanpools and bus riders. Given the poor performance of the state's HOV lanes – prompting MTC to pursue legislation to enhance HOV enforcement this year – the Legislature should reject any proposals to further expand SOV access to the lanes.

**Recommendation**: Oppose

#### **Discussion**

Under the CAV Program, certain low-emission, plug-in hybrid, electric and alternative fuel vehicles are eligible to receive decals from the California Department of Motor Vehicles (DMV) authorizing use of HOV lanes without the required number of occupants. The program offers green decals to owners of plug-in hybrid vehicles that meet the "enhanced advanced technology partial zero-emission vehicles (enhanced AT PZEV) standard or the transitional zero-emission vehicle (TZEV)" standard and white decals available to owners of zero-emission vehicles, such as electric vehicles (EVs) and certain alternative fuel vehicles, such as hydrogen fuel cell, liquefied petroleum gas and compressed natural gas. While state law previously capped the allowable number of decals, each time the state approached the allowable number of decals, the Legislature raised the cap.

In 2017, the Legislature took a new approach with the enactment of AB 544. The bill established various time limits on CAV decals depending on when the vehicle was purchased. Decals for vehicles purchased prior to January 1, 2017 expire on January 1, 2019. Decals issued for vehicles that were purchased between January 1, 2017 and December 31, 2018 expire on January 1, 2019 but can be renewed until January 1, 2022. Finally, decals issued for vehicles purchased on or *after* January 1, 2019 have a four-year limit and may not be renewed. This maximum four-year time limit is critical to constraining the total growth of CAVs in the HOV lanes over time. As the auto industry has produced more EV and plug-in hybrid vehicle models, demand for CAVs has shot up significantly. The total number of vehicles issued green or white stickers in the Bay Area has grown by almost 400 percent since January 1, 2014 and exceeded 117,000 as of January 1, 2018, according to the DMV.

Given this rapid growth in CAV purchases, it remains to be seen whether the AB 544 time limits will be enough to ensure the Bay Area's HOV lanes aren't overwhelmed by the growing presence of CAVs. This is a legitimate concern. In 2015, an MTC data collection effort undertaken as part the Managed Lane Implementation Plan (MLIP) found that an average of 8 percent of vehicles using the Bay Area's HOV lanes were CAVs. On some HOV segments in the South Bay where ownership of CAVs is the highest in the region, the rate was as high as 18 percent.

The CAV program is designed to encourage the purchase of low-emission, alternative fuel vehicles by granting them access to HOV lanes as an SOV but the power of this incentive depends on HOV lanes offering a significant time savings relative to the general purpose lanes. In 2016, more than two-thirds of the HOV lanes evaluated by Caltrans failed federal performance standards, which requires speeds of at least 45 mph at least 90 percent of the time over a 180-day period. This poor performance threatens to undermine carpooling, slow down bus service, and erode the very incentive upon which the CAV program is based.

Because SB 957 would jeopardize the performance of the state's HOV lanes by undoing a key aspect of AB 544, staff recommends opposing the bill.

#### **Known Positions**

Support:

The Auto Alliance
Asian Pacific Environmental Network
Auto Alliance
California Electric Transportation Coalition
Central California Asthma Collaborative
Coalition for Clean Air
Communities for a Better Environment
The Greenlining Institute

Oppose:

None on File

Steve Heminger



# Metropolitan Transportation Commission

#### Legislation Details (With Text)

File #: 18-0228 Version: 1 Name:

Type:Senate BillStatus:Commission ApprovalFile created:3/19/2018In control:Legislation Committee

On agenda: 4/13/2018 Final action:

Title: Senate Bill 1014 (Skinner): Transportation Network Companies and Electric Vehicles - Support and

Seek Amendments

Electric Vehicle Target for Transportation Network Companies.

Sponsors:

Indexes:

Code sections:

Attachments: 8b Leg 3c SB1014 Support.pdf

3c SB 1014 support.pdf

Date	Ver.	Action By	Action	Result
4/40/0040	4			

4/13/2018 1 Legislation Committee

#### Subject:

Senate Bill 1014 (Skinner): Transportation Network Companies and Electric Vehicles - Support and Seek Amendments

Electric Vehicle Target for Transportation Network Companies.

#### Presenter:

Georgia Gann Dohrmann

#### **Recommended Action:**

Support and Seek Amendments / Commission Approval

#### **Attachments:**

# MT

#### **COMMISSION AGENDA ITEM 8b**

METROPOLITAN
TRANSPORTATION
COMMISSION

Agenda Item 3c Bay Area Metro Center 375 Beale Street San Francisco, CA 94105 TEL 415.778.6700 WEB www.mtc.ca.gov

#### Memorandum

TO: Legislation Committee DATE: April 6, 2018

FR: Executive Director

RE: <u>Senate Bill 1014 (Skinner): Transportation Network Companies and Electric Vehicles</u> – Support and Seek Amendments

#### **Background**

SB 1014 would create the Clean Miles Standard and Incentive Program with the non-binding goal of greening the fleet of vehicles used to provide ride-hailing services through transportation network companies (TNCs), starting with a target of 20 percent vehicle miles traveled (VMT) by Zero Emission Vehicles (ZEVs) in 2020 and increasing to 100 percent by 2028. The program would be administered by the Public Utilities Commission (PUC), which would be required to work with the Air Resources Board (ARB) to establish quarterly targets for the portion of VMT by ZEVs on behalf of a TNC. The bill would also reserve up to \$300 million from future Clean Vehicle Rebate Project appropriations to provide rebates and other incentives for TNC drivers to purchase replacement ZEVs.

**Recommendation**: Support and Seek Amendments

#### **Discussion**

*Plan Bay Area 2040*, MTC's current regional transportation plan and sustainable communities strategy, projects that ZEVs will be instrumental to achieving the region's state-mandated climate goals. More than half of the Bay Area's required emissions reductions are expected to be achieved through the Climate Initiatives Program which focuses on two primary strategies: reducing VMT and increasing ZEV adoption rates.

Over the last decade, TNCs have become an increasingly popular transportation option in the Bay Area and recent studies have suggested that this trend is increasing VMT. A UC Davis Institute of Transportation Studies October 2017 report researched trends in the San Francisco Bay Area and six other major metropolitan areas across the country and found that 50-60 percent of TNC trips would have been made by public transit, biking, walking, or avoided altogether. This suggests that TNCs are likely contributing more VMT than they are reducing in cities. A recent San Francisco County Transportation Authority study revealed that on a typical weekday, TNCs make more than 170,000 trips within San Francisco – approximately 12 times the number of taxi trips – and account for 20 percent of all local VMT. As TNC trips continue to increase, a greener TNC fleet would help ensure that TNCs are woven into the region's transportation network in a way that supports the Bay Area's efforts to reduce greenhouse gas emissions and other tailpipe emissions.

While not binding, SB 1014 would take a step in the right direction by establishing ambitious statewide targets to convert TNC vehicles to a zero-emission fleet. By 2020, the bill would set a goal that 20 percent of miles driven on behalf of TNCs be driven in ZEVs, with the percentage increasing to 50 percent by 2023 and 100 percent by 2028. Though these are aggressive targets, the bill would provide up to \$300 million in incentive funding to drivers, assuming the Clean Vehicle Rebate Project receives future appropriations.

Of note, the current version of the bill does not clarify how the proposed TNC-specific targets and funding incentives would be coordinated with current state funding and planning efforts to achieve Governor Brown's new target to reach 5 million ZEVs in California by 2030 and significantly expand electric and hybrid vehicle charging infrastructure. Additionally, although TNCs are investing heavily in self-driving technology, the bill appears to exclude from the SB 1014 targets TNC trips provided by self-driving vehicles.

We recommend MTC adopt a "support and seek amendments" position of the bill and direct staff to work with the author on amendments to provide that SB 1014 complement other ongoing state ZEV efforts and that SB 1014 targets apply to all TNC vehicle miles, regardless of whether the trip is provided by an individual using a personal vehicle or through a vehicle that is part of a shared autonomous fleet.

#### **Known Positions**

#### Support:

Office of Ratepayer Advocates Plug in America

#### Oppose:

Amalgamated Transit union
California Labor Federation
California New Car Dealers
Association
California Teamsters
Internet Association
Silicon Valley Leadership Group
TechNet

Steve Heminger

#### SH:ggd

J:\COMMITTE\Legislation\Meeting Packets\Legis2018\04 LEGIS Apr 2018\3c SB 1014 support.docx



# Metropolitan Transportation Commission

#### Legislation Details (With Text)

File #: 18-0183 Version: 1 Name:

Type: Senate Bill Status: Commission Approval File created: 3/8/2018 In control: Legislation Committee

On agenda: 4/13/2018 Final action:

Title: Senate Bill 1119 (Newman): Low Carbon Transit Operations Program

Modifies the requirements applicable to the use of Low Carbon Transit Operations Program funds.

Sponsors:

Indexes:

Code sections:

Attachments: 8c Leg 3a SB1119 Newman Support.pdf

3a SB 1119 Newman Support.pdf

Date	Ver.	Action By	Action	Result
4/13/2018	1	Legislation Committee		

#### Subject:

Senate Bill 1119 (Newman): Low Carbon Transit Operations Program

Modifies the requirements applicable to the use of Low Carbon Transit Operations Program funds.

#### Presenter:

Rebecca Long

#### **Recommended Action:**

Support and Seek Amendments / Commission Approval

#### Attachments:

#### **COMMISSION AGENDA ITEM 8c**



METROPOLITAN
TRANSPORTATION
COMMISSION

Bay Area Metro Center 375 Beale Street San Francisco, CA 94105 TEL 415.778.6700 WEB www.mtc.ca.gov

Agenda Item 3a

#### Memorandum

TO: Legislation Committee DATE: April 6, 2018

FR: Executive Director

RE: Senate Bill 1119 (Newman): Low Carbon Transit Operations Program

#### **Background**

SB 1119 would modify requirements applicable to the use of Low Carbon Transit Operations Program (LCTOP) funds, a formula-based transit funding program that receives 5 percent of annual Cap and Trade proceeds. Under current law, if a transit agency has one or more census tracts in its service area that are considered a disadvantaged community (DAC) on the basis of the state's CalEnviroScreen Version 3.0 (CES3.0) definition, it must spend at least 50 percent of its share of LCTOP funds to benefit residents of those census tracts or tract.

This requirement has presented challenges for smaller transit operators, including County Connection in Contra Costa County, FAST (Fairfield & Suisun Transit), and Sonoma County Transit, whose service areas include just a couple of census tracts that meet the state's DAC definition but nonetheless have to spend at least 50 percent of their LCTOP funds to benefit such tract or tracts. While operators have been able to meet the requirement to date, such as through the purchase of electric buses that serve these tracts, there are not enough eligible tracts for this option to be viable over the long term.

SB 1119 would broaden flexibility by allowing an operator to satisfy the DAC benefit requirement if it spends at least 50 percent of its share of LCTOP funds on any of the following: (1) transit passes, including student passes; (2) transit connections to employment areas, education centers or medical facilities for residents of disadvantaged or low-income communities; (3) investment in technology that reduces greenhouse gas emissions, including the purchase of zero emission buses and fueling infrastructure.

**Recommendation**: Support and Seek Amendments

#### **Discussion**

Staff supports the bill's goal of broadening the types of expenditures that meet the LCTOP's 50% DAC requirement. SB 1119 asserts that the three types of expenditures mentioned above satisfy the law's 50 percent DAC benefit requirement. This is a bit of a leap given that it forgoes any nexus to CES3.0 census tracts. However, given that a primary goal of the original disadvantaged community requirement was to benefit *low-income* communities and income remains a key factor in CES3.0, there is a good argument to be made that the types of expenditures listed in the bill would benefit low-income communities.

Research conducted as part of MTC's 2017 Regional Means-Based Transit Fare Pricing Study found that the majority of the region's transit riders are low-income, with the low-income share of smaller system's adult riders among the highest in the region. Regionwide, approximately half of all transit riders have a household income below \$25,000 while three-quarters have a household income below \$50,000. Since low-income residents are more likely to ride transit, investments in discount transit passes would greatly benefit low-income communities. Likewise, to the extent that transit provides connections to jobs, health care and educational opportunities (the second eligible expenditure category proposed by the bill), such transit service also provides a great benefit to low-income residents.

#### **Proposed Amendments**

With regard to transit passes, MTC is contemplating using the Bay Area's population-based LCTOP funds to help pay for the proposed regional means-based transit fare program. Since population-based funds are also subject to the DAC requirement, SB 1119 provides a good opportunity to ensure that this usage would qualify under the proposed "transit pass" eligible expenditure. As such, the bill should be amended to provide a definition of transit pass that ensures that this usage would qualify.

With regard to the technology category, to be consistent with the intent of benefiting a DAC, staff recommends an amendment to require the technology-related improvements (such as an electric vehicle) provide a benefit to a census tract meeting the state's DAC definition based on CES3.0 or a low-income community. Under the current funding guidelines technology-related improvements only qualify as meeting the DAC requirement if they provide a direct benefit to a qualifying CES3.0 census tract which, for the reasons stated, is very limiting for the Bay Area's smaller operators.

Accordingly, staff recommends a "support and seek amendments" position on SB 1119 directing staff to work with the author and sponsors to seek an amendment to provide that technology improvements can satisfy the 50 percent DAC requirement if the investment serves either a qualifying CES3.0 census tract or a low-income census tract and to provide a definition of transit pass that would include the region's proposed regional means-based transit fare.

#### **Known Positions**

Support: California Transit Association (co-sponsor), Orange County Transportation Authority (co-sponsor);

Oppose: None on file

Steve Heminger

SH:rl

J:\COMMITTE\Legislation\Meeting Packets\Legis2018\04\_LEGIS\_Apr 2018\3a\_SB 1119 Newman\_Support.docx



## Metropolitan Transportation Commission

#### Legislation Details (With Text)

File #: 18-0224 **Version**: 1 **Name**:

Type: Report Status: Commission Approval

File created: 3/13/2018 In control: Joint MTC Planning Committee with the ABAG

Administrative Committee

On agenda: 4/13/2018 Final action:

Title: MTC Resolution No. 4202, Revised: Approval of \$9.8 million in Priority Development Area (PDA)

Planning, Staffing and Technical Assistance Grants and PDA Implementation

Refer MTC Resolution No. 4202, Revised, to distribute \$7.3 million in PDA Planning, Technical, and Staffing Assistance grants, and regional PDA implementation, to the Commission for approval, \$2 million for PDA Planning, Staffing and Technical assistance administration, and \$500,000 for

supportive regional PDA implementation studies.

Sponsors:

Indexes:

**Code sections:** 

Attachments: 9a Planning 8a Reso-4202 PDA.pdf

Committee

8a MTC Res. No. 4202, Revised.pdf

Date	Ver.	Action By	Action	Result
4/13/2018	1	Joint MTC Planning Committee with the ABAG Administrative		

#### Subject:

MTC Resolution No. 4202, Revised: Approval of \$9.8 million in Priority Development Area (PDA) Planning, Staffing and Technical Assistance Grants and PDA Implementation

Refer MTC Resolution No. 4202, Revised, to distribute \$7.3 million in PDA Planning, Technical, and Staffing Assistance grants, and regional PDA implementation, to the Commission for approval, \$2 million for PDA Planning, Staffing and Technical assistance administration, and \$500,000 for supportive regional PDA implementation studies.

#### Presenter:

Mark Shorett

#### **Recommended Action:**

MTC Commission Approval

#### Attachments:

#### **COMMISSION AGENDA ITEM 9a**



METROPOLITAN
TRANSPORTATION
COMMISSION

Agenda Item 8a
Bay Area Metro Center
375 Beale Street
San Francisco, CA 94105
TEL 415.778.6700
WEB www.mtc.ca.gov

#### Memorandum

TO: Planning Committee DATE: April 6, 2018

FR: Executive Director W.I. 1611

RE: MTC Resolution No. 4202, Revised: Approval of \$9.8 million in Priority Development Area

(PDA) Planning, Staffing and Technical Assistance Grants and PDA Implementation

The Commission approved \$20 million for Regional PDA Planning and Implementation in the One Bay Area Grant Program (OBAG2). This amount included \$18.5 million for PDA Planning and Implementation and \$1.5 million for Community-Based Transportation Plans. Following the first of two calls for PDA Planning, Staffing and Technical Assistance applications, staff is recommending the approval of \$7.3 million in PDA Planning, Staffing and Technical Assistance grants. In addition, staff recommends approval of \$2 million for administration of these and future grants awarded through these programs, and \$500,000 for supportive regional PDA implementation studies to be completed throughout the OBAG2 timeframe (FY18 – FY22).

#### Background

PDA Planning, Staffing and Technical Assistance grants provide the planning support needed to achieve higher density land uses in and around transit stations and along corridors in PDAs throughout the region. Since its inception as the Station Area Planning Program in 2007, \$24 million has been invested in funding nearly 60 projects through six PDA Planning cycles, and has resulted in zoning for over 92,000 housing units, 130,000 jobs and over 57 million sq. ft. of commercial development in PDAs throughout the region.

In preparation for the call for applications issued in December 2017, staff surveyed local jurisdictions with PDAs and hosted a focus group with local planning staff to collect feedback on local planning needs and priorities. Specific feedback reinforced the continued need to fund comprehensive PDA specific plans with programmatic Environmental Impact Reports (EIR), but also to support updates to adopted plans, EIRs and zoning. Top priorities identified for Staffing and Technical Assistance included affordable housing, transportation impact review (SB743), and parking. Based upon this feedback, minor adjustments were made to program guidelines and scoring criteria, which mirror previously-approved guidelines and scoring criteria. To strengthen the connection between PDA plans and multi-modal transportation, additional points were awarded for letters of support from local transit providers and congestion management agencies. Special consideration was also given to projects that responded to the impacts of the 2017 North Bay Fires.

#### PDA Planning, Staffing and Technical Assistance Grant Recommendations: \$7.3 million

Staff issued the call for applications in December 2017, with projects due March 5, 2018. Staff emailed the call for applications announcement to local jurisdiction and CMA planning directors, created a call for applications webpage, hosted informational workshops in San Jose and San Francisco (each of which was webcast) and provided program overviews at county planning director meetings on request. Staff received 10 PDA planning, 10 staffing assistance and 6 technical assistance applications. Attachment A summarizes the project requests and recommended funding totaling \$7.3 million.

Projects were evaluated by MTC/ABAG staff based upon the following criteria: 1) located within community of concern or at risk of displacement; 2) located within top sixteen cities taking on over 70% of housing growth in PlanBayArea 2040 (Attachment B); 3) project impact; 4) existing policies; 5) planning process; 6) local commitment; 7) transportation agency support, and 8) implementation. Technical Assistance projects were also evaluated for their innovation approach to implemention/solutions.

Similar to previous funding cycles, this set of projects features a strong focus on specific plans and completion of programmatic Environmental Impact Reports to streamline implementation. See Attachment C for a breakdown by project category. More than two-thirds of the recommended funding is for cities projected to deliver over 70% of regional housing growth in PlanBayArea 2040. At least one project is recommended for funding in eight of the nine Bay Area counties, including an update to the Santa Rosa Downtown Station Area Plan to create additional housing capacity in response to the North Bay fires and growing market demand following the introduction of SMART service. Of the 26 projects submitted, 18 (69%) are located in communities of concern or at risk of displacement.

All projects submitted for funding are recommended for approval. MTC/ABAG staff will work with project applicants to refine work scopes for recommended projects prior to finalizing funding agreements. In some cases, modifications to work scopes will be required to better align project outcomes with regional program goals. Staff have initiatied discussion with these applicants.

#### **Next Steps**

In advance of a second call for applications anticipated in 2019 for the balance of funding, staff plans to return to the Planning Committee with an updated set of PDA Planning, Staffing and Technical Assistance program guidelines and criteria. Modifications may be informed by the outcome of an upcoming study to assess all technical assistance provided to local jurisdictions through the Integrated Regional Planning Program, as well as relevant planning recommendations emerging from CASA - the Committee to House the Bay Area.

While the majority of funding will be allocated directly to local jurisdictions for PDA planning, staff may initiate studies serving to benefit PDA implementation throughtout the region. In the previous funding cycle, MTC funded an infrastructure financing white paper and launched the Planning Innovations regional forum series with funds reserved for regional PDA implementation. New topics may include evaluation of the PDA placetype framework or follow-up to CASA needs.

#### Recommendation

Refer Resolution No. 4202, Revised, to approve the \$7.3 million in projects and regional priorities listed in Attachment A, \$2 million for PDA Planning, Staffing and Technical assistance administration, and \$500,000 for supportive regional PDA implementation studies, to the Commission for approval. Further, MTC Resolution No. 4202, Revised is also on the April Programming and Allocations Committee agenda for consideration of One Bay Area Grant (OBAG 2) program Revisions and updates on OBAG 1 and OBAG 2 Priority Conservation Area Program of Projects. Only the applicable recommendations approved by the Planning Committee and by the Programming and Allocations Committee will be referred to the Commission.

Steve Heminger

#### **Attachments:**

- Attachment A: Proposed Program of Projects
- Attachment B: PlanBayArea 2040 Ranking by Housing Unit Growth
- Attachment C: PDA Planning, Technical and Staffing Assistance Project Categories
- MTC Resolution 4202, Revised

#### **Recommended Program of Projects** PDA Planning, Staffing and Technical Assistance

PDA Plan	nning				
County	City	Application Name	Project Description	Score	Recommended Funding
SN	Santa Rosa	Downtown Station Area Specific Plan Update/Amendment	Update to the existing Specific Plan, and associated amendments to the General Plan and Zoning Code.	95	\$800,000
SC	San Jose	Diridon Integrated Station Area Concept Plan	Concept plan to enhance multi-modal connections to station and interface with surrounding area		\$800,000
SF	San Francisco	Market Street Hub Area EIR	Envionmental Impact Report (EIR) for Hub Area amendment to Market/Octavia Plan		\$500,000
AL	Union City	Decoto Industrial Parkway Study Area Specific Plan 2.0	Update existing Specific Plan consistent with vision created for the area, create new zoning to guide future development	81	\$800,000
SC	San Jose	SW Expressway/Race Street Light Rail Urban Village Plans	Urban Village Plan	80	\$500,000
CC	El Cerrito	San Pablo Avenue Specific Plan and EIR Update/Amendments	Amendment to Specific Plan EIR and Zoning in response to development proposals well above the capacity provided in current EIR	78	\$308,000
MA	San Rafael	Downtown Precise Plan	Preparation and adoption of Downtown Precise Plan establishing detailed development standards; supportive technical studies for environmental review.	75	\$500,000
SF	San Francisco	Transit Corridors Study	Study to identify opportunities to increase transit service capacity and quality on critical corridors to meet reidential and employment development needs	73	\$500,000
CC	Moraga	Moraga Center Specific Plan Implementation Project	Zoning ordinance to complete/implement adopted Specific Plan	71	\$140,000
SOL	Vacaville	Downtown Specific Plan	Specific Plan and EIR	71	\$350,000

\$5,198,000 **PDA Planning Total** 

Staffing A	Assistance				
County	City	Application Name Project Description		Score	Recommended Funding
AL	Oakland	Oakland Innovative Construction Initiative (increasing transit-supportive housing)	Update citywide design guidelines for transit-oriented residential and commercial development	93	\$200,000
SC	San Jose	PDA/Citywide Design Guidelines	Update citywide design guidelines for transit-oriented residential and commercial development	91	\$200,000
AL	Emeryville	Mitigate Regulation-Induced Displacement and Streamlined Asset Management	Affordable housing policy development and implementation, related to City's expanding portfolio of affordable units, in transit-oriented locations	90	\$180,000
CC	Concord	VMT-based Transportation Impact Standards*	Development of VMT-based Transportation Impact Standards for CEQA	87	\$150,000
AL	Hayward	SB743 Implementation	Conversion of LOS to VMT transportation analysis for CEQA purposes	86	\$150,000
AL	Oakland	Oakland ADU Initiative (incrfeasing transit-supportive housing)	Accessory Dwelling Unit initiative to support transit-oriented neighborhoods, with regulatory reforms and public outreach campaign	83	\$200,000
AL	Fremont	SB743 Implementation	Establish methodology, thresholds and procedures for analysis of land use and planning documents for compliance with SB 743	79	\$150,000
CC	Concord	Galindo Street Corridor Plan	Concept Plan to redesign and enhance public right-of-way for pedestrians, bicyclists, and transit users	73	\$200,000
SON	Windsor	Parking Management and Pricing	Preparation of a parking management plan for the Downtown PDA	70	\$120,000
CC	Lafayette	Updated Lafayette Parking Ordinance and strategies	Implement the updated Lafayette Parking Ordinance and strategies	70	\$150,000

\* Initially submitted as a TA application - shifted to SA based on scope similar to Fremont, \$1,700,000 **Staffing Assistance Total** Hayward

**Technical** 

SON

Park

Assistance Recommended **Project Description** County City Project Name and/or TA Topic(s) Score Funding San Technical analysis to create a local density bonus program in areas with adopted SFFrancisco PDA Density Bonus Program form-based codes 93 \$65,000 Sample conditions of approval best practices, standard improvement dimensions Developing the Highest and Best Use of Emeryville the Public Curb and trade-offs to assign curb space within city policies 91 \$65,000 AL Analyze how zoning affects the feasibility of transit-oriented mixed-use housing on opportunity sites in PDA Mission-San Jose PDA Housing Feasibility Analysis San SF Francisco 86 \$65,000 Framework for updating the General Plan to include a PDA community Framework for the Oakland General Plan 83 \$65,000 Oakland - PDA Community Engagement Program engagement program ALBelmont Transportation Demand Create a transportation demand management program of policies, strategies, Management Program
Central Rohnert Park PDA / Creekside monitoring criteria and an administration plan \$65,000 SMBelmont 73 Design, engineering and construction documents for ped/bike connector path from Rohnert Neighborhood Subarea Connector Path PDA to surrounding neighborhoods \$65,000 Rehabilitation

> **Technical Assistance Total** \$390,000 **All Categories Total** \$7,288,000

73

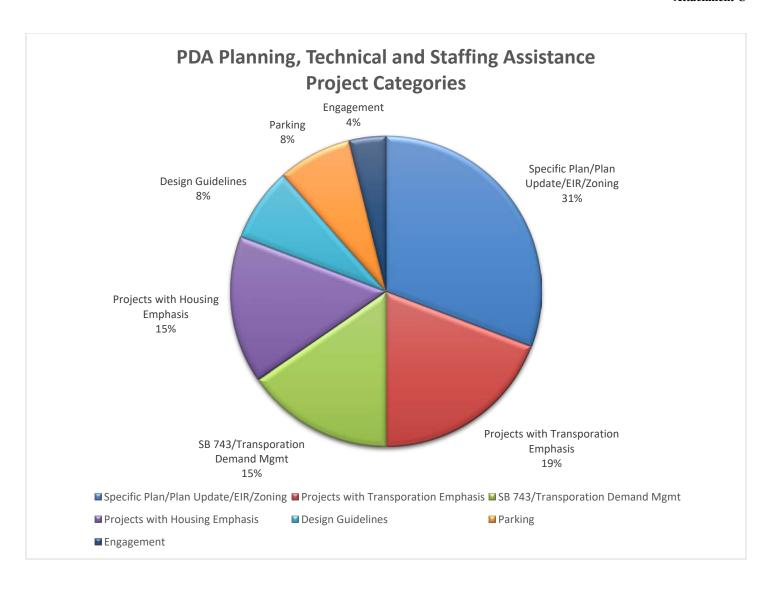
#### PDA Planning, Technical Assistance and Staffing Assistance Programs

#### PlanBayArea 2040 Housing Unit Growth (2010-2040)

Ranking by Housing Unit Growth\*

Rank	County	City	Housing Unit Growth		
1	Santa Clara	San Jose	149,900		
2	San Francisco	San Francisco	137,800		
3	Alameda	Oakland	87,700		
4	Santa Clara	Sunnyvale	30,800		
5	Santa Clara	Mountain View	26,300		
6	Contra Costa	Concord	20,100		
7	Alameda	Fremont	19,200		
8	Contra Costa	Richmond	18,800		
9	Sonoma	Santa Rosa	16,400		
10	Santa Clara	Santa Clara	14,000		
11	Alameda	Emeryville	13,200		
12	San Mateo	San Mateo	12,600		
13	Alameda	Dublin	11,600		
14	Santa Clara	Milpitas	11,200		
15	Alameda	Livermore	10,600		
16	San Mateo	Redwood City	10,100		
	•	Total	590,300		
	Cumulative Share of Regional Growth: 72% (590,300/818,700) (top 16)				

<sup>\*</sup> Source: Plan Bay Area Supplementary Report, Land Use Modeling Report, PlanBayArea 2040 Final Supplemental Report



Date: November 18, 2015

W.I.: 1512 Referred by: PAC

Revised: 07/27/16-C 10/26/16-C 12/21/16-C

03/22/17-C 04/26/17-C 05/24/17-C 06/28/17-C 07/26/17-C 09/27/17-C 10/25/17-C 11/15/17-C 12/20-17-C 01/24/18-C 02/28/18-C 03/28/18-C

04/25/18-C

#### **ABSTRACT**

#### Resolution No. 4202, Revised

Adoption of the project selection policies and project programming for the second round of the One Bay Area Grant program (OBAG 2). The project selection criteria and programming policy contain the project categories that are to be funded with various fund sources including federal surface transportation act funding available to MTC for its programming discretion to be included in the federal Transportation Improvement Program (TIP) for the OBAG 2 funding period.

The resolution includes the following attachments:

Attachment A – OBAG 2 Project Selection Criteria and Programming Policy

Attachment B-1 – OBAG 2 Regional Program Project List

Attachment B-2 – OBAG 2 County Program Project List

On July 27, 2016, Attachment A, and Attachments B-1 and B-2 were revised to add additional funding and projects to the OBAG 2 framework, including \$72 million in additional Fixing America's Surface Transportation Act (FAST) funding, and to incorporate housing-related policies.

On October 26, 2016, Attachment A, and Attachment B-1 were revised to clarify language related to the North Bay Priority Conservation Area (PCA) Program in Attachment A and to deprogram \$2,500,000 from the Water Emergency Transportation Authority (WETA) Ferry Service Enhancement Pilot within the Regional Active Operational Management Program.

On December 21, 2016, Attachments B-1 and B-2 were revised to redirect \$417,000 in unprogrammed balances from the Regional Active Operational Management program to MTC's Spare the Air Youth within the Climate Initiatives Program; divide MTC's Rideshare Program into three subcomponents totaling \$10,000,000: \$720,000 for Rideshare Implementation, \$7,280,000 for the Carpool Program, and \$2,000,000 for the Vanpool Program; direct \$1,785,000 from 511 Next Gen to the Commuter Benefits program; direct \$1,000,000 in un-programmed balances to SMART's

ABSTRACT MTC Resolution No. 4202, Revised Page 2

Multi-Use Pathway; transfer \$1,000,000 from MTC's Casual Carpool project to MTC's Eastbay Commuter Parking project within the Bay Bridge Forward program, as the former will be funded with non-federal funds; transfer \$500,000 from the Freeway Performance Initiative program and \$500,000 in un-programmed balances to US 101/Marin Sonoma Narrow's B2 Phase 2 project in the Regional Active Operational Management Program; shift \$40,000,000 from the BART Car Replacement/Expansion project to the Golden Gate Bridge Suicide Deterrent project and \$13 million from MTC's Clipper project to un-programmed balances within the Transit Priorities program as part of a RM2 funding action to address a cost increase on the Golden Gate Bridge Suicide Deterrent project; and program \$5,990,000 to Alameda County's Safe Routes to School Program in the County Program.

On March 22, 2017, Attachment B-1 was revised to program \$17,000,000 in un-programmed balances within the Regional Transit Priorities Program to MTC's Clipper Program, as part of the FY17 Transit Capital Priorities program.

On April 26, 2017, Attachment B-2 was revised to program \$1,655,000 to the Sonoma Safe Routes to School program; and redirect \$1,000 from Contra Costa Transportation Authority's Planning Activities Base to its discretionary balance and \$1,000 from San Francisco County Transportation Authority's Planning Activities Base to its discretionary balance to address an inconsistency between amounts programmed to planning activities in Appendix A-3 and reflect actual amounts obligated for planning.

On May 24, 2017, Attachment B-1 was revised to redirect \$1,237,000 from 511 Next Gen to AOM Implementation within the Regional Active Operational Management program to reflect reorganization of staff between program elements; direct \$18,000,000 in Arterial/Transit Performance to the Program for Arterial System Synchronization (\$5,000,000) and the Next Gen Arterial Operations Program (\$13,000,000) within the Regional Active Operational Management program; direct \$19,000,000 from the Transportation Management System (TMS) Field Equipment Devices Operations and Maintenance to TMS Implementation (\$2,910,000), Performance-Based Intelligent Transportation Systems Device Maintenance and Rehabilitation (\$5,940,000), Transportation Management Center Asset Upgrade and Replacement (\$4,000,000), I-880 Communication Upgrade and Infrastructure Gap Closures (\$4,000,000) and a Detection Technology Pilot (\$5,000,000) within the Regional Active Operational Management program; and remove \$290,556 in un-programmed balances from the Regional Active Operational Management program to address over-programming in a previous cycles of the STP/CMAQ regional programs.

On June 28, 2017, Attachments B-1 and B-2 were revised to reprogram \$1,000,000 from the SMART Pathway – 2<sup>nd</sup> to Andersen to San Rafael's Grand Ave Bike/Pedestrian Improvements within the Regional Climate Initiatives program as part of a funding exchange within the City of San Rafael, conditioned on San Rafael committing \$1 million in non-federal funds to the construction of the pathway, and a resolution of local support for the use of federal funds on the Grand Ave project, and TAM approval of the redirection of local measure funds between the projects; split out \$8,729,000 from the 511 Next Gen program to 511 Implementation within the Regional Active Operational Management program; program \$1,250,000 to Golden Gate Bridge Highway and Transportation District for the Bettini Transit Center as part of the Marin County Program; and program \$2,617,000 within the San Mateo County Program to the San Mateo County Office of Education for the SRTS program, including \$223,000 in supplemental funds from San Mateo's discretionary balance.

On July 26, 2017, Attachment B-1 was revised to program \$12,000,000 to the US 101 Marin Sonoma Narrows project as part of a fund exchange agreement with Sonoma County Transportation Authority; \$11,000,000 in exchange funds are added to the program for tracking purposes, with the final \$1 million in exchange funds to be identified through a future Commission action.

On September 27, 2017, Attachment B-1 was revised to change the name of the Next Gen Arterial Operations Program (NGAOP) to Innovative Deployment for Enhanced Arterials (IDEA) to reflect program rebranding and additional focus on advanced technologies; program \$4,160,000 to Incident Management Implementation and \$8,840,000 to I-880 Integrated Corridor Mobility project within the Regional Active Operational Management program; split out the Connected Vehicles/Shared Mobility program into the Connected Vehicles/Automated Vehicles program for \$2,500,000 and the Shared Use Mobility program for \$2,500,000; and program \$16,000,000 for three corridors within the Freeway Performance Program, with \$8,000,000 for I-680, \$3,000,000 for I-880, and \$5,000,000 for SR-84.

On October 25, 2017, Attachment B-1 was revised to program \$10,000,000 to the Bay Area Air Quality Management District for the Spare the Air program, in lieu of the Electric Vehicle Programs within the Regional Climate Initiatives Program, conditioned on the Air District contribution of an additional \$10 million to advance implementation of electric vehicles within the region.

On November 15, 2017, Attachment B-2 was revised to program \$200,000 in the Alameda County Program to the I-580 Corridor Study, to support a joint corridor study between Alameda County Transportation Commission (ACTC) and MTC; \$122,000 within the Napa County Program to Napa Valley Transportation Authority (NVTA) for the Napa County Safe Routes to School (SRTS) Program; and \$300,000 within the Contra Costa County Program to San Ramon for the San Ramon Valley Street Smarts Program.

On December 20, 2017, Attachments A, Appendix A-3, B-1, and B-2 were revised to program \$334 million in the County Program to local and county projects recommended by the nine Congestion Management Agencies (CMAs); redirect \$10,248,000 from BART Car Replacement/Expansion to Clipper within the Regional Transit Priorities Program; revise the CMA Planning Activities funding amounts to reflect the supplementary funds requested by several CMAs through their County Programs; and clarify the program details for the Local Housing Production Incentive program (also known as the 80K by 2020 Challenge Grant).

On January 24, 2018, Attachment B-1 was revised to redirect \$4,100,000 from Performance-Based ITS Device Maintenance and Rehabilitation to I-880 Communication Upgrade and Infrastructure Gap Closures, within the Transportation Management System program.

On February 28, 2018, Attachments B-1 and B-2 were revised to program \$13 million in Innovative Deployments to Enhance Arterials (IDEA) program grants within the Regional Active Operational Management Program; redirect \$822,000 within Contra Costa County's Safe Routes to School Program (SRTS) for future SRTS projects; program \$2,813,000 to San Francisco SRTS Non-Infrastructure Program within the San Francisco County Program; and clarify MTC exchange fund projects.

On March 28, 2018, Attachment B-1 was revised to distribute the \$1.5 million Community-Based Transportation Planning Program among the nine county Congestion Management Areas (CMAs); clarify the limits of three Freeway Performance Program projects within the Regional Active Operational Management Program; and reflect the programming of \$30,000 in MTC exchange funds for Bay Area Greenprint Functionality Improvements, as part of the PCA program.

On April 25, 2018, Attachment B-1 was revised to program \$8,200,000 in Priority Conservation Area (PCA) grants within the North Bay PCA Program; \$3,400,000 to Sonoma County

ABSTRACT MTC Resolution No. 4202, Revised Page 5

Transportation Authority (SCTA) for the Marin Sonoma Narrows B2 Phase 2 project, as part of an exchange agreement in which an equal amount of SCTA's future Regional Transportation Improvement Program (RTIP) funds will be programmed at MTC's discretion; \$7,288,000 in PDA Planning and Implementation grants; and \$500,000 to MTC for PDA Implementation.

Further discussion of the project selection criteria and programming policy is contained in the memorandum to the Programming and Allocations Committee dated November 4, 2015, July 13, 2016, October 12, 2016, December 14, 2016, February 8, 2017 (action deferred to March 2017), March 8, 2017, April 12, 2017, May 10, 2017, June 14, 2017, July 12, 2017, September 13, 2017, October 11, 2017, November 8, 2017, December 13, 2017, January 10, 2018, February 14, 2018, March 7, 2018, and April 11, 2018; and the Planning Committee dated April 6, 2018.

Date: November 18, 2015

W.I.: 1512

Referred By: Programming & Allocations

RE: One Bay Area Grant Program Second Round (OBAG 2) Project Selection Criteria and Programming Policy

## METROPOLITAN TRANSPORTATION COMMISSION RESOLUTION NO. 4202

WHEREAS, the Metropolitan Transportation Commission (MTC) is the Regional Transportation Planning Agency (RTPA) for the San Francisco Bay Area pursuant to Government Code Section 66500 et seq.; and

WHEREAS, MTC is the designated Metropolitan Planning Organization (MPO) for the ninecounty San Francisco Bay Area region and is required to prepare and endorse a Transportation Improvement Program (TIP) which includes federal funds; and

WHEREAS, MTC is the designated recipient for state and federal funding assigned to the RTPA/MPO of the San Francisco Bay Area for the programming of projects; and

WHEREAS, state and federal funds assigned for RTPA/MPO programming discretion are subject to availability and must be used within prescribed funding deadlines regardless of project readiness; and

WHEREAS, MTC, in cooperation with the Association of Bay Area Governments (ABAG), the Bay Area Air Quality Management District (BAAQMD), the Bay Conservation and Development Commission (BCDC), California Department of Transportation (Caltrans), Congestion Management Agencies (CMAs), county Transportation Authorities (TAs), transit operators, counties, cities, and interested stakeholders, has developed criteria, policies and procedures to be used in the selection of projects to be funded with various funding including regional federal funds as set forth in Attachments A, B-1 and B-2 of this Resolution, incorporated herein as though set forth at length; and

WHEREAS, using the policies set forth in Attachment A of this Resolution, MTC, in cooperation with the Bay Area Partnership and interested stakeholders, will develop a program of projects to be funded with these funds for inclusion in the federal TIP, as set forth in Attachments B-1 and B-2 of this Resolution, incorporated herein as though set forth at length; and

WHEREAS the federal TIP and subsequent TIP amendments and updates are subject to public review and comment; now therefore be it

<u>RESOLVED</u> that MTC approves the "Project Selection Criteria and Programming Policy" for projects to be funded in the OBAG 2 Program as set forth in Attachments A, B-1 and B-2 of this Resolution; and be it further

<u>RESOLVED</u> that the regional discretionary funding shall be pooled and distributed on a regional basis for implementation of project selection criteria, policies, procedures and programming, consistent with the Regional Transportation Plan (RTP); and be it further

<u>RESOLVED</u> that the projects will be included in the federal TIP subject to final federal approval and requirements; and be it further

<u>RESOLVED</u> that the Executive Director or designee may make technical adjustments and other non-substantial revisions, including updates to fund sources and distributions to reflect final funding criteria and availability; and be it further

<u>RESOLVED</u> that the Executive Director or designee is authorized to revise Attachments B-1 and B-2 as necessary to reflect the programming of projects as the projects are selected, revised and included in the federal TIP; and be it further

<u>RESOLVED</u> that the Executive Director or designee shall make available a copy of this resolution, and attachements as may be required and appropriate.

METROPOLITAN TRANSPORTATION COMMISSION

Dave Cortese, Chair

The above resolution was entered into by the Metropolitan Transportation Commission at the regular meeting of the Commission held in Oakland, California, on November 18, 2015 Attachment B-1 MTC Resolution No. 4202 OBAG 2 Regional Programs FY 2017-18 through FY 2021-22 April 2018

MTC Res. No. 4202 Attachment B-1

Adopted: 11/18/15-C

Revised: 07/27/16-C 10/26/16-C 12/21/16-C 03/22/17-C 05/24/17-C 06/28/17-C 07/26/17-C 09/27/17-C 10/25/17-C 12/20/17-C 01/24/18-C 02/28/18-C

03/28/18-C 04/25/18-C

#### **OBAG 2 Regional Programs Project List**

OBAG 2 Regional Programs Project List				
PROJECT CATEGORY AND TITLE	COUNTY	SPONSOR	Total STP/CMAQ	Other
OBAG 2 REGIONAL PROGRAMS			\$476,765,000	\$18,200,000
1. REGIONAL PLANNING ACTIVITIES	Dogionusido	MTC	¢0 FFF 000	
Regional Planning 1. REGIONAL PLANNING ACTIVITIES	Regionwide	TOTAL:	\$9,555,000 <b>\$9,555,000</b>	
		IOIAL.	\$3,555,000	
2. PAVEMENT MANAGEMENT PROGRAM	Designation	NATC	ć4 F00 000	
Pavement Management Program	Regionwide	MTC	\$1,500,000	
Pavement Technical Advisory Program (PTAP)	Regionwide	MTC	\$7,500,000	
Statewide Local Streets and Roads (LSR) Needs Assessment	Regionwide	MTC/Caltrans		
2. PAVEMENT MANAGEMENT PROGRAM		TOTAL:	\$9,250,000	
3. PDA PLANNING & IMPLEMENTATION				
PDA Planning and Implementation			42.000.000	
PDA Implementation	Regionwide Begionwide	MTC	\$2,000,000	
PDA Supportive Studies	<u>Regionwide</u>	<u>MTC</u>	<u>\$500,000</u>	
PDA Planning <u>Union City: Decoto Industrial Parkway Study Area Specific Plan 2.0</u>	Alamada	NATC	¢000 000	
El Cerrito: San Pablo Avenue Specific Plan and EIR Update/Amendments	Alameda Contro Costo	MTC MTC	\$800,000 \$308,000	
Moraga: Moraga Center Specific Plan Implementation Project	Contra Costa Contra Costa	MTC	\$140,000	
San Rafael: Downtown Precise Plan	Marin	MTC	\$500,000	
San Francisco: HUB Area EIR	San Francisco	MTC	\$500,000	
San Francisco: Transit Corridors Study	San Francisco	MTC	\$500,000	
San Jose: Diridon Integrated Station Area Concept Plan	Santa Clara	MTC	\$800,000	
San Jose: SW Expressway/Race Street Light Rail Urban Village Plans	Santa Clara	MTC	\$500,000	
Vacaville: Downtown Specific Plan	Solano	MTC	\$350,000	
Santa Rosa: Downtown Station Area Specific Plan Update/Amendment	Sonoma	MTC	\$800,000	
Staffing Assistance	<u> </u>		+000/000	
Emeryville: Mitigate Regulation-Induced Displacement, Streamlined Asset Management	Alameda	MTC	\$180,000	
Fremont: SB743 Implementation	Alameda	MTC	\$150,000	
Hayward: SB743 Implementation	Alameda	MTC	\$150,000	
Oakland: ADU Initiative	Alameda	MTC	\$200,000	
Oakland: Innovative Construction Initiative	Alameda	MTC	\$200,000	
Concord: VMT-based Transportation Impact Standards	Contra Costa	MTC	\$150,000	
Concord: Galindo Street Corridor Plan	Contra Costa	MTC	\$200,000	
Lafayette: Updated Parking Ordinance and Strategies	Contra Costa	MTC	\$150,000	
San Jose: PDA/Citywide Design Guidelines	Santa Clara	MTC	\$200,000	
Windsor: Parking Management and Pricing	<u>Sonoma</u>	MTC	<u>\$120,000</u>	
Technical Assistance				
Emeryville: Developing the Highest and Best Use of the Public Curb	<u>Alameda</u>	MTC_	<u>\$65,000</u>	
Oakland: General Plan Framework - PDA Community Engagement Program	<u>Alameda</u>	MTC_	<u>\$65,000</u>	
San Francisco: Mission-San Jose PDA Housing Feasibility Analysis	San Francisco	MTC_	\$65,000	
San Francisco: PDA Density Bonus Program	San Francisco	MTC	\$65,000	
Belmont: Transportation Demand Management Program	San Mateo	MTC	\$65,000	
Rohnert Park: Central Rohnert Park PDA/Creekside Neighb. Subarea Connector Path		MTC	\$65,000	
Unprogrammed balance	Regionwide Regionwide	MTC	<u>\$8,712,000</u>	
Community-Based Transportation Plan (CBTP) Updates	Regionwide	MTC	¢200.000	
ACTC: Community-Based Transportation Plans	Alameda	MTC	\$300,000	
CCTA: Community-Based Transportation Plans	Contra Costa	MTC	\$215,000	
TAM: Community-Based Transportation Plans	Marin	MTC	\$75,000 \$75,000	
NVTA: Community-Based Transportation Plans SFCTA: Community-Based Transportation Plans	Napa San Francisco	MTC MTC	\$75,000 \$175,000	
C/CAG: Community-Based Transportation Plans	San Mateo	MTC	\$175,000 \$120,000	
VTA: Community-Based Transportation Plans	Santa Clara	MTC	\$300,000	
STA: Community-Based Transportation Plans	Solano	MTC	\$95,000	
SCTA: Community-Based Transportation Plans	Sonoma	MTC	\$110,000	
CBTP Program Evaluation	Regionwide	MTC	\$35,000	
3. PDA PLANNING & IMPLEMENTATION		TOTAL:	\$20,000,000	
4. CLIMATE INITIATIVES		. 0 17.121	,_2,553,660	
Climate Initiatives Program of Projects	TBD	TBD	\$12,000,000	
Spare the Air & EV Program Outreach (for Electric Vehicle Programs)	Regionwide	BAAQMD	\$10,000,000	
Spare the Air Youth Program - 2	Regionwide	MTC	\$1,417,000	
Grand Ave Bike/Ped Imps (for SMART 2nd to Andersen Pathway)	Marin	San Rafael	\$1,000,000	
4. CLIMATE INITIATIVES		TOTAL:	\$24,417,000	
5. REGIONAL ACTIVE OPERATIONAL MANAGEMENT				
			, , , , , , , , , , , , , , , , , , , ,	
			, , , ,	
Active Operational Management  AOM Implementation	Regionwide	MTC	\$23,737,000	

Attachment B-1 MTC Resolution No. 4202 OBAG 2 Regional Programs FY 2017-18 through FY 2021-22 April 2018

MTC Res. No. 4202 Attachment B-1

Adopted: 11/18/15-C

Revised: 07/27/16-C 10/26/16-C 12/21/16-C 03/22/17-C 05/24/17-C 06/28/17-C 07/26/17-C 09/27/17-C 10/25/17-C 12/20/17-C 01/24/18-C 02/28/18-C

03/28/18-C 04/25/18-C

#### **OBAG 2 Regional Programs Project List**

DJECT CATEGORY AND TITLE AG 2 REGIONAL PROGRAMS	COUNTY	SPONSOR	Total STP/CMAQ \$476,765,000	Other \$18,200,00
Bay Area 511 Traveler Information			3470,703,000	\$10,200,00
511 Next Gen	Regionwide	MTC	\$27,249,000	
511 Implementation	Regionwide	MTC	\$8,729,000	
Rideshare	Regionwide	IVITC	\$6,729,000	
Rideshare Implementation	Regionwide	MTC	\$720,000	
Carpool Program	Regionwide	MTC	\$7,280,000	
Vanpool Program	Regionwide	MTC	\$2,000,000	
Commuter Benefits Implementation	Regionwide	MTC	\$674,000	
Commuter Benefits Program	Regionwide	MTC	\$1,111,000	
Bay Bridge Forward	Regionwide	IVIIC	71,111,000	
Transbay Higher Capacity Bus Fleet/Increased Service Frequencies	Alameda	AC Transit	\$1,200,000	
Pilot Transbay Express Bus Routes	Alameda	AC Transit	\$800,000	
Eastbay Commuter Parking	Alameda	MTC	\$2,500,000	
Transbay Higher Capacity Bus Fleet/Increased Service Frequencies	Contra Costa	WestCat	\$2,000,000	
Columbus Day Initiative (CDI)	Contra Costa	Westcat	\$2,000,000	
Freeway Performance Program	Regionwide	MTC	\$27,000,000	
FPP: I-880 (SR 237 to Hegenberger)	Alameda/Santa Clara		\$3,000,000	
FPP: I-680 (Alameda Co. Line to Solano Co. Line)	Contra Costa	MTC	\$8,000,000	
,			\$5,000,000	
FPP: SR 84 (US 101 to I-880)	Alameda/San Mateo		\$1,000,000	
US 101/Marin Sonoma Narrows (MSN) B2 Phase 2 US 101/Marin Sonoma Narrows (MSN) B2 Phase 2 (Fund Exchange)	Sonoma Sonoma	SCTA SCTA		
, , , , , , , , , , , , , , , , , , , ,		MTC	\$15,400,000 \$5,000,000	
Program for Arterial System Synchronization (PASS) Innovative Deployments for Enhanced Arterials (IDEA)	Regionwide	IVIIC	\$5,000,000	
	Various	NATC	¢1 E47 000	
DEA Technical Assistance	Various	MTC	\$1,547,000	
DEA Category 1	Mariana	NATC	¢2 200 000	
AC Transit: Dumbarton Express Route (SR84)	Various	MTC	\$2,300,000	
Alameda: Webster & Posey Tubes (SR 260), Park St	Alameda	MTC	\$276,000	
Hayward: Various Locations	Alameda	MTC	\$302,000	
Oakland: Bancroft Ave	Alameda	MTC	\$310,000	
Pleasanton: Various Locations	Alameda	MTC	\$290,000	
Union City: Union City Blvd & Decoto Rd	Alameda	MTC	\$710,000	
San Ramon: Bollinger Canyon Rd & Crow Canyon Rd	Contra Costa	MTC	\$563,000	
San Rafael: Downtown San Rafael	Marin	MTC	\$830,000	
South San Francisco: Various Locations	San Mateo	MTC	\$532,000	
San Jose: Citywide	Santa Clara	MTC	\$1,400,000	
DEA Category 2				
Dublin: Citywide	Alameda	MTC	\$385,000	
Emeryville: Powell, Shellmound, Christie & 40th St	Alameda	MTC	\$785,000	
CCTA: Concord Blvd, Clayton Rd & Willow Pass Rd	Contra Costa	MTC	\$560,000	
Walnut Creek: Various locations	Contra Costa	MTC	\$680,000	
Los Gatos: Los Gatos Blvd	Santa Clara	MTC	\$700,000	
VTA: Veterans Admin. Palo Alto Medical Center	Santa Clara	MTC	\$830,000	
Connected Vehicles/Automated Vehicles (CV/AV)	Regionwide	MTC	\$2,500,000	
Shared Use Mobility	Regionwide	MTC	\$2,500,000	
Transportation Management System			\$9,060,000	\$3,940,0
TMS Implementation	Regionwide	MTC	\$2,910,000	
Performance-Based ITS Device Maintenance & Rehab.	Regionwide	MTC	\$1,840,000	
TMC Asset Upgrade and Replacement	Regionwide	MTC	\$1,150,000	
I-880 Communication Upgrade and Infrastructure Gap Closures	Various	MTC	\$8,100,000	
Detection Technology Pilot	Regionwide	MTC	\$5,000,000	
ncident Management				
Incident Management Implementation	Regionwide	MTC	\$4,160,000	
I-880 ICM Central	Alameda	MTC	\$8,840,000	
EGIONAL ACTIVE OPERATIONAL MANAGEMENT		TOTAL:	\$186,060,000	\$ <del>3,940,0</del>
RANSIT PRIORITIES				
BART Car Replacement/Expansion	Various	BART	\$99,752,000	
GGB Suicide Deterrent (for BART Car Replacement/Expansion)	SF/Marin	GGBH&TD	\$40,000,000	
Clipper	Regionwide	MTC	\$34,248,000	
Unprogrammed Balance	. icbioiiwiac		\$15,283,000	
RANSIT PRIORITIES		TOTAL:	\$189,283,000	
			+,,	
DIODITY CONSEDVATION ADEA (DCA)				
RIORITY CONSERVATION AREA (PCA) Regional Peninsula, Southern and Eastern Counties PCA Program				

Attachment B-1 MTC Resolution No. 4202 OBAG 2 Regional Programs FY 2017-18 through FY 2021-22 April 2018

MTC Res. No. 4202 Attachment B-1

Adopted: 11/18/15-C

Revised: 07/27/16-C 10/26/16-C 12/21/16-C 03/22/17-C 05/24/17-C 06/28/17-C 07/26/17-C 09/27/17-C 10/25/17-C 12/20/17-C 01/24/18-C 02/28/18-C

03/28/18-C 04/25/18-C

### **OBAG 2 Regional Programs Project List**

PROJECT CATEGORY AND TITLE	COUNTY	SPONSOR	Total STP/CMAQ	Other
OBAG 2 REGIONAL PROGRAMS			\$476,765,000	\$18,200,000
Bay Area GreenPrint: PCA Functionality Improvements	Regionwide	MTC/GreenIn	fo Network	\$30,000
Local Northbay PCA Program				
Marin County: Hicks Valley/Wilson Hill/Marshall-Petaluma Rehab. (for Corte Made	<u>Marin</u>	Marin County	\$312,000	
Marin County: Hicks Valley/Wilson Hill/Marshall-Petaluma Rd Rehabilitation	<u>Marin</u>	Marin County	\$869,000	
Novato: Nave Dr/Bell Marin Keys Rehab. (for Carmel Open Space Acquisition	<u>Marin</u>	<u>Novato</u>	<u>\$104,000</u>	
Novato: Vineyard Rd Improvements (for Hill Recreation Area Improvements	<u> Marin</u>	<u>Novato</u>	<u>\$265,000</u>	
National Parks Service: Fort Baker's Vista Point Trail	<u>Marin</u>	<u>NPS</u>	<u>\$500,000</u>	
NVTA: Vine Trail - St. Helena to Calistoga	<u>Napa</u>	<u>NVTA</u>	<u>\$711,000</u>	
Napa: Vine Trail - Soscol Ave Corridor	<u>Napa</u>	<u>Napa</u>	<u>\$650,000</u>	
Napa County: Silverado Trail Rehabilitation - Phase L	<u>Napa</u>	Napa County	<u>\$689,000</u>	
Solano County: Suisun Valley Farm-to-Market - Phase 3 Bike Improvements	<u>Solano</u>	Solano Count	\$2,050,000	
Sonoma County: Crocker Bridge Bike/Pedestrian Bridge	<u>Sonoma</u>	Sonoma Cour	\$1,280,000	
Sonoma County: Joe Rodota Trail Bridge Replacement	<u>Sonoma</u>	Sonoma Cour	<u>\$770,000</u>	
7. PRIORITY CONSERVATION AREA (PCA)		TOTAL:	\$8,200,000	\$8,200,000
8. BAY AREA HOUSING INITIATIVES				
Bay Area Preservation Pilot (BAPP) (Funding Exchange)	Regionwide	MTC		\$10,000,000
Local Housing Production Incentive	TBD	TBD	\$30,000,000	
8. BAY AREA HOUSING INITIATIVES		TOTAL:	\$30,000,000	\$10,000,000
OBAG 2 REGIONAL PROGRAMS		TOTAL:	\$476,765,000	\$18,200,000



## Metropolitan Transportation Commission

## Legislation Details (With Text)

File #: 17-3058 Version: 1 Name:

Type: Resolution Status: Commission Approval

File created: 11/17/2017 In control: Programming and Allocations Committee

On agenda: 4/11/2018 Final action:

Title: MTC Resolution No. 3925, Revised. Revision to the Cycle 1 Surface Transportation Block Grant

Program/Congestion Mitigation and Air Quality Improvement (STP/CMAQ) program.

Programming of \$15 million in Surface Transportation Block Grant Program (STP) apportionment for

the Doyle Drive/Presidio Parkway landscaping project in San Francisco.

**Sponsors:** 

Indexes:

Code sections:

Attachments: 10a PAC 4a Reso-3925 DoyleDr PresidioPkwy Landscaping Project.pdf

4a Reso-3925 DoyleDr PresidioPkwy Landscaping Project.pdf

Date	Ver.	Action By	Action	Result
4/11/2018	1	Programming and Allocations Committee		

Subject:

MTC Resolution No. 3925, Revised. Revision to the Cycle 1 Surface Transportation Block Grant

Program/Congestion Mitigation and Air Quality Improvement (STP/CMAQ)

program.

Programming of \$15 million in Surface Transportation Block Grant Program (STP) apportionment for the Doyle Drive/Presidio Parkway landscaping project in San Francisco.

#### Presenter:

Ross McKeown

#### **Recommended Action:**

Commission Approval



METROPOLITAN
TRANSPORTATION
COMMISSION

Bay Area Metro Center 375 Beale Street San Francisco, CA 94105 TEL 415.778.6700 WEB www.mtc.ca.gov

## Memorandum

TO: Commission

DATE: April 18, 2018

FR: Executive Director

W.I. 1512

RE: MTC Resolution No. 3925, Revised – Revisions to the Cycle 1 Surface Transportation
Program/Congestion Mitigation and Air Quality Improvement (STP/CMAQ) program to add the
Doyle Drive/Presidio Parkway Landscaping project

At the Programming and Allocations Committee meeting on April 10, 2018, the Committee considered a proposed revision to the Cycle 1 STP/CMAQ program for additional funds to the Doyle Drive/Presidio Parkway Landscaping project. At the meeting, Committee members requested additional information on the landscaping project, which is estimated to cost about \$54 million. MTC's proposed contribution is \$15 million and is the subject of this item.

SFCTA prepared the attached presentation detailing the project background and the outcome of the 2018 Settlement Agreement with the Presidio Trust. In summary, the 2018 Settlement Agreement includes the following stipulations:

- Transfer the environmental obligations outlined in the environmental document from Caltrans/SFCTA to the Presidio Trust, including biological, archeological, and architectural monitoring and ongoing public outreach;
- Transfer the potential risk of cost overruns and schedule delays associated with delivering the final landscape work from Caltrans/SFCTA to the Presidio Trust;
- The Presidio Trust will assume responsibility for the installation and ongoing maintenance of the remaining project landscaping, which includes 32 acres affecting sensitive wetlands and will use drought-resistant native plants grown at the Presidio Trust nursery; and
- Construction of additional elements beyond traditional landscaping, including significant earthworks, import of horticultural soils, utility work, multi-use trails, and other features such as sidewalks, specialized lighting, architectural fencing, and signage.

Staff recommends approval of MTC Resolution No. 3925, Revised. Tilly Chang, SFCTA's Executive Director, is expected to be present at the April 25<sup>th</sup> Commission meeting to answer any further questions on the project.

Steve Heminge

SH:kk

Attachment: Presidio Parkway Landscaping Presentation, prepared by SFCTA

# PRESIDIO PARKWAY

## **Presidio Parkway Landscaping**



## Presidio Parkway









## Project of Regional Significance

Efforts underway since 1955 to replace Doyle Drive due to seismic safety deficiencies.

- State Safety rating of 2 out of 100.
- Only regional roadway link via Golden Gate Bridge connecting North Bay Communities and San Francisco, with over 120,000 daily users.
- Parkway design respects the project setting within a National Park, the National Historic Landmark District and surrounding neighborhoods.
- Funded as a Partnership project, with contributions by the Federal Highway Administration, state (CTC), regional agencies (GGBHTD), and San Francisco, Sonoma and Marin counties.



## Project of Regional Significance

## Delivered in two phases:

- Phase I, Design, Bid, Build Completed portion of structures and seismically safe detour that opened in 2012.
- Phase II, P3 (Public-Private Partnership) Completed remaining structures, interchange and local access to Presidio with substantial completion and facility opened to traffic in summer of 2015.
  - Settlement with GLC (P3 Concessionaire) in 2016 removed Presidio Trust ROW landscaping from contractor scope.



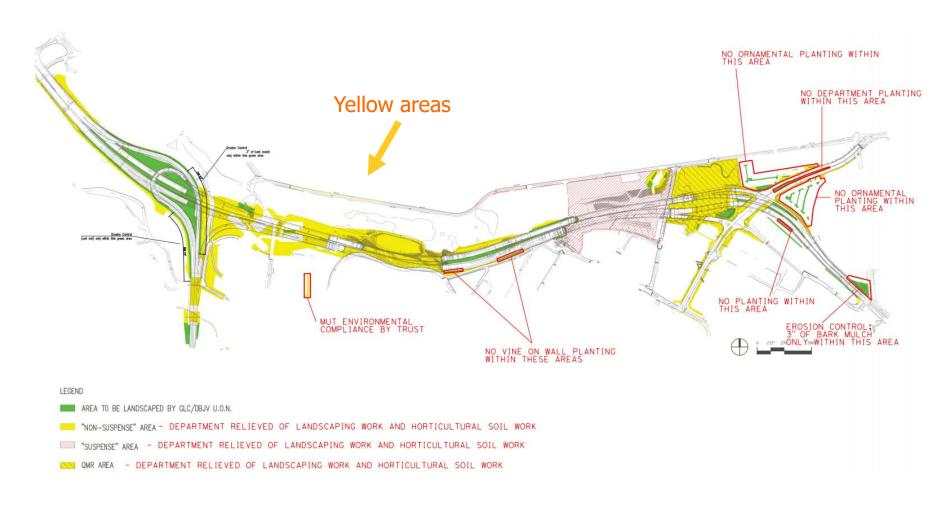
## Summary of 2018 Settlement Agreement

- Shifts remaining ROW landscape scope and delivery of related environmental commitments from Caltrans to Presidio Trust
- Caltrans' contractor to finish remaining civil works.
- Caltrans to pay \$5million to Presidio Trust upon preliminary close out of project permits. Payment secures highway easement deed (property rights) for concessionaire to perform O&M.
- Total of \$54M payment to Presidio Trust (new funds, not previously budgeted)
  - Caltrans \$37M approved at CTC 3/22
  - SFCTA \$2M approved on 4/10
  - MTC \$15M recommended by Programming and Allocations
     Committee on 4/11

## **RE-ENVISIONING DOYLE DRIVE – PRESIDIO PARKWAY**



## Remaining Landscape Scope





## Details of Final Landscape Scope

- Covers approximately 32 acres and is located in several areas adjacent to the Presidio Parkway, in a National Park and Historic Landmark setting. (See yellow shaded areas on map on prior slide #6)
- Project uses a significant portion of native plants from seeds gathered within the park and grown in the Presidio Trust Nursery.
- Project also includes additional elements, including significant earthworks, import of horticultural soils, misc. utility work, multiuse trails, and other features including sidewalks, specialized lighting, architectural fencing and signage.

# Carbons Carbon

## Details of Final Landscape Scope

- The Settlement Agreement shifts several environmental obligations outlined in the FEIS/EIR to the Presidio Trust, including:
  - o Biological monitoring and reporting and conduct necessary trainings
  - o Preconstruction nest surveys and any related bird mitigations
  - Install, monitor and maintain construction fencing and storm water runoff prevention equipment
  - Preconstruction cultural resources training for all crews prior to beginning work
  - Ongoing archaeological, vibration and architectural monitoring and reporting throughout remaining work
  - o Ongoing public outreach throughout the remaining work
- The Presidio Trust is responsible for the installation and maintenance of the remainder of the Project Landscaping. The Trust design includes:
  - o Appropriate plants
  - Significant amounts of soil amendments and horticultural soil
  - Irrigation to ensure plants grow during the establishment period



## Milestones

- Pursuant to Settlement Agreement, Caltrans and GLC to complete work in field by May 31st, 2018
- Caltrans to pay \$5million to Presidio Trust upon preliminary close out of project permits which will secure the Highway Easement Deed
- Caltrans, MTC and SFCTA make remaining \$49M payment and final project acceptance in Fall 2018
- SFCTA P3 Evaluation Study to be completed in 2019

# 

## Main Post Tunnel Top/ Bluff





# 

## Battery Tunnel Top/ Multi-use Trail





# Galvaris Gal

## Questions?

## Thank You.

presidioparkway.org

### **COMMISSION AGENDA ITEM 10a**

	P	
	Programming and Allocations Committee	
April 11, 2018		Agenda Item 4a
	MTC Resolution No. 3925 Revised	

Motropolitan Transportation Commission

**Subject:** 

Revisions to the Cycle 1 Surface Transportation Program/Congestion Mitigation and Air Quality Improvement (STP/CMAQ) program to add the Doyle Drive/Presidio Parkway Landscaping project.

**Background:** 

The Cycle 1 STP/CMAQ Program adopted by the Commission establishes commitments and policies for investing Surface Transportation Program (STP), Congestion Mitigation and Air Quality Improvement (CMAQ) and Regional Transportation Improvement Program (RTIP) funds for regional and local programs, prior to the beginning of the One Bay Area Grant program.

## Doyle Drive/Presidio Parkway Landscaping

The project to replace the Doyle Drive viaduct with the new Presidio Parkway is nearing completion, with additional funds needed for the final landscaping elements. Caltrans, the San Francisco Transportation Authority (SFCTA), and the Presidio Trust have reached a tentative \$54 million agreement regarding the cost and scope of the partner-funded landscaping.

The project partners, including MTC, are working together to address the remaining funding gap. For MTC's contribution, staff recommends redirecting \$15 million in regional STP apportionment to Caltrans' Doyle Drive/Presidio Parkway Landscaping project within the STP/CMAQ Cycle 1 Regional Strategic Investments program. SFCTA will provide \$2 million in measure funds and Caltrans will provide \$37 million in State Highway Operations and Protection Program (SHOPP) funds. SFCTA's approval of the agreement is expected at their April meetings; the SHOPP funds were approved by CTC on March 22.

MTC's proposed funds are related to the historical partnership between Caltrans and MTC to provide sufficient resources for the successful completion of the San Francisco Bay Bridge (SFOBB) Gateway access improvements project in Oakland. In 2014, Caltrans and MTC made funding commitments for the SFOBB access project. With this action, \$15 million from that prior commitment will be redirected to the Doyle Drive/Presidio Parkway Landscaping project. The Gateway project is currently in the environmental phase with total scope and cost to be determined. The \$15 million was not expected to fully fund the project.

As part of this arrangement, Caltrans and MTC agree to honor the long-standing state and regional partnership towards the completion of the SFOBB Gateway access improvements project. In December 2018, MTC committed \$2 million in SB1 Local Partnership Program (LPP) formula funds and \$2 million in matching Bridge Toll funds to the Gateway access improvements project. Both partners commit to continue to seek additional

## Programming and Allocations Committee April 11, 2018 Page 2

Agenda Item 4a

funding opportunities to recoup the remaining redirected funding resulting from this action, as well as other funds that will be required to complete the project. This will likely include, but is not limited to, seeking funding through future regional and state Active Transportation Program (ATP) cycles and additional SB1 Local Partnership Program funds.

**Issues:** The programming of \$15 million in STP/CMAQ Cycle 1 apportionment to

the Doyle Drive/Presidio Parkway Landscaping project is contingent upon Caltrans securing full funding for the project, and MTC and Caltrans continuing the partnership approach to seek the additional funding needed

to complete the SFOBB Gateway access improvements project.

**Recommendation:** Refer Resolution No. 3925, Revised, to the Commission for approval.

**Attachments:** Resolution No. 3925, Revised, Attachment B.

J:\SECTION\ALLSTAFF\Resolution\TEMP-RES\MTC\RES-3925 ongoing\tmp-3925.docx

Date: October 28, 2009

W.I.: 1512 Referred by: PAC

Revised: 12/16/09-C 07/28/10-C 09/22/10-C 10/27/10-C 02/23/11-C 03/23/11-C 06/22/11-C 05/25/11-C 09/28/11-C 10/26/11-C 02/22/12-C 03/28/12-C 04/25/12-C 07/25/12-C 06/27/12-C 02/27/13-C 09/26/12-C 05/22/13-C 09/25/13-C 12/18/13-C 02/26/14-C 03/26/14-C 04/23/14-C 05/28/14-C 07/23/14-C 11/19/14-C 12/17/14-C 01/28/15-C 05/27/15-C 09/23/15-C 12/21/16-C 05/25/16-C 07/27/16-C 04/26/17-C 05/24/17-C 11/15/17-C

02/28/18-C 04/25/18-C

## **ABSTRACT**

Resolution No. 3925, Revised

This resolution adopts the Project Selection Criteria, policies and programming for the Surface Transportation Authorization Act, following the Safe, Accountable, Flexible and Efficient Transportation Equity Act (SAFETEA), and any extensions of SAFETEA in the interim, for the Cycle 1, Surface Transportation Program (STP) and Congestion Mitigation and Air Quality Improvement (CMAQ) Program. The Project Selection Criteria contains the project categories that are to be funded with FY 2009-10 and FY 2010-11 STP/CMAQ funds to be amended into the currently adopted 2009 Transportation Improvement Program (TIP) and subsequent TIP update.

The resolution includes the following attachments:

Attachment A - Cycle 1 STP/CMAQ Project Selection Criteria, and Programming Policies Attachment B - Cycle 1 Project List

The resolution was revised on December 16, 2009 to add Attachment A and to add \$437 million to Attachment B, the balance of funding to Cycle 1 programs.

Appendix A-1 and A-7 of Attachment A along with Attachment B of the resolution were revised on July 28, 2010 to add approximately \$15.1 million in additional apportionment as follows:

1) Strategic Investment – Advance of SamTrans Payback (\$6.0 million); 2) Transportation for Livable Communities (\$4.1 million); 3) Regional Commitment – GGB Suicide Deterrent (\$5.0 million). In addition, the framework for second cycle is revised to program "freed up" Second Cycle Funds of \$6 million to the Climate Initiative program.

This resolution was revised on September 22, 2010 to advance \$20 million in Freeway Performance Initiative project elements to address lower than expected state programming as well as the opportunity to capture more obligation authority. This action increases federal programming in First Cycle and reduces federal programming in Second Cycle by an equal amount.

This resolution was revised on October 27, 2010 to award grants from the Climate Initiatives Innovative Grant Program (\$31 million) and the Safe Routes to Schools Creative Grant Program (\$2 million). Attachment B was also updated to show projects nominated by the CMAs for the CMA Block Grant Program along with other updates reflecting TIP actions.

Attachment B was revised on February 23, 2011 to reflect the addition of new projects selected by the congestion management agencies, counties, and revisions to existing projects.

Attachment B was revised on March 23, 2011 to facilitate a fund exchange between the Green Ways to School Through Social Networking Project (TAM) with the Venetia Valley School SR2S Improvements (Marin County) and to make additional programming updates.

Attachment B was revised on May 25, 2011, to add \$2,092,000 to seven new grants for San Francisco, Fremont, South San Francisco, Sunnyvale, and Walnut Creek.

Attachment B was revised on June 22, 2011, to rescind \$1,998,000 for two projects in Hayward and Hercules.

Appendix A-1 and A-7 of Attachment A along with Attachment B of the resolution were revised on September 28, 2011 to advance \$5.0 million for SFgo in the Climate Initiative Element, and \$13.3 million for the SamTrans Payback in the Regional Strategic Investment element to address higher than expected federal apportionment in the near-term, while not increasing the overall funding commitment for the Cycles 1 & 2 framework. This action increases federal programming in First Cycle and reduces federal programming commitments in Second Cycle by an equal amount.

Attachment B was revised on October 26, 2011 to provide \$376,000 to the Stewart's Point Rancheria Intertribal Electric Vehicle Project and to modify the scope of Santa Rosa's Climate Initiatives Program grant.

Attachment A (pages 6 and 17), and Appendix A-1 and A-7 of Attachment A along with Attachment B of the resolution were revised on February 22, 2012 to advance \$8,971,587 for the

Lifeline Transportation Program to address higher than expected federal apportionment in the near-term and to redirect funding to the US 101 Capitol Expressway Interchange project. The latter revision requires VTA to provide an equal amount of future local/RTIP funds to a TLC project. This action increases federal programming in First Cycle and reduces federal programming commitments in Second Cycle by an equal amount, while not increasing the overall funding commitment for the Cycles 1 & 2 framework.

Attachment A (pages 6 and 17), Appendix A-1 of Attachment A along with Attachment B of the resolution were revised on March 28, 2012 to add \$34 million in STP/CMAQ funds redirected from Cycle 2 FPI for the Doyle Drive / Presidio Parkway, with an equivalent amount in future San Francisco RTIP funding to be directed to regional FPI/Express Lanes. The OA Carryover identified for Cycle 1 is reduced from \$54 million to \$0 to accommodate this action and the advance of \$20 million for FPI on September 22, 2010. Additional changes were made to the project listing in Attachment B.

Attachment A (pages 6 and 17), and Appendix A-1 of Attachment A along with Attachment B of the resolution were revised on April 25, 2012 to address the following: program \$1.2 million to an ACE preventive maintenance project in lieu of an equal amount for SR2S funding for Alameda county (ACTC agrees to fund an equal amount of SR2S projects using local funds); advance and program the remaining \$2.7 million for the small/ northbay county operators (with this advance, the entire \$31 million STP/CMAQ commitment for the MTC Resolution 3814 Transit Payback as identified in Attachment A has been fulfilled); and redirect \$700,000 from the Climate Initiatives Public Outreach effort to the Spare the Air program. Additional changes were made to the project listing in Attachment B.

Attachment B to the resolution was revised on June 27, 2012 to reflect the following actions: program \$7.6 million for specific STP/CMAQ projects for the Lifeline program; program \$3.7 million to ten new Priority Development Area (PDA) Planning Grants for San Francisco, Fremont, Concord, Alameda, Alameda County, Richmond, Mountain View and Rohnert Park; and revise the SamTrans projects receiving the Caltrain Payback, among other changes.

Attachment B to the resolution was revised on July 25, 2012 to add \$0.2 million for Lifeline transportation projects.

Attachment B to the resolution was revised on September 26, 2012 to add \$50,000 to the Walnut Creek fourth cycle PDA planning grant and to move funds between two projects in the Sonoma County's County TLC Program.

Attachment B to the resolution was revised on February 27, 2013 to redirect \$50,000 to the City of San Jose's San Carlos Multimodal project from the Los Gatos Creek Reach 5 Trail project.

This resolution was revised on May 22, 2013 to extend the obligation deadline for the remaining Cycle 1 funds for projects subject to the dissolution of the redevelopment agencies, and delays in programming of Lifeline Transportation projects and small/northbay transit operators projects subject to the MTC Resolution 3814 transit payback commitment, and climate initiative innovative grant projects. Attachment B to the resolution was also revised to reflect the following actions: Redirect \$180,000 from the City of Concord's Monument Blvd Corridor Shared Use Trail (Phase 1) to the Monument Blvd Corridor Pedestrian and Bikeway Network (Phase 2) with no change in total funding; add the Eddy and Ellis Traffic Calming Lifeline project in San Francisco for \$1,175,105; modify the funding amounts between SamTrans' Caltrain Right-Of-Way payback commitment projects with no change in total funding; replace the Livermore plaza TLC project with the Livermore railroad depot restoration project with no change in total funding; deprogram the electric vehicle taxi climate initiative project for \$6,988,000 as a result of Better Place withdrawing from the project and retain \$988,000 for SFMTA's Electric Vehicles for Neighborhood Taxi Service project (a sub-element of the original project); and redirect: \$875,000 to extend the Dynamic Rideshare project; and redirect \$2,800,000 to increase the BAAQMD's bike sharing climate initiative project from \$4,291,000 to \$7,091,000.

Attachment B to the resolution was revised on September 25, 2013 to substitute the City of Oakland's Foothill Blvd. Streetscape Project with the Lakeside Green Streets Project.

Attachment B and Appendix A-1 to the resolution were revised on December 18, 2013 to change \$31 million from RTIP to CMAQ in the FPI program and to add a Sonoma US 101 FPI project and to update the funding amounts for the remaining FPI projects.

Attachment B was revised February 26, 2014 to reprogram Santa Clara's RTIP-TE funding from a lapsed project to two new projects in Santa Clara County, redirect \$3 million in Public Outreach Climate Initiatives Funding to the Spare the Air program and reduce funds for the Richmond Rail Connector Project.

Attachment B was revised March 26, 2014 to add \$2.7 million to the Clipper Program to Implement Phase III and make funding adjustments within the Freeway Performance Initiative Program by moving funds from the Marin US 101 component to the Solano I-80/ I-680/ SR 12 Interchange component.

Attachment B was revised April 23, 2014 to make changes to the Climate Initiatives Program including the addition of the Bay Area Bike Share Program (Phase II) and funding amount adjustments for two other programs.

As referred by the Planning Committee, Attachment B was revised on May 28, 2014 to program remaining reserve in the TLC/Station Area Plans/PDA Planning Program, in companion with the programming of Cycle 2 PDA planning funds.

On July 23, 2014, Attachment B was revised to capture returned savings and unspent funding from various projects including the Richmond Rail Connector and Climate Initiatives EV strategies, and redirect funding from the Freeway Performance Initiatives (FPI) program which received funding from other sources, to the Golden Gate Bridge Suicide Deterrent Net.

On November 19, 2014, Attachment B was revised to replace Vacaville's Accessible Paths to Transit Project with its SRTS Infrastructure Improvements Project.

On December 17, 2014, Attachment B was revised to de-program \$988,000 from SFMTA's Electric Vehicles for Neighborhood Taxi project, and redirect these funds to public education and outreach within the Climate Initiatives program to help address the FY 2016-17 funding shortfall.

On January 28, 2015, Attachment B was revised to de-program \$1,446,802 from the city of San Jose's Innovative Bicycle Detection System to the San Jose TDM project. A total of \$53,198 has been expended and reimbursed by FHWA and therefore remains programmed on the Bicycle Detection project.

On May 27, 2015, Attachment B was revised to add Caltrans as a co-sponsor of the Doyle Drive/Presidio Parkway project and delete the city of San Jose's Innovative Bicycle Detection System program and redirect the remaining \$53,198 to the San Jose TDM project. The City of San Jose has repaid FHWA the \$53,198 in expended and reimbursed funds freeing up the funds for redirection to the San Jose TDM project. Attachment B was also revised to reduce the existing bicycle sharing projects from a total of \$9,816,000 to \$4,403,000 and redirect \$4,500,000 to Bicycle Sharing in Emerging Communities, and \$500,000 to San Mateo Bicycle/Pedestrian Improvements. The remaining \$413,000 will be determined at a later date. On September 23, 2015, Attachment B was revised to reprogram \$400,000 for the Climate Initiatives Outreach Program from MTC to the Bay Area Air Quality Management District, and to revise the project scope for the I-80 Freeway Performance Initiative project.

On May 25, 2016, Attachment B was revised to redirect \$358,500 from PDA Implementation Studies/Forums and \$1,390 in unprogrammed PDA planning funds within the Transportation for Livable Communities (TLC) program to ABAG PDA Planning and Implementation.

On July 27, 2016, Attachment B was revised to redirect \$548,388 in unobligated balances from San Francisco Department of Public Works' Folsom Street Streetscape project to the Second Street Complete Streets project within the County Transportation for Livable Communities program.

On December 21, 2016, Attachment B was revised to redirect \$3,583,000 to the I-880 Integrated Corridor Management project within the Incident Management program and redirect \$20,000 from MTC's Public Education Outreach, \$240,000 from MTC's Smart Driving Pilot Program, and \$13,000 in unprogrammed balances to MTC's Spare the Air Youth Program within the Climate Change Initiatives Program.

On April 26, 2017, Attachment B was revised to redirect \$145,000 within the Regional Operations program to reflect actual obligations.

On May 24, 2017, Attachment B was revised to increase the Bay Area Air Quality Management District's Bicycle-Sharing Pilot Program within the Climate Change Initiatives program by \$1,061,098 to reflect actual obligations; increase MTC's Bicycle-Sharing Pilot Program within the Climate Change Initiatives program by \$295,636 to reflect estimated final obligations, and indicate that MTC is the sole sponsor of the project; program \$1,440,000 to Concord Commerce Avenue Complete Streets project within the Regional Transportation for Livable Communities (TLC) program; remove \$681,290 in project savings from San Jose's San Carlos Multimodal Streetscape – Phase 2 within the Regional TLC program to address over-programming within the current cycle.

On November 15, 2017, Attachment B was revised to program \$2,584,000 to MTC for Bike Share Capital and Outreach and \$500,000 to San Mateo's Downtown Parking Technology Improvement project as part of an exchange to transfer \$500,000 in non-federal funds to the San Mateo Drive Complete Streets project, within the Climate Initiatives Program.

On February 28, 2018, Attachment B was revised to redirect \$659,000 from the Fremont Bike Share Capital and Outreach project to the Fremont Various Streets and Roads Rehabilitation project as part of an internal funding swap; and to reprogram \$1,024,000 for Richmond's Bike Share project and \$826,000 to Sonoma County Transportation Authority (SCTA) for the joint

SCTA/Transportation Authority of Marin Bike Share project into the MTC Exchange Program; and to clarify exchange project within Cycle 1.

On April 25, 2018, Attachment B was revised to program \$15,000,000 in STP apportionment for the Doyle Drive / Presidio Parkway Landscaping project. This action and funding are related to the partnership between Caltrans and MTC to provide sufficient resources for the successful completion of the San Francisco Bay Bridge (SFOBB) Gateway access improvements project.

Further discussion of the Cycle 1 STP/CMAQ Project Selection Criteria and Program is contained in the memorandum to the Programming and Allocations Committee dated October 14, 2009, December 9, 2009, July 14, 2010, September 8, 2010; October 13, 2010, February 9, 2011, March 9, 2011, May 11, 2011, June 8, 2011, September 14, 2011, October 12, 2011, February 8, 2012, March 7, 2012, April 11, 2012, June 13, 2012, July 11, 2012, September 12, 2012, February 13, 2013, May 8, 2013, September 11, 2013, December 11, 2013, February 12, 2014, March 5, 2014, and April 9, 2014, and to the Planning Committee dated May 9, 2014, and to the Programming and Allocations Committee dated July 9, 2014, November 12, 2014, December 10, 2014, January 14, 2015 and May 13, 2015, and the Administration Committee on May 13, 2015, and to the Programming and Allocations Committee dated September 9, 2015, May 11, 2016, July 13, 2016, December 14, 2016, April 12, 2017, May 10, 2017, November 8, 2017, February 14, 2018, and April 25, 2018.

Date: October 28, 2009

W.I.: 1512 Referred By: PAC

RE: New Federal Surface Transportation Act (FY 2009-10, FY 2010-11 and FY 2011-12)

Cycle 1 STP/CMAQ Program: Project Selection Criteria, Policy, Procedures and Programming

## METROPOLITAN TRANSPORTATION COMMISSION RESOLUTION NO. 3925

WHEREAS, the Metropolitan Transportation Commission (MTC) is the regional transportation planning agency for the San Francisco Bay Area pursuant to Government Code Section 66500 et seq.; and

WHEREAS, MTC is the designated Metropolitan Planning Organization for the nine-county San Francisco Bay Area region (the region) and is required to prepare and endorse a Transportation Improvement Program (TIP) which includes a list of Surface Transportation Planning (STP) and Congestion Mitigation and Air Quality Improvement Program (CMAQ) funded projects; and

WHEREAS, MTC is the designated recipient for regional STP and CMAQ funds for the San Francisco Bay Area; and

WHEREAS, MTC has developed policies and procedures to be used in the selection of projects to be funded with STP and CMAQ funds for the Cycle 1 STP/CMAQ Program (23 U.S.C. Section 133), as set forth in Attachment A of this Resolution, incorporated herein as though set forth at length; and

WHEREAS, using the procedures and criteria set forth in Attachment A of this Resolution, MTC, in cooperation with the Bay Area Partnership, have or will develop a program of projects to be funded with STP and CMAQ funds in Cycle 1 for inclusion in the 2009 Transportation Improvement Program (TIP) including the subsequent TIP update, as set forth in Amendment B of this Resolution, incorporated herein as though set forth at length; and

WHEREAS the 2009 TIP and the subsequent TIP update will be subject to public review and comment; now therefore be it

RESOLVED that MTC approves the Project Selection Criteria, Policies, Procedures and Programming for the New Federal Surface Transportation Act (FY 2009-10, FY 2010-11 and FY 2011-12) Cycle 1 STP/CMAQ funding, as set forth in Attachments A and B of this Resolution; and be it further

RESOLVED that the regional STP and CMAQ funding shall be pooled and redistributed on a regional basis for implementation of Cycle 1 STP/CMAQ Project Selection Criteria, Policies, Procedures and Programming, consistent with the Regional Transportation Plan (RTP); and be it further

<u>RESOLVED</u> that the projects will be amended into in the 2009 TIP and the subsequent TIP update, subject to the final federal approval; and be it further

RESOLVED that the Executive Director is authorized to revise Attachment B as necessary to reflect the programming of projects as the projects are identified and amended in the TIP; and be it further

<u>RESOLVED</u> that the Executive Director shall make available a copy of this resolution, and such other information as may be required, to the Governor, Caltrans, and to other such agencies as may be appropriate.

METROPOLITAN TRANSPORTATION COMMISSION

Scott Haggerty, Chair

The above resolution was entered into by the Metropolitan Transportation Commission at the regular meeting of the Commission held in Oakland, California, on October 28, 2009

**METROPOLITAN TRANSPORTATION COMMISSION T4 New Federal Act FIRST CYCLE Programming** STP/CMAQ/TE/RTIP/CMIA Funding \*\* MTC Resolution 3925 Project List\*\*\* Attachment B

April 25, 2018

MTC Resolution No. 3925, Attachment B Adopted: 10/28/09-C Revised: 12/16/09-C 07/28/10-C 09/22/10-C 10/27/10-C 02/23/10-C 03/23/11-C 05/25/11-C 06/22/11-C 09/28/11-C 10/26/11-C 01/25/12-C 02/22/12-C 03/28/12-C 04/25/12-C 06/27/12-C 07/25/12-C 09/26/12-C 05/27/13-C 05/22/13-C 09/25/12-C 12/19/12-C 02/27/13-C 05/22/13-C 09/25/13-C 12/18/13-C 02/26/14-C 03/26/14-C 04/23/14-C 05/28/14-C 07/23/14-C 11/19/14-C 12/17/14-C 01/28/15-C 05/27/15-C 09/23/15-C 05/25/16-C 07/27/16-C 12/21/16-C 04/26/17-C 05/24/17-C 11/15/17-C 02/28/18-C 04/25/18-C

Project Category and Title	Implementing Agency	Total STP/CMAQ	Total Other TE/RTIP/CMIA	Total Cycle 1
T4 FIRST CYCLE PROGRAMMING		\$589,774,420	\$115,732,000	\$705,506,420
1. REGIONAL PLANNING ACTIVITIES (STP Planning)				
Regional Agency Planning Activities				
ABAG Planning	ABAG	\$1,786,000	\$0	\$1,786,000
BCDC Planning	BCDC	\$893,000	\$0	\$893,000
MTC Planning	MTC	\$1,786,000	\$0	\$1,786,000
SUBTOTAL		\$4,465,000	\$0	\$4,465,000
County CMA Planning Activities				
CMA Planning - Alameda	ACTC	\$2,566,000	\$0	\$2,566,000
CMA Planning - Contra Costa	CCTA	\$2,029,000	\$0	\$2,029,000
CMA Planning - Marin	TAM	\$1,786,000	\$0	\$1,786,000
CMA Planning - Napa	NCTPA	\$1,786,000	\$0	\$1,786,000
CMA Planning - San Francisco	SFCTA	\$1,867,000	\$0	\$1,867,000
CMA Planning - San Mateo	SMCCAG	\$1,786,000	\$0	\$1,786,000
CMA Planning - Santa Clara	VTA	\$2,840,000	\$0	\$2,840,000
CMA Planning - Solano	STA	\$1,786,000	\$0	\$1,786,000
CMA Planning - Sonoma	SCTA	\$1,786,000	\$0	\$1,786,000
SUBTOTAL		\$18,232,000	\$0	\$18,232,000
1. REGIONAL PLANNING ACTIVITIES (STP Planning)	TOTAL:	\$22,697,000	\$0	\$22,697,000

\* NOTE: County CMA Block Grant Planning amounts are at the discretion of the County CMA - up to a maximum of 4% of the total block grant amount.

A RECTANAL OPERATIONS (DO) PROCESSAS				
2. REGIONAL OPERATIONS (RO) PROGRAMS				
Regional Operations				
Clipper® Fare Card Collections System	MTC	\$19,772,000	\$0	\$19,772,000
Clipper® Fare Card Collections System	GGBHTD	\$8,900,000	\$0	\$8,900,000
Clipper® Fare Card Collections System/Preventive Maintenance	SamTrans	\$228,000	\$0	\$228,000
511 - Traveler Information	MTC	\$34,500,000	\$0	\$34,500,000
Regional Transportation Marketing	MTC	\$2,100,000	\$0	\$2,100,000
SUBTOTAL		\$65,500,000	\$0	\$65,500,000
FSP/Incident Management	SAFE	\$14,962,000	\$0	\$14,962,000
I-880 Integrated Corridor Management	MTC	\$3,438,000	\$0	\$3,438,000
SUBTOTAL		\$18,400,000	\$0	\$18,400,000
2. REGIONAL OPERATIONS (RO) PROGRAMS	TOTAL:	\$83,900,000	\$0	\$83,900,000
3. FREEWAY PERFORMANCE INITIATIVE (FPI)				<del></del>
Freeway Performance Initiative				
Regional Performance Monitoring	MTC	\$750,000	\$0	\$750,000
Regional Performance Initiatives Implementation	SAFE	\$4,058,000	\$0	\$4,058,000
Program for Arterial System Synchronization (PASS)	MTC	\$3,750,000	\$0	\$3,750,000
SUBTOTAL		\$8,558,000	\$0	\$8,558,000
Ramp Metering and TOS Elements				
FPI - ALA I-580: SSJ Co. Line to I-880	Caltrans	\$2,690,000	\$3,535,000	\$6,225,000
FPI - ALA I-680: SCL Co. Line to CC Co. Line	Caltrans	\$2,100,000	\$6,673,000	\$8,773,000
FPI - ALA I-880: SCL Co. Line to Davis Street	Caltrans	\$2,000,000	\$7,227,000	\$9,227,000
FPI - ALA SR 92 (EB): SM/Hayward Bridge to I-880	Caltrans	\$1,617,000	\$4,680,000	\$6,297,000
FPI - CC SR 4: Alhambra Avenue to Loveridge Road	Caltrans	\$15,740,000	\$0	\$15,740,000
FPI - MRN US 101: SF Co. Line to SON Co. Line	Caltrans	\$4,682,000	\$0	\$4,682,000
FPI - SCL I-680: US 101 to ALA Co. Line	Caltrans	\$3,657,000	\$7,498,000	\$11,155,000
FPI - SCL SR 85: I-280 to US 101	Caltrans	\$2,068,000	\$2,258,000	\$4,326,000
FPI - SCL US 101: SBT Co. Line to SR 85	Caltrans	\$4,240,000	\$15,000,000	\$19,240,000
FPI - SOL I-80/I-680/SR12 Interchange Modifications	STA/Caltrans	\$1,000,000	\$0	\$1,000,000
FPI - SOL I-80: I-505 to YOL Co Line	Caltrans	\$3,700,000	\$0	\$3,700,000
FPI - SOL I-80: CC Co Line to I-505	Caltrans	\$3,991,000	\$18,086,000	\$22,077,000
FPI - SON 101 - MRN Co Line - Men Co Line	Caltrans	\$4,000,000	\$0	\$4,000,000
SUBTOTAL		\$51,485,000	\$64,957,000	\$116,442,000
3. FREEWAY PERFORMANCE INITIATIVE (FPI)	TOTAL:	\$60,043,000	\$64,957,000	\$125,000,000
4. CLIMATE CHANGE INITIATIVES (CCI)				
Eastern Solano CMAQ Program				
Vacaville - Ulatis Creek Bicycle Pedestrian Path	Vacaville	\$810,000	\$0	\$810,000
Vacaville Intermodal Station Phase 2	Vacaville	\$975,000	\$0 \$0	\$975,000
STA - Solano Napa Commuter Information (SNCI)	STA	\$445,000	\$0	\$445,000
STA - Solano Safe Routes To School Program	STA	\$215,000	\$0	\$215,000
Solano County - Vacaville-Dixon Bicycle Route - Phase 5	Solano County	\$555,000	\$0	\$555,000
Metropolitan Transportation Commission  T4 New Act First Cycle STP/CMAQ Project Selection Criteria and Programming Pro	oliov			Page 1 of 8

MTC Resolution No. 3925, Attachment B Adopted: 10/28/09-C

Adopted: 10/28/09-C Revised: 12/16/09-C Revised: 12/16/09-C 07/28/10-C 09/22/10-C 10/27/10-C 02/23/10-C 03/23/11-C 05/25/11-C 06/22/11-C 09/28/11-C 10/26/11-C 01/25/12-C 02/22/12-C 03/28/12-C 04/25/12-C 06/27/12-C 07/25/12-C 09/26/12-C 02/27/13-C 05/22/13-C 09/25/13-C 12/18/13-C 02/26/14-C 03/26/14-C 04/23/14-C 05/28/14-C 07/23/14-C 11/19/14-C 12/17/14-C 01/28/15-C

07/23/14-C 11/19/14-C 12/17/14-C 01/28/15-C 05/27/15-C 09/23/15-C 05/25/16-C 07/27/16-C 12/21/16-C 04/26/17-C 05/24/17-C 11/15/17-C

02/28/18-C 04/25/18-C

#### **METROPOLITAN TRANSPORTATION COMMISSION T4 New Federal Act FIRST CYCLE Programming** STP/CMAQ/TE/RTIP/CMIA Funding \*\* MTC Resolution 3925 Project List\*\*\* Attachment B April 25, 2018

	Implementing	Total	Total Other	Total
Project Category and Title	Agency	STP/CMAQ	TE/RTIP/CMIA	Cycle 1
T4 FIRST CYCLE PROGRAMMING		\$589,774,420	\$115,732,000	\$705,506,420
SUBTOTAL		\$3,000,000	\$0	\$3,000,000
Public Education/Outreach				
Public Education Outreach including SB1339 Implementation	MTC	\$2,843,000	\$0	\$2,843,000
Public Education Outreach including SB1339 Implementation	BAAQMD	\$400,000	\$0	\$400,000
Electric Vehicle Promotional Campaign	MTC	\$925,000	\$0	\$925,000
Smart Driving Pilot Program	MTC	\$260,000	\$0	\$260,000
Spare the Air Youth Program 1	MTC	\$3,065,000	\$0	\$3,065,000
Spare the Air Youth Program 2	MTC	\$208,000	\$0	\$208,000
Spare the Air	BAAQMD	\$3,700,000	\$0	\$3,700,000
SUBTOTAL		\$11,401,000	\$0	\$11,401,000
Safe Routes To Schools - Regional Competitive				
The BikeMobile: A Bike Repair and Encouragement Vehicle	ACTC	\$500,000	\$0	\$500,000
Venetia Valley School SR2S Imps (Green Ways to School Through Social		\$383,000	\$0	\$383,000
Bay Area School Transportation Collaborative	ACWMA	\$867,000 \$250,000	\$0 \$0	\$867,000 \$250,000
Education and Encouragement School Route Maps SUBTOTAL	STA	\$2,000,000	\$0 \$0	\$2,000,000
Safe Routes To Schools - County		\$2,000,000	φ0	\$2,000,000
Specific projects TBD by CMAs				
Alameda County Safe Routes to School Program	ACTC	\$2,069,065	\$0	\$2,069,065
ACE Preventive Maintenance (for local funds directed to Alameda SR2S)	ACE	\$2,009,003 \$1,150,935	\$0 \$0	\$1,150,935
Brentwood School Area Safety Improvements	Brentwood	\$1,130,933 \$432,000	\$0 \$0	\$432,000
Montalvin Manor Pedestrian and Transit Access Improvements	Contra Costa County	\$265,000	\$0 \$0	\$265,000
San Ramon Valley Street Smarts' Safe Routes to School Program	Danville	\$265,000 \$365,000	\$0 \$0	\$265,000 \$365,000
Moraga Way Pedestrian Pathway	Orinda	\$365,000 \$166,000	\$0 \$0	\$365,000 \$166,000
Lisa Lane Sidewalk Project	Pleasant Hill	\$250,000	\$0 \$0	\$250,000
Central-East County Safe Routes to School Program	Pleasant Hill	\$250,000 \$725,000	\$0 \$0	\$250,000 \$725,000
Richmond Safe Routes to School Cycle 2 Project	Richmond	\$264,000	\$0 \$0	\$264,000 \$264,000
Marin Strawberry Point School - Strawberry Drive Pedestrian Imps	TAM	\$475,000	\$0 \$0	\$475,000 \$475,000
Napa County Safe Routes to School Program Expansion	NCTPA	\$315,000	\$0 \$0	\$315,000 \$315,000
San Francisco Safe Routes to School Education and Outreach	SF Dept. of Public Health	\$500,000	\$0 \$0	\$515,000 \$500,000
Sunset and AP Giannini Safe Routes to School Improvements	SFMTA	\$579,000 \$579,000	\$0 \$0	\$500,000 \$579,000
San Mateo County Safe Routes to School Program	CCAG	\$1,429,000	\$0 \$0	\$1,429,000 \$1,429,000
Mountain View VERBS Program	Mountain View	\$500,000	\$0 \$0	\$500,000
Palo Alto Safe Routes to School	Palo Alto	\$528,000	\$0 \$0	\$500,000 \$528,000
San Jose Walk N' Roll - Non Infrastructure	San Jose	\$943,000	\$0 \$0	\$943,000
San Jose Walk N' Roll - Safe Access	San Jose	\$568,000	\$0 \$0	\$568,000
Santa Clara VERBS Program	Santa Clara (City)	\$500,000	\$0 \$0	\$500,000
Santa Clara VERBS Program  Santa Clara County Safe Routes to School Program	Santa Clara (City) Santa Clara County	\$1,000,000	\$0 \$0	\$1,000,000
Suisun City - Grizzly Island Trail	Suisun City	\$300,000	\$0 \$0	\$300,000
STA - Solano County Safe Routes to School Program	STA	\$642,000	\$0 \$0	\$500,000 \$642,000
Sonoma County-wide Safe Routes to Schools Improvements	Sonoma County	\$1,034,000	\$0 \$0	\$1,034,000
SUBTOTAL	Soriorna Country	\$15,000,000	\$0	\$15,000,000
Innovative Grants		Ψ13/000/000	Ψ	Ψ13/000/000
Berkeley Transportation Action Plan (B-TAP)	Berkeley	\$2,000,000	\$0	\$2,000,000
Shore Power Initiative	Port of Oakland	\$3,000,000	\$0 \$0	\$3,000,000
Local Government Electric Vehicle (EV) Fleet Replacement	Alameda County	\$2,808,000	\$0 \$0	\$2,808,000
Bicycle-Sharing Pilot Program	BAAQMD	\$5,440,098	\$0 \$0	\$5,440,098
Bicycle-Sharing Program (Phase II)	MTC	\$319,636	\$0 \$0	\$319,636
Downtown Parking Technology (for San Mateo Dr Complete Streets)	San Mateo (City)	\$500,000	\$0 \$0	\$500,000
Cold-In-Place (CIP) Pavement Recycling	Napa (City)	\$2,000,000	\$0 \$0	\$2,000,000
Bus Automated Vehicle Locators (AVLs)	Santa Rosa	\$600,000	\$0 \$0	\$600,000
Dynamic Rideshare	SCTA	\$2,375,000	\$0 \$0	\$2,375,000
eFleet: Electric Vehicle (EV) Car Sharing Electrified	SFCTA	\$1,700,000	\$0 \$0	\$1,700,000
Public-Private Partnership TDM	SFCTA	\$750,000	\$0 \$0	\$750,000
SFgo	SFMTA	\$20,000,000	\$0 \$0	\$20,000,000
TDM Strategies for Redwood City	SamTrans	\$1,487,000	\$0 \$0	\$1,487,000
San Jose Transportation Demand Management	San Jose	\$1,500,000	\$0 \$0	\$1,500,000
Bike Share in Emerging Communities	TBD	\$1,916,000	\$0 \$0	\$1,916,000
Bike Share Capital and Outreach - Implementation	MTC	\$1,910,000 \$75,000	\$0 \$0	\$1,910,000 \$75,000
Fremont: Various Streets and Roads Rehab (for Fremont Bike Share)	Fremont	\$659,000 \$659,000	\$0 \$0	\$659,000
Bike Share Capital and Outreach - Richmond (Funding Exchange)	MTC/ Richmond	\$039,000 \$0	\$1,024,000	\$1,024,000
Since Share cupital and Sudicuci. McIlliona (Funding Excitatinge)	c/ Natimoria	<b>\$</b> 0	Ψ1,027,000	Ψ1,021,000

MTC Resolution No. 3925, Attachment B Adopted: 10/28/09-C

**METROPOLITAN TRANSPORTATION COMMISSION T4 New Federal Act FIRST CYCLE Programming** STP/CMAQ/TE/RTIP/CMIA Funding \*\* MTC Resolution 3925 Project List\*\*\* Attachment B

April 25, 2018

Adopted: 10/28/09-C Revised: 12/16/09-C 07/28/10-C 09/22/10-C 10/27/10-C 02/23/10-C 03/23/11-C 05/25/11-C 06/22/11-C 09/28/11-C 10/26/11-C 01/25/12-C 02/22/12-C 03/28/12-C 04/25/12-C 06/27/12-C 07/25/12-C 09/26/12-C 02/27/13-C 05/22/13-C 09/25/13-C 12/18/13-C 02/26/14-C 03/26/14-C 04/23/14-C 05/28/14-C 07/23/14-C 11/19/14-C 12/17/14-C 01/28/15-C 07/23/14-C 11/19/14-C 12/17/14-C 01/28/15-C 05/27/15-C 09/23/15-C 05/25/16-C 07/27/16-C 12/21/16-C 04/26/17-C 05/24/17-C 11/15/17-C

02/28/18-C 04/25/18-C

	Implementing	Total	Total Other	Total
Project Category and Title	Agency	STP/CMAQ	TE/RTIP/CMIA	Cycle 1
T4 FIRST CYCLE PROGRAMMING		\$589,774,420	\$115,732,000	\$705,506,420
Bike Share Capital and Outreach - SMART Corridor (Funding Exchange)	MTC/ SCTA/ TAM	\$0	\$826,000	\$826,000
Stewart's Point Rancheria Inter-tribal Electric Vehicles (Funding Exchange)	Stewart's Point Rancheria	\$0	\$376,000	\$376,000
SUBTOTAL Climate Action Program Evaluation		\$47,129,734	\$2,226,000	\$49,355,734
Climate Action Program Evaluation	MTC	\$3,200,000	\$0	\$3,200,000
SUBTOTAL		\$3,200,000	\$0	\$3,200,000
4. CLIMATE CHANGE INITIATIVES (CCI)	TOTAL:	\$81,730,734	\$2,226,000	\$83,956,734
5. REGIONAL BICYCLE PROGRAM (RBP) *				
Bike/Ped Program Specific projects TBD by County CMAs				
Bicycle - Alameda - Block Grant RBP Implementation	ACTC	\$153,000	\$0	\$153,000
Bicycle - Contra Costa - Block Grant RBP Implementation	CCTA	\$47,000	<b>\$</b> 0	\$47,000
Bicycle - Marin - Block Grant RBP Implementation	TAM	\$66,000	\$0	\$66,000
Bicycle - Napa - Block Grant RBP Implementation	NCTPA	\$24,000	\$0 #0	\$24,000
Bicycle - San Francisco - Block Grant RBP Implementation Bicycle - San Mateo - Block Grant RBP Implementation	SFCTA SMCCAG	\$55,000 \$70,000	\$0 \$0	\$55,000 \$70,000
Bicycle - Santa Clara - Block Grant RBP Implementation	SCVTA	\$186,000	\$0 \$0	\$186,000
Bicycle - Solano - Block Grant RBP Implementation	STA	\$54,000	\$0	\$54,000
Bicycle - Sonoma - Block Grant RBP Implementation	SCTA	\$49,000	\$0	\$49,000
Albany - Buchanan Street Bicycle and Pedestrian Path	Albany	\$1,702,000	\$0	\$1,702,000
Oakland - Various Streets Resurfacing and Bike Lanes (Complete Streets) Pleasanton - Foothill Road at I-580 Bicycle Lane Gap Closure	Oakland Pleasanton	\$435,000 \$709,000	\$0 \$0	\$435,000 \$709,000
Union City Blvd Bicycle Lanes Phase I	Union City	\$860,000	\$0 \$0	\$860,000
Concord - Monument Blvd Corridor Shared Use Trail	Concord	\$486,000	\$0	\$486,000
Concord - Monument Blvd Corridor Pedestrian and Bikeway Network	Concord	\$180,000	\$0	\$180,000
Pittsburg - North Parkside Drive Bicycle & Pedestrian Facilities	Pittsburg Richmond	\$900,000	\$0	\$900,000
Richmond - Barrett Avenue Bicycle Lanes Larkspur - Dougherty Drive Bikeway	Larkspur	\$600,000 \$85,000	\$0 \$0	\$600,000 \$85,000
Sausalito - US 101 Off-Ramp/Brideway/Gate 6 Bicycle Traffic Imps	Sausalito	\$88,000	\$0 \$0	\$88,000
TAM - Central Marin Ferry Connection	TAM	\$1,410,000	\$0	\$1,410,000
Napa - Lincoln Avenue Bicycle Lanes	City of Napa	\$170,000	\$0	\$170,000
Napa - California Blvd Bicycle Lanes Napa County - Valley Vine Trail Bicycle Path	City of Napa NCTPA	\$200,000 \$211,000	\$0 \$0	\$200,000 \$211,000
San Francisco - Marina Green Trail Improvements	SFDPW	\$988,000	\$0 \$0	\$988,000
San Francisco - Cargo Way Bicycle Improvements	Port of San Francisco	\$185,000	\$0	\$185,000
Half Moon Bay - SR-1 Bicycle / Pedestrian Trail	Half Moon Bay	\$420,000	\$0	\$420,000
Redwood City - Bair Island Bay Trail Gap Closure	Redwood City	\$337,000	\$0 \$0	\$337,000
Redwood City - Skyway/Shoreway Bicycle Lanes and Imps. South San Francisco - Bicycle Lanes Gap Closure	Redwood City South San Francisco	\$256,000 \$261,000	\$0 \$0	\$256,000 \$261,000
Campbell Ave Bicycle Lane and Sidewalk	Campbell	\$424,000	\$0 \$0	\$424,000
Gilroy - Western Ronan Channel and Lions Creek Bicycle/Ped Trail	Gilroy	\$672,000	\$0	\$672,000
San Jose - Los Gatos Creek Reach 5 Trail	San Jose	\$1,200,000	\$0	\$1,200,000
San Jose San Carlos Multimodal Streetscape - Phase II Santa Clara - San Tomas Aquino Creek Trail Reach 4 Trail Imps	San Jose Santa Clara City	\$50,000 \$1,258,000	\$0 \$0	\$50,000 \$1,258,000
Santa Clara - San Tomas Aquino Creek Spur Trail Imps.	Santa Clara City Santa Clara City	\$1,081,000	\$0 \$0	\$1,081,000
Sunnyvale - Hendy Ave Improvements (Complete Streets)	Sunnyvale	\$437,000	\$0	\$437,000
Fairfield - Linear Park Path Alternate Route (Nightingale Drive)	Fairfield	\$221,000	\$0	\$221,000
Suisun City - Grizzly Island Trail Project Healdsburg - Foss Creek New Pathway Segment 6	Suisun City	\$814,000	\$0	\$814,000
Santa Rosa - SMART/College Ave Bike/Ped Pathway	Healdsburg Santa Rosa	\$876,000 \$948,000	\$0 \$0	\$876,000 \$948,000
Sonoma County - SMART Hearn Ave Bike/Ped Trail	Sonoma Co. Reg Parks	\$620,000	\$0 \$0	\$620,000
Berkeley Bay Trail (TE)	Berkeley	\$0	\$1,557,000	\$1,557,000
Pleasant Hill Road Bicycle/Pedestrian Safety Improvements (TE)	Lafayette	\$0 #0	\$1,009,000	\$1,009,000
Sir Francis Drake Class II Bike Lane (TE) North Yountville Bike Route and Sidewalk Extension (TE)	Marin County Yountville	\$0 \$0	\$294,000 \$183,000	\$294,000 \$183,000
San Francisco Bicycle Parking Program (Mission/Citywide) (TE)	San Francisco MTA	\$0 \$0	\$235,000	\$235,000
Church and Duboce Bicycle / Ped Enhancements	San Francisco MTA	\$0	\$388,000	\$388,000
San Francisco - Pedestrian Safety & Encouragement Campaign	San Francisco MTA	\$0	\$174,000	\$174,000
San Mateo County Bicycle/Pedestrian Enhancements (TE)	San Mateo County	\$0 #0	\$200,000 \$637,000	\$200,000
Bayshore Bicycle Lane Gilroy Schools Pedestrian and Bicycle Lane Access Improvements (TE)	Brisbane Gilroy	\$0 \$0	\$627,000 \$697,000	\$627,000 \$697,000
Safe Routes to Schools, Pedestrian and Bicycle Improvements (TE)	Los Altos Hills	\$0 \$0	\$467,000	\$467,000 \$467,000
Campbell Hacienda Avenue Streetscape and Bicycle Imps (TE)	Campbell	\$0	\$159,000	\$159,000
Milpitas Escuela Parkway Bicycle and Pedestrian Enhancements (TE)	Milpitas	\$0	\$501,000	\$501,000

METROPOLITAN TRANSPORTATION COMMISSION
T4 New Federal Act FIRST CYCLE Programming
STP/CMAQ/TE/RTIP/CMIA Funding \*\*
MTC Resolution 3925
Project List\*\*\*
Attachment B

April 25, 2018

MTC Resolution No. 3925, Attachment B
Adopted: 10/28/09-C
Revised: 12/16/09-C
07/28/10-C 09/22/10-C 10/27/10-C 02/23/10-C
03/23/11-C 05/25/11-C 06/22/11-C 09/28/11-C
10/26/11-C 01/25/12-C 02/22/12-C 03/28/12-C
04/25/12-C 06/27/12-C 07/25/12-C 09/26/12-C
02/27/13-C 05/22/13-C 09/25/13-C 12/18/13-C
02/26/14-C 03/26/14-C 04/23/14-C 05/28/14-C
07/23/14-C 11/19/14-C 12/17/14-C 01/28/15-C
05/27/15-C 09/23/15-C 05/25/16-C 07/27/16-C
12/21/16-C 04/26/17-C 05/24/17-C 11/15/17-C
02/28/18-C 04/25/18-C

Project Category and Title	Implementing Agency	Total STP/CMAQ	Total Other TE/RTIP/CMIA	Total Cycle 1
T4 FIRST CYCLE PROGRAMMING		\$589,774,420	\$115,732,000	\$705,506,420
Fairfield/Vacaville Station Ped and Bicycle Track Crossing Enhancements (TE) Dixon West B Street Bike/Ped Undercrossing (TE)	Fairfield STA	\$0 \$0	\$400,000 \$77,000	\$400,000 \$77,000
Copeland Creek Bicycle Path Reconstruction (TE)	Rohnert Park	\$0 \$0	\$77,000 \$581,000	\$77,000 \$581,000
SUBTOTAL		\$19,788,000	\$7,549,000	\$27,337,000
5. REGIONAL BICYCLE PROGRAM (RBP)  * NOTE: Degional Bicycle Program CTD find administrated by County CMAs as party	TOTAL:		\$7,549,000	\$27,337,000

<sup>\*</sup> NOTE: Regional Bicycle Program STP fund administered by County CMAs as part of the Block Grant Program.

<sup>\*</sup> NOTE: Regional Bicycle Program TE funds to be programmed by County CMAs in 2010 RTIP

6. TRANSPORTATION FOR LIVABLE COMMUNITES (TLC) *				
TLC / Station Area Planning Implementation				
ABAG Station Area Planning Implementation	ABAG	\$450,000	\$0	\$450,000
MTC Station Area Planning Implementation	MTC	\$402,110	\$0	\$402,110
Station Area Plans			·	, ,
Central Fremont – City Center	Fremont	\$224,000	\$0	\$224,000
South Fremont/Warm Springs BART Station	Fremont	\$276,000	\$0	\$276,000
Walnut Creek BART	Walnut Creek	\$500,000	\$0	\$500,000
San Francisco Central Corridor, So. segment of the Central Subway	San Francisco	\$68,000	\$0	\$68,000
San Francisco Market Street (Steuart St. to Octavia Blvd.)	San Francisco	\$300,000	\$0	\$300,000
Downtown South San Francisco / Caltrain Station	South San Francisco	\$600,000	\$0	\$600,000
Lawrence Station Area / Sunnyvale and Santa Clara	Sunnyvale	\$450,000	\$0	\$450,000
Priority Development Area (PDA) Planning	,	, ,	·	' '
Alameda Naval Air Station	Alameda (City)	\$200,000	\$0	\$200,000
Ashland East 14th Street/Mission Blvd	Alameda County	\$400,000	\$0	\$400,000
Warm Springs/South Fremont BART	Fremont	\$300,000	\$0	\$300,000
Concord Downtown BART	Concord	\$480,000	\$0	\$480,000
Concord Naval Weapons Station/N. Concord BART	Concord	\$240,000	\$0	\$240,000
South Richmond	Richmond	\$496,000	\$0	\$496,000
Treasure Island Mobility Management	San Francisco	\$500,000	\$0	\$500,000
San Francisco Central Corridor EIR Augmentation	San Francisco	\$200,000	\$0	\$200,000
El Camino/San Antonio	Mountain View	\$400,000	\$0	\$400,000
Central Rohnert Park	Rohnert Park	\$448,000	\$0	\$448,000
MTC PDA Planning Implementation	MTC	\$1,101,000	\$0	\$1,101,000
ABAG PDA Planning Implementation	ABAG	\$609,890	\$0	\$609,890
Smart Growth Technical Assistance Program	MTC	\$360,000	\$0	\$360,000
Smart Growth Technical Assistance Program	1110	Ψ300,000	ΨΟ	Ψ300,000
SUBTOTAL	THE	\$9,005,000	\$0 \$0	\$9,005,000
	1110		· ·	
SUBTOTAL	MTC		· ·	
SUBTOTAL  Transit Oriented Development (TOD)		\$9,005,000	\$0	\$9,005,000
SUBTOTAL  Transit Oriented Development (TOD)  Transit Oriented Affordable Housing (TOAH) (Funding Exchange)		\$9,005,000 \$0	\$10,000,000	\$9,005,000 \$10,000,000
SUBTOTAL  Transit Oriented Development (TOD)  Transit Oriented Affordable Housing (TOAH) (Funding Exchange)  SUBTOTAL		\$9,005,000 \$0	\$10,000,000	\$9,005,000 \$10,000,000
SUBTOTAL  Transit Oriented Development (TOD)  Transit Oriented Affordable Housing (TOAH) (Funding Exchange)  SUBTOTAL  Regional Transportation for Livable Communities (TLC) Program	мтс	\$9,005,000 \$0 \$0	\$10,000,000 \$10,000,000	\$9,005,000 \$10,000,000 \$10,000,000
SUBTOTAL  Transit Oriented Development (TOD)  Transit Oriented Affordable Housing (TOAH) (Funding Exchange)  SUBTOTAL  Regional Transportation for Livable Communities (TLC) Program  West Dublin BART Station Golden Gate Dr Streetscape Enhancements	MTC BART	\$9,005,000 \$0 \$0 \$860,000	\$10,000,000 \$10,000,000 \$0	\$9,005,000 \$10,000,000 \$10,000,000 \$860,000
SUBTOTAL  Transit Oriented Development (TOD)  Transit Oriented Affordable Housing (TOAH) (Funding Exchange)  SUBTOTAL  Regional Transportation for Livable Communities (TLC) Program  West Dublin BART Station Golden Gate Dr Streetscape Enhancements  Berkeley Downtown BART Plaza and Transit Area Imps	MTC  BART BART / Berkeley	\$9,005,000 \$0 \$860,000 \$1,805,000 \$647,000	\$10,000,000 \$10,000,000 \$0 \$0 \$0	\$9,005,000 \$10,000,000 \$10,000,000 \$860,000 \$1,805,000 \$647,000
SUBTOTAL  Transit Oriented Development (TOD)  Transit Oriented Affordable Housing (TOAH) (Funding Exchange)  SUBTOTAL  Regional Transportation for Livable Communities (TLC) Program  West Dublin BART Station Golden Gate Dr Streetscape Enhancements  Berkeley Downtown BART Plaza and Transit Area Imps  West Dublin BART Station Golden Gate Dr Streetscape Enhancements	MTC  BART BART / Berkeley Dublin	\$9,005,000 \$0 \$0 \$860,000 \$1,805,000 \$647,000 \$1,800,000	\$10,000,000 \$10,000,000 \$0 \$0 \$0 \$0 \$0	\$9,005,000 \$10,000,000 \$10,000,000 \$860,000 \$1,805,000 \$647,000 \$1,800,000
Transit Oriented Development (TOD) Transit Oriented Affordable Housing (TOAH) (Funding Exchange) SUBTOTAL  Regional Transportation for Livable Communities (TLC) Program West Dublin BART Station Golden Gate Dr Streetscape Enhancements Berkeley Downtown BART Plaza and Transit Area Imps West Dublin BART Station Golden Gate Dr Streetscape Enhancements South Hayward BART / Dixon St Streetscape and Access Imps Livermore RxR Depot Restoration (for Livermore Land Banking)	MTC  BART BART / Berkeley Dublin Hayward	\$9,005,000 \$0 \$0 \$860,000 \$1,805,000 \$647,000 \$1,800,000 \$2,500,000	\$0 \$10,000,000 \$10,000,000 \$0 \$0 \$0 \$0 \$0	\$9,005,000 \$10,000,000 \$10,000,000 \$860,000 \$1,805,000 \$647,000 \$1,800,000 \$2,500,000
Transit Oriented Development (TOD) Transit Oriented Affordable Housing (TOAH) (Funding Exchange) SUBTOTAL  Regional Transportation for Livable Communities (TLC) Program West Dublin BART Station Golden Gate Dr Streetscape Enhancements Berkeley Downtown BART Plaza and Transit Area Imps West Dublin BART Station Golden Gate Dr Streetscape Enhancements South Hayward BART / Dixon St Streetscape and Access Imps Livermore RxR Depot Restoration (for Livermore Land Banking) Lakeside Complete Streets and Road Diet	MTC  BART BART / Berkeley Dublin Hayward Livermore	\$9,005,000 \$0 \$0 \$860,000 \$1,805,000 \$647,000 \$1,800,000 \$2,500,000 \$2,200,000	\$0 \$10,000,000 \$10,000,000 \$0 \$0 \$0 \$0 \$0 \$0	\$9,005,000 \$10,000,000 \$10,000,000 \$860,000 \$1,805,000 \$647,000 \$1,800,000 \$2,500,000 \$2,200,000
Transit Oriented Development (TOD) Transit Oriented Affordable Housing (TOAH) (Funding Exchange) SUBTOTAL  Regional Transportation for Livable Communities (TLC) Program West Dublin BART Station Golden Gate Dr Streetscape Enhancements Berkeley Downtown BART Plaza and Transit Area Imps West Dublin BART Station Golden Gate Dr Streetscape Enhancements South Hayward BART / Dixon St Streetscape and Access Imps Livermore RxR Depot Restoration (for Livermore Land Banking) Lakeside Complete Streets and Road Diet San Leandro BART-Downtown Pedestrian Interface Imp	MTC  BART BART / Berkeley Dublin Hayward Livermore Oakland San Leandro	\$9,005,000 \$0 \$0 \$860,000 \$1,805,000 \$647,000 \$1,800,000 \$2,500,000 \$2,200,000 \$4,610,000	\$0 \$10,000,000 \$10,000,000 \$0 \$0 \$0 \$0 \$0 \$0 \$0	\$9,005,000 \$10,000,000 \$10,000,000 \$860,000 \$1,805,000 \$647,000 \$1,800,000 \$2,500,000 \$2,200,000 \$4,610,000
Transit Oriented Development (TOD) Transit Oriented Affordable Housing (TOAH) (Funding Exchange) SUBTOTAL  Regional Transportation for Livable Communities (TLC) Program West Dublin BART Station Golden Gate Dr Streetscape Enhancements Berkeley Downtown BART Plaza and Transit Area Imps West Dublin BART Station Golden Gate Dr Streetscape Enhancements South Hayward BART / Dixon St Streetscape and Access Imps Livermore RxR Depot Restoration (for Livermore Land Banking) Lakeside Complete Streets and Road Diet San Leandro BART-Downtown Pedestrian Interface Imp Union City Intermodal Station East Plaza	MTC  BART BART / Berkeley Dublin Hayward Livermore Oakland San Leandro Union City	\$9,005,000 \$0 \$0 \$860,000 \$1,805,000 \$647,000 \$1,800,000 \$2,500,000 \$2,200,000 \$4,610,000 \$4,450,000	\$0 \$10,000,000 \$10,000,000 \$0 \$0 \$0 \$0 \$0 \$0 \$0	\$9,005,000 \$10,000,000 \$10,000,000 \$860,000 \$1,805,000 \$647,000 \$1,800,000 \$2,500,000 \$2,200,000 \$4,610,000 \$4,450,000
Transit Oriented Development (TOD) Transit Oriented Affordable Housing (TOAH) (Funding Exchange) SUBTOTAL  Regional Transportation for Livable Communities (TLC) Program West Dublin BART Station Golden Gate Dr Streetscape Enhancements Berkeley Downtown BART Plaza and Transit Area Imps West Dublin BART Station Golden Gate Dr Streetscape Enhancements South Hayward BART / Dixon St Streetscape and Access Imps Livermore RxR Depot Restoration (for Livermore Land Banking) Lakeside Complete Streets and Road Diet San Leandro BART-Downtown Pedestrian Interface Imp Union City Intermodal Station East Plaza Concord Commerce Ave Complete Streets	MTC  BART BART / Berkeley Dublin Hayward Livermore Oakland San Leandro Union City Concord	\$9,005,000 \$0 \$0 \$860,000 \$1,805,000 \$647,000 \$1,800,000 \$2,500,000 \$2,200,000 \$4,610,000 \$4,450,000 \$1,440,000	\$0 \$10,000,000 \$10,000,000 \$0 \$0 \$0 \$0 \$0 \$0 \$0 \$0 \$0 \$0 \$0 \$0	\$9,005,000 \$10,000,000 \$10,000,000 \$860,000 \$1,805,000 \$647,000 \$1,800,000 \$2,500,000 \$2,200,000 \$4,610,000 \$4,450,000 \$1,440,000
Transit Oriented Development (TOD) Transit Oriented Affordable Housing (TOAH) (Funding Exchange) SUBTOTAL  Regional Transportation for Livable Communities (TLC) Program West Dublin BART Station Golden Gate Dr Streetscape Enhancements Berkeley Downtown BART Plaza and Transit Area Imps West Dublin BART Station Golden Gate Dr Streetscape Enhancements South Hayward BART / Dixon St Streetscape and Access Imps Livermore RxR Depot Restoration (for Livermore Land Banking) Lakeside Complete Streets and Road Diet San Leandro BART-Downtown Pedestrian Interface Imp Union City Intermodal Station East Plaza Concord Commerce Ave Complete Streets Richmond Nevin Avenue Imps	MTC  BART BART / Berkeley Dublin Hayward Livermore Oakland San Leandro Union City Concord Richmond	\$9,005,000 \$0 \$0 \$860,000 \$1,805,000 \$647,000 \$1,800,000 \$2,500,000 \$2,200,000 \$4,610,000 \$4,450,000 \$1,440,000 \$2,654,000	\$0 \$10,000,000 \$10,000,000 \$0 \$0 \$0 \$0 \$0 \$0 \$0 \$0 \$0 \$0 \$0 \$0	\$9,005,000 \$10,000,000 \$10,000,000 \$860,000 \$1,805,000 \$647,000 \$1,800,000 \$2,500,000 \$2,200,000 \$4,610,000 \$4,450,000 \$1,440,000 \$2,654,000
Transit Oriented Development (TOD) Transit Oriented Affordable Housing (TOAH) (Funding Exchange) SUBTOTAL  Regional Transportation for Livable Communities (TLC) Program West Dublin BART Station Golden Gate Dr Streetscape Enhancements Berkeley Downtown BART Plaza and Transit Area Imps West Dublin BART Station Golden Gate Dr Streetscape Enhancements South Hayward BART / Dixon St Streetscape and Access Imps Livermore RxR Depot Restoration (for Livermore Land Banking) Lakeside Complete Streets and Road Diet San Leandro BART-Downtown Pedestrian Interface Imp Union City Intermodal Station East Plaza Concord Commerce Ave Complete Streets Richmond Nevin Avenue Imps SF South of Market Alleyways Imp, Phase 2	MTC  BART BART / Berkeley Dublin Hayward Livermore Oakland San Leandro Union City Concord Richmond San Francisco	\$9,005,000 \$0 \$0 \$860,000 \$1,805,000 \$647,000 \$1,800,000 \$2,500,000 \$2,200,000 \$4,610,000 \$4,450,000 \$1,440,000 \$2,654,000 \$1,381,000	\$0 \$10,000,000 \$10,000,000 \$0 \$0 \$0 \$0 \$0 \$0 \$0 \$0 \$0 \$0 \$0 \$0	\$9,005,000 \$10,000,000 \$10,000,000 \$860,000 \$1,805,000 \$647,000 \$1,800,000 \$2,500,000 \$2,200,000 \$4,610,000 \$4,450,000 \$1,440,000 \$2,654,000 \$1,381,000
Transit Oriented Development (TOD) Transit Oriented Affordable Housing (TOAH) (Funding Exchange) SUBTOTAL  Regional Transportation for Livable Communities (TLC) Program West Dublin BART Station Golden Gate Dr Streetscape Enhancements Berkeley Downtown BART Plaza and Transit Area Imps West Dublin BART Station Golden Gate Dr Streetscape Enhancements South Hayward BART / Dixon St Streetscape and Access Imps Livermore RxR Depot Restoration (for Livermore Land Banking) Lakeside Complete Streets and Road Diet San Leandro BART-Downtown Pedestrian Interface Imp Union City Intermodal Station East Plaza Concord Commerce Ave Complete Streets Richmond Nevin Avenue Imps SF South of Market Alleyways Imp, Phase 2 SF 24th Street/Mission BART Plaza and Pedestrian Imps	MTC  BART BART / Berkeley Dublin Hayward Livermore Oakland San Leandro Union City Concord Richmond San Francisco San Francisco	\$9,005,000 \$0 \$0 \$860,000 \$1,805,000 \$647,000 \$1,800,000 \$2,500,000 \$2,200,000 \$4,610,000 \$4,450,000 \$1,440,000 \$2,654,000 \$1,381,000 \$2,109,000	\$0 \$10,000,000 \$10,000,000 \$0 \$0 \$0 \$0 \$0 \$0 \$0 \$0 \$0 \$0 \$0 \$0	\$9,005,000 \$10,000,000 \$10,000,000 \$860,000 \$1,805,000 \$647,000 \$1,800,000 \$2,500,000 \$2,200,000 \$4,610,000 \$4,450,000 \$1,440,000 \$2,654,000 \$1,381,000 \$2,109,000
Transit Oriented Development (TOD) Transit Oriented Affordable Housing (TOAH) (Funding Exchange) SUBTOTAL  Regional Transportation for Livable Communities (TLC) Program West Dublin BART Station Golden Gate Dr Streetscape Enhancements Berkeley Downtown BART Plaza and Transit Area Imps West Dublin BART Station Golden Gate Dr Streetscape Enhancements South Hayward BART / Dixon St Streetscape and Access Imps Livermore RxR Depot Restoration (for Livermore Land Banking) Lakeside Complete Streets and Road Diet San Leandro BART-Downtown Pedestrian Interface Imp Union City Intermodal Station East Plaza Concord Commerce Ave Complete Streets Richmond Nevin Avenue Imps SF South of Market Alleyways Imp, Phase 2 SF 24th Street/Mission BART Plaza and Pedestrian Imps SF Market and Haight Street Transit and Pedestrian Imps	MTC  BART BART / Berkeley Dublin Hayward Livermore Oakland San Leandro Union City Concord Richmond San Francisco San Francisco San Francisco	\$9,005,000 \$0 \$0 \$860,000 \$1,805,000 \$647,000 \$1,800,000 \$2,500,000 \$2,200,000 \$4,610,000 \$4,450,000 \$1,440,000 \$2,654,000 \$1,381,000 \$2,109,000 \$2,800,000	\$0 \$10,000,000 \$10,000,000 \$0 \$0 \$0 \$0 \$0 \$0 \$0 \$0 \$0 \$0 \$0 \$0	\$9,005,000 \$10,000,000 \$10,000,000 \$860,000 \$1,805,000 \$647,000 \$1,800,000 \$2,500,000 \$2,200,000 \$4,610,000 \$4,450,000 \$1,440,000 \$2,654,000 \$1,381,000 \$2,109,000 \$2,800,000
Transit Oriented Development (TOD) Transit Oriented Affordable Housing (TOAH) (Funding Exchange) SUBTOTAL  Regional Transportation for Livable Communities (TLC) Program West Dublin BART Station Golden Gate Dr Streetscape Enhancements Berkeley Downtown BART Plaza and Transit Area Imps West Dublin BART Station Golden Gate Dr Streetscape Enhancements South Hayward BART / Dixon St Streetscape and Access Imps Livermore RxR Depot Restoration (for Livermore Land Banking) Lakeside Complete Streets and Road Diet San Leandro BART-Downtown Pedestrian Interface Imp Union City Intermodal Station East Plaza Concord Commerce Ave Complete Streets Richmond Nevin Avenue Imps SF South of Market Alleyways Imp, Phase 2 SF 24th Street/Mission BART Plaza and Pedestrian Imps SF Market and Haight Street Transit and Pedestrian Imps SF Phelan Public Plaza and Transit-Oriented Development	MTC  BART BART / Berkeley Dublin Hayward Livermore Oakland San Leandro Union City Concord Richmond San Francisco San Francisco San Francisco San Francisco	\$9,005,000 \$0 \$0 \$860,000 \$1,805,000 \$647,000 \$1,800,000 \$2,500,000 \$2,200,000 \$4,610,000 \$4,450,000 \$1,440,000 \$2,654,000 \$1,381,000 \$2,109,000 \$2,800,000 \$1,120,000	\$0 \$10,000,000 \$10,000,000 \$0 \$0 \$0 \$0 \$0 \$0 \$0 \$0 \$0 \$0 \$0 \$0	\$9,005,000 \$10,000,000 \$10,000,000 \$860,000 \$1,805,000 \$647,000 \$1,800,000 \$2,500,000 \$2,200,000 \$4,610,000 \$4,450,000 \$1,440,000 \$2,654,000 \$1,381,000 \$2,109,000 \$2,800,000 \$1,120,000
Transit Oriented Development (TOD) Transit Oriented Affordable Housing (TOAH) (Funding Exchange) SUBTOTAL  Regional Transportation for Livable Communities (TLC) Program West Dublin BART Station Golden Gate Dr Streetscape Enhancements Berkeley Downtown BART Plaza and Transit Area Imps West Dublin BART Station Golden Gate Dr Streetscape Enhancements South Hayward BART / Dixon St Streetscape and Access Imps Livermore RxR Depot Restoration (for Livermore Land Banking) Lakeside Complete Streets and Road Diet San Leandro BART-Downtown Pedestrian Interface Imp Union City Intermodal Station East Plaza Concord Commerce Ave Complete Streets Richmond Nevin Avenue Imps SF South of Market Alleyways Imp, Phase 2 SF 24th Street/Mission BART Plaza and Pedestrian Imps SF Market and Haight Street Transit and Pedestrian Imps SF Phelan Public Plaza and Transit-Oriented Development San Carlos East Side Community Transit Connectivity	BART BART / Berkeley Dublin Hayward Livermore Oakland San Leandro Union City Concord Richmond San Francisco San Francisco San Francisco San Francisco San Francisco San Carlos	\$9,005,000 \$0 \$0 \$860,000 \$1,805,000 \$647,000 \$1,800,000 \$2,500,000 \$2,200,000 \$4,610,000 \$4,450,000 \$1,440,000 \$2,654,000 \$1,381,000 \$2,109,000 \$2,800,000 \$1,120,000 \$2,221,000	\$0 \$10,000,000 \$10,000,000 \$0 \$0 \$0 \$0 \$0 \$0 \$0 \$0 \$0 \$0 \$0 \$0	\$9,005,000 \$10,000,000 \$10,000,000 \$860,000 \$1,805,000 \$647,000 \$1,800,000 \$2,500,000 \$2,200,000 \$4,610,000 \$4,450,000 \$1,440,000 \$2,654,000 \$1,381,000 \$2,109,000 \$2,800,000 \$1,120,000 \$2,221,000
Transit Oriented Development (TOD) Transit Oriented Affordable Housing (TOAH) (Funding Exchange) SUBTOTAL  Regional Transportation for Livable Communities (TLC) Program West Dublin BART Station Golden Gate Dr Streetscape Enhancements Berkeley Downtown BART Plaza and Transit Area Imps West Dublin BART Station Golden Gate Dr Streetscape Enhancements South Hayward BART / Dixon St Streetscape and Access Imps Livermore RxR Depot Restoration (for Livermore Land Banking) Lakeside Complete Streets and Road Diet San Leandro BART-Downtown Pedestrian Interface Imp Union City Intermodal Station East Plaza Concord Commerce Ave Complete Streets Richmond Nevin Avenue Imps SF South of Market Alleyways Imp, Phase 2 SF 24th Street/Mission BART Plaza and Pedestrian Imps SF Market and Haight Street Transit and Pedestrian Imps SF Phelan Public Plaza and Transit-Oriented Development San Carlos East Side Community Transit Connectivity San Mateo Delaware Street Bike Path and Streetscape	MTC  BART BART / Berkeley Dublin Hayward Livermore Oakland San Leandro Union City Concord Richmond San Francisco San Francisco San Francisco San Francisco San Carlos San Mateo	\$9,005,000 \$0 \$0 \$860,000 \$1,805,000 \$647,000 \$1,800,000 \$2,500,000 \$4,610,000 \$4,450,000 \$1,440,000 \$2,654,000 \$1,381,000 \$2,109,000 \$2,800,000 \$1,120,000 \$605,000	\$0 \$10,000,000 \$10,000,000 \$0 \$0 \$0 \$0 \$0 \$0 \$0 \$0 \$0 \$0 \$0 \$0	\$9,005,000 \$10,000,000 \$10,000,000 \$860,000 \$1,805,000 \$647,000 \$1,800,000 \$2,500,000 \$2,200,000 \$4,610,000 \$4,450,000 \$1,440,000 \$2,654,000 \$1,381,000 \$2,109,000 \$2,800,000 \$1,120,000 \$605,000
Transit Oriented Development (TOD) Transit Oriented Affordable Housing (TOAH) (Funding Exchange) SUBTOTAL  Regional Transportation for Livable Communities (TLC) Program West Dublin BART Station Golden Gate Dr Streetscape Enhancements Berkeley Downtown BART Plaza and Transit Area Imps West Dublin BART Station Golden Gate Dr Streetscape Enhancements South Hayward BART / Dixon St Streetscape and Access Imps Livermore RxR Depot Restoration (for Livermore Land Banking) Lakeside Complete Streets and Road Diet San Leandro BART-Downtown Pedestrian Interface Imp Union City Intermodal Station East Plaza Concord Commerce Ave Complete Streets Richmond Nevin Avenue Imps SF South of Market Alleyways Imp, Phase 2 SF 24th Street/Mission BART Plaza and Pedestrian Imps SF Market and Haight Street Transit and Pedestrian Imps SF Phelan Public Plaza and Transit-Oriented Development San Carlos East Side Community Transit Connectivity	MTC  BART BART / Berkeley Dublin Hayward Livermore Oakland San Leandro Union City Concord Richmond San Francisco San Francisco San Francisco San Francisco San Carlos San Mateo San Jose	\$9,005,000 \$0 \$0 \$860,000 \$1,805,000 \$647,000 \$1,800,000 \$2,500,000 \$2,200,000 \$4,610,000 \$4,450,000 \$1,440,000 \$2,654,000 \$1,381,000 \$2,109,000 \$2,800,000 \$1,120,000 \$2,221,000	\$0 \$10,000,000 \$10,000,000 \$0 \$0 \$0 \$0 \$0 \$0 \$0 \$0 \$0 \$0 \$0 \$0	\$9,005,000 \$10,000,000 \$10,000,000 \$860,000 \$1,805,000 \$647,000 \$1,800,000 \$2,500,000 \$2,200,000 \$4,610,000 \$4,450,000 \$1,440,000 \$2,654,000 \$1,381,000 \$2,109,000 \$2,800,000 \$1,120,000 \$2,221,000

MTC Resolution No. 3925, Attachment B Adopted: 10/28/09-C

Adopted: 10/28/09-C Revised: 12/16/09-C 07/28/10-C 09/22/10-C 10/27/10-C 02/23/10-C 03/23/11-C 05/25/11-C 06/22/11-C 09/28/11-C 10/26/11-C 01/25/12-C 02/22/12-C 03/28/12-C 04/25/12-C 06/27/12-C 07/25/12-C 09/26/12-C 02/27/13-C 05/22/13-C 09/25/13-C 12/18/13-C 02/26/14-C 03/26/14-C 04/23/14-C 05/28/14-C 07/23/14-C 11/19/14-C 12/17/14-C 01/28/15-C 07/23/14-C 11/19/14-C 12/17/14-C 01/28/15-C 05/27/15-C 09/23/15-C 05/25/16-C 07/27/16-C

12/21/16-C 04/26/17-C 05/24/17-C 11/15/17-C

02/28/18-C 04/25/18-C

**METROPOLITAN TRANSPORTATION COMMISSION T4 New Federal Act FIRST CYCLE Programming** STP/CMAQ/TE/RTIP/CMIA Funding \*\* MTC Resolution 3925 Project List\*\*\* Attachment B April 25, 2018

Project Category and Title	Implementing Agency	Total STP/CMAQ	Total Other TE/RTIP/CMIA	Total Cycle 1
T4 FIRST CYCLE PROGRAMMING	r.ge.r.ey	\$589,774,420	\$115,732,000	\$705,506,420
San Jose San Carlos Multimodal Streetscape - Phase II	San Jose	\$1,342,710	\$0	\$1,342,710
Vallejo Downtown Streetscape Phase 3	Vallejo	\$400,000	\$0	\$400,000
Cotati Train Depot	Cotati	\$1,516,000	\$0	\$1,516,000
Petaluma Boulevard South Road Diet	Petaluma	\$708,000	\$0	\$708,000
Santa Rosa Downtown Station Area Utility Infrastructure Upgrade	Santa Rosa	\$1,045,000	\$0	\$1,045,000
SUBTOTAL		\$42,770,710	\$0	\$42,770,710
County Transportation for Livable Communities (TLC) Program				
Specific projects TBD by CMAs				
County TLC - Alameda - Block Grant TLC Implementation	ACTC	\$238,000	\$0	\$238,000
County TLC - Contra Costa - Block Grant TLC Implementation	CCTA	\$83,000	\$0	\$83,000
County TLC - Marin - Block Grant TLC Implementation	TAM	\$40,000	\$0	\$40,000
County TLC - Napa - Block Grant TLC Implementation	NCTPA	\$22,000	\$0	\$22,000
County TLC - San Francisco - Block Grant TLC Implementation	SFCTA	\$125,000	\$0	\$125,000
County TLC - San Mateo - Block Grant TLC Implementation	SMCCAG	\$115,000	\$0	\$115,000
County TLC - Santa Clara - Block Grant TLC Implementation	SCVTA	\$285,000	\$0	\$285,000
County TLC - Solano - Block Grant TLC Implementation	STA	\$67,000	\$0	\$67,000
County TLC - Sonoma - Block Grant TLC Implementation	SCTA	\$47,000	\$0	\$47,000
BART - MacArthur Station Entry Plaza Renovation	BART	\$625,000	\$0	\$625,000
Fremont - Midtown Catalyst Project	Fremont	\$1,600,000	\$0	\$1,600,000
Livermore - Downtown Livermore Iron Horse Trail	Livermore	\$1,566,000	\$0	\$1,566,000
Livermore - Downtown Livermore Lighting Fixtures Retrofit	Livermore	\$176,000	\$0	\$176,000
Oakland - MacArthur Blvd Streetscape	Oakland	\$1,700,000	\$0	\$1,700,000
El Cerrito - Central Ave & Liberty St Streetscape	El Cerrito	\$816,000	\$0 \$0	\$816,000
Lafayette - Downtown Pedestrian, Bicycle & Streetscape	Lafayette	\$1,690,000	\$0 \$0	\$1,690,000
Richmond Transit Village: Nevin Ave and BART Station Bike/Ped Imps	Richmond	\$1,217,000	\$0	\$1,217,000
Marin County - Various Bicycle/Ped Improvements	Marin County	\$970,000	\$0 \$0	\$970,000
American Canyon - PDA Development Plan		\$318,000	\$0 \$0	\$318,000
· ·	American Canyon			
American Canyon - Theresa Avenue Sidewalk Imps. Phase II	American Canyon	\$200,000	\$0	\$200,000
San Francisco - Folsom Streetscape (Complete Streets)	SFDPW	\$516,612	\$0	\$516,612
SF Market and Haight Street Transit and Pedestrian Imps	San Francisco	\$948,000	\$0	\$948,000
San Francisco - Broadway Streetscape Phase III (Complete Streets)	SFDPW	\$1,104,000	\$0	\$1,104,000
Second Street Complete Streets	SFDPW	\$548,388	\$0	\$548,388
Burlingame - Burlingame Ave. and Broadway Districts Streetscape	Burlingame	\$301,000	\$0	\$301,000
Daly City - Citywide Accessibility Improvements	Daly City	\$420,000	\$0	\$420,000
Millbrae - El Camino Real/Victoria Pedestrian Enhancement	Millbrae	\$355,000	\$0	\$355,000
San Bruno - Transit Corridor Pedestrian Connection Imps.	San Bruno	\$263,000	\$0	\$263,000
San Bruno - Street Medians and Grand Boulevard Imps	San Bruno	\$654,000	\$0	\$654,000
San Mateo - El Camino Real Phase 1 Improvements	San Mateo	\$503,000	\$0	\$503,000
Campbell - Winchester Blvd Streetscape Phase II	Campbell	\$1,500,000	\$0	\$1,500,000
Milpitas - Abel Street Pedestrian Improvements	Milpitas	\$788,000	\$0	\$788,000
VTA - US 101 Capitol Expressway (Exchange) ****	Santa Clara VTA	\$1,100,000	\$0	\$1,100,000
Santa Clara Co Almaden Expwy Bicycle Signal Detection (Complete Streets)		\$500,000	\$0	\$500,000
Saratoga - Saratoga Village Ped Enhancement Phase 2	Saratoga	\$1,161,000	\$0 \$0	\$1,161,000
Sunnyvale - Hendy Avenue Improvements (Complete Streets)	Sunnyvale	\$1,161,000	\$0 \$0	\$1,161,000 \$523,000
, , , , , , , , , , , , , , , , , , , ,	•		· ·	
Sunnyvale - Downtown Streetscape	Sunnyvale	\$594,000	\$0 #0	\$594,000 \$1,377,000
Vallejo - Streetscapes Improvements	Vallejo	\$1,277,000	\$0	\$1,277,000
Cotati - Downtown Streetscape	Cotati	\$1,100,000	\$0	\$1,100,000
Cotati Train Depot	Cotati	\$200,000	\$0 ¢0	\$200,000
SUBTOTAL SFPark Parking Pricing (Fund Exchange)	SFMTA	\$26,256,000	\$0 \$0	\$26,256,000 \$22,000,000
	SCITI A	\$22,000,000	· ·	\$22,000,000
SUBTOTAL  C. TRANSPORTATION FOR LIVER F. COMMUNITIES (T. C.)		\$22,000,000	\$0	
6. TRANSPORTATION FOR LIVABLE COMMUNITES (TLC)  * NOTE: Two thirds of the TLC Program administered by MTC. One third administered by C		<b>\$100,031,710</b> Block Grant Program.	\$10,000,000	\$110,031,710

7. LOCAL STREETS AND ROADS (LSR)
Pavement Technical Advisory Program (PTAP)
Pavement Management Program (PMP) MTC MTC \$4,500,000 \$1,500,000 \$4,500,000 \$1,500,000 \$0 \$0 \$6,000,000 \$6,000,000 SUBTOTAL

MTC Resolution No. 3925, Attachment B Adopted: 10/28/09-C

Adopted: 10/28/09-C Revised: 12/16/09-C 07/28/10-C 09/22/10-C 10/27/10-C 02/23/10-C 03/23/11-C 05/25/11-C 06/22/11-C 09/28/11-C 10/26/11-C 01/25/12-C 02/22/12-C 03/28/12-C 04/25/12-C 06/27/12-C 07/25/12-C 09/26/12-C 02/27/13-C 05/22/13-C 09/25/13-C 12/18/13-C 02/26/14-C 03/26/14-C 04/23/14-C 05/28/14-C 07/23/14-C 11/19/14-C 12/17/14-C 01/28/15-C 07/23/14-C 11/19/14-C 12/17/14-C 01/28/15-C 05/27/15-C 09/23/15-C 05/25/16-C 07/27/16-C

12/21/16-C 04/26/17-C 05/24/17-C 11/15/17-C

02/28/18-C 04/25/18-C

#### **METROPOLITAN TRANSPORTATION COMMISSION T4 New Federal Act FIRST CYCLE Programming** STP/CMAQ/TE/RTIP/CMIA Funding \*\* MTC Resolution 3925 Project List\*\*\* **Attachment B** April 25, 2018

Duringh Cohong would Tible	Implementing	Total	Total Other	Total
Project Category and Title	Agency	STP/CMAQ	TE/RTIP/CMIA	Cycle 1
T4 FIRST CYCLE PROGRAMMING  Endoral Aid Secondary (FAS) Commitment *		\$589,774,420	\$115,732,000	\$705,506,420
Federal Aid Secondary (FAS) Commitment * Specific projects TBD by Counties				
Alameda County - Rural Roads Pavement Rehabilitation	Alameda County	\$2,135,000	\$0	\$2,135,000
Contra Costa - Kirker Pass Road Overlay	Contra Costa County	\$1,611,000	\$0	\$1,611,000
Marin County - Novato Boulevard Resurfacing	Marin County	\$1,006,000	\$0	\$1,006,000
Napa County - Silverado Trail Pavement Rehabilitation	Napa County	\$312,000	\$0	\$312,000
Napa County - Various Streets Rehabilitation	Napa County	\$1,114,000	\$0	\$1,114,000
San Mateo County - Pescadero Creek Road Resurfacing	San Mateo County	\$1,070,000	\$0	\$1,070,000
Santa Clara County - Various Streets and Roads Pavement Rehabilitation Solano County - Pavement Overlay Program	Santa Clara County Solano County	\$2,041,000 \$1,807,000	\$0 \$0	\$2,041,000 \$1,807,000
Sonoma County - Various Streets and Roads Asphalt Overlay	Sonoma County	\$3,917,000	\$0 \$0	\$3,917,000
SUBTOTAL	Sorioma county	\$15,013,000	\$0	\$15,013,000
Local Streets and Roads (LSR) Rehabilitation **				
Specific projects TBD by CMAs				
LS&R Rehab - Alameda - Block Grant LS&R Implementation	ACTC	\$662,000	\$0	\$662,000
LS&R Rehab - Contra Costa - Block Grant LS&R Implementation	CCTA	\$215,000	\$0	\$215,000
LS&R Rehab - Marin - Block Grant LS&R Implementation	TAM	\$97,000	\$0	\$97,000
LS&R Rehab - Napa - Block Grant LS&R Implementation	NCTPA	\$75,000	\$0	\$75,000
LS&R Rehab - San Francisco - Block Grant LS&R Implementation	SFCTA	\$310,000	\$0	\$310,000
LS&R Rehab - San Mateo - Block Grant LS&R Implementation	SMCCAG	\$272,000	\$0	\$272,000
LS&R Rehab - Santa Clara - Block Grant LS&R Implementation	SCVTA	\$689,000	\$0	\$689,000
LS&R Rehab - Solano - Block Grant LS&R Implementation	STA	\$259,000	\$0	\$259,000
LS&R Rehab - Sonoma - Block Grant LS&R Implementation	SCTA	\$229,000	\$0	\$229,000
Alameda - Otis Drive Reconstruction	Alameda (City)	\$837,000	\$0	\$837,000
Alameda County - Central County Pavement Rehabilitation	Alameda County	\$1,121,000	\$0	\$1,121,000
Albany - Pierce Street Pavement Rehabilitation	Albany	\$117,000	\$0	\$117,000
Berkeley - Sacramento Street Rehabilitation	Berkeley	\$955,000	\$0	\$955,000
Dublin - Citywide Street Resurfacing	Dublin	\$547,000	\$0	\$547,000
Fremont - Various Streets Pavement Rehabilitation	Fremont	\$2,706,550	\$0	\$2,706,550
Fremont - Osgood Road Rehabilitation	Fremont	\$431,450	\$0	\$431,450
Hayward - Various Streets Pavement Rehabilitation	Hayward	\$1,336,000	\$0	\$1,336,000
Livermore - Various Streets Rehabilitation	Livermore	\$1,028,000	\$0	\$1,028,000
Newark - Cedar Blvd and Jarvis Ave Pavement Rehab	Newark	\$682,000	\$0	\$682,000
Oakland - Resurfacing and Bike Lanes (Complete Streets)	Oakland	\$3,617,000	\$0	\$3,617,000
Pleasanton - Various Streets Pavement Rehabilitation	Pleasanton	\$876,000	\$0	\$876,000
San Leandro - Marina Blvd Street Rehabilitation	San Leandro	\$807,000	\$0	\$807,000
Union City - Dyer Street Rehabilitation	Union City	\$861,000	\$0	\$861,000
Antioch - Hillcrest, Putnam and Contra Loma Pavement Rehab	Antioch	\$1,907,000	\$0	\$1,907,000
Brentwood - Various Streets Overlay	Brentwood	\$823,000	\$0 \$0	\$823,000
Concord - Concord Blvd Pavement Rehabilitation Sixth-Glazier	Concord	\$2,147,000	\$0 \$0	\$2,147,000
Contra Costa - Countywide Arterial Micro Surface Project	Contra Costa County	\$2,121,000	\$0 #0	\$2,121,000
Pittsburg - Railroad Avenue Pavement Rehabilitation Richmond - Dornan Drive/Garrard Blyd Tunnel Rehabilitation	Pittsburg Richmond	\$848,000	\$0 \$0	\$848,000
San Ramon - Alcosta Boulevard Pavement Rehabilitation		\$500,000		\$500,000 \$825,000
	San Ramon Walnut Creek	\$825,000	\$0 \$0	
Walnut Creek - Various Arterials and Collectors Rehabilitation Marin County - Southern Marin Road Rehabilitation	Marin County	\$1,856,000	\$0 #0	\$1,856,000
Mill Valley - Edgewood Avenue Resurfacing	Mill Valley	\$1,196,000 \$123,000	\$0 \$0	\$1,196,000 \$123,000
San Rafael - Citywide Street Resurfacing	San Rafael	\$1,019,000	\$0 \$0	\$1,019,000
Napa - Linda Vista Pavement Overlay	City of Napa	\$654,000	\$0 \$0	\$654,000
Napa - Cape Seal Pavement Rehabilitation	City of Napa	\$625,000	\$0 \$0	\$625,000
Napa County - Silverado Trail Pavement Rehabilitation	Napa County	\$526,000	\$0 \$0	\$526,000 \$526,000
San Francisco - Folsom Streetscape (Complete Streets)	SFDPW	\$3,200,000	\$0 \$0	\$3,200,000
San Francisco - Second Street Phase 1 - Sfgo Signal Rehabilitation	SFDPW	\$530,000	\$0 \$0	\$530,000
San Francisco - Broadway Streetscape Phase III (Complete Streets)	SFDPW	\$350,000	\$0 \$0	\$350,000
San Francisco - Citywide San Francisco Street Improvements	SFDPW	\$3,368,000	\$0 \$0	\$3,368,000
Burlingame - Street Resurfacing Program 2010-11	Burlingame	\$308,000	\$0 \$0	\$308,000
Daly City - Various Streets Rehabilitation	Daly City	\$1,058,000	\$0 \$0	\$1,058,000
Menlo Park - Various Streets Resurfacing	Menlo Park	\$385,000	\$0 \$0	\$385,000
			Ψ0	4303,000

METROPOLITAN TRANSPORTATION COMMISSION
T4 New Federal Act FIRST CYCLE Programming
STP/CMAQ/TE/RTIP/CMIA Funding \*\*
MTC Resolution 3925
Project List\*\*\*
Attachment B
April 25, 2018

MTC Resolution No. 3925, Attachment B
Adopted: 10/28/09-C
Revised: 12/16/09-C
07/28/10-C 09/22/10-C 10/27/10-C 02/23/10-C
03/23/11-C 05/25/11-C 06/22/11-C 09/28/11-C
10/26/11-C 01/25/12-C 02/22/12-C 03/28/12-C
04/25/12-C 06/27/12-C 07/25/12-C 09/26/12-C
02/27/13-C 05/22/13-C 09/25/13-C 12/18/13-C
02/26/14-C 03/26/14-C 04/23/14-C 05/28/14-C
07/23/14-C 11/19/14-C 12/17/14-C 01/28/15-C
05/27/15-C 09/23/15-C 05/25/16-C 07/27/16-C
12/21/16-C 04/26/17-C 05/24/17-C 11/15/17-C
02/28/18-C 04/25/18-C

Project Category and Title	Implementing Agency	Total STP/CMAQ	Total Other TE/RTIP/CMIA	Total Cycle 1
T4 FIRST CYCLE PROGRAMMING		\$589,774,420	\$115,732,000	\$705,506,420
Redwood City - Various Streets Overlay	Redwood City	\$946,000	\$0	\$946,000
San Bruno Various Streets Resurfacing	San Bruno	\$398,000	\$0	\$398,000
San Carlos - Various Streets Pavement Rehabilitation	San Carlos	\$319,000	\$0	\$319,000
San Mateo - Various Streets Rehabilitation	San Mateo (City)	\$1,255,000	\$0	\$1,255,000
San Mateo County - Various Roads Resurfacing	San Mateo County	\$1,416,000	\$0	\$1,416,000
South San Francisco - Various Streets Resurfacing	So. San Francisco	\$712,000	\$0	\$712,000
Campbell - Citywide Arterial & Collector Street Rehab	Campbell	\$500,000	\$0	\$500,000
Cupertino - Various Streets Pavement Rehabilitation	Cupertino	\$500,000	\$0	\$500,000
Gilroy - Wren Ave and Church Street Resurfacing	Gilroy	\$614,000	\$0	\$614,000
Los Altos - San Antonio Road Microseal	Los Altos	\$259,000	\$0	\$259,000
Los Gatos - University Avenue Rehabilitation	Los Gatos	\$500,000	\$0	\$500,000
Mountain View - Church Street Improvements	Mountain View	\$530,000	\$0	\$530,000
Palo Alto - Various Streets Pavement Overlay	Palo Alto	\$549,000	\$0	\$549,000
San Jose - Various Streets Rehabilitation	San Jose	\$7,987,000	\$0	\$7,987,000
Santa Clara City - Various Streets Rehabilitation	Santa Clara (City)	\$1,163,000	\$0	\$1,163,000
Santa Clara County Roads Pavement Rehabilitation	Santa Clara County	\$1,157,000	\$0	\$1,157,000
Santa Clara County Expressways Pavement Rehabilitation	Santa Clara County	\$530,000	\$0	\$530,000
Saratoga - Various Streets and Roads Rehabilitation	Saratoga	\$500,000	\$0	\$500,000
Sunnyvale Ave/Old San Francisco Rd Reconstruction and Ped Enhancements	Sunnyvale	\$638,000	\$0	\$638,000
Sunnyvale - Hendy Avenue Improvements (Complete Streets)	Sunnyvale	\$1,117,000	\$0	\$1,117,000
Benicia - Columbus Parkway Overlay	Benicia	\$371,000	\$0	\$371,000
Fairfield - Various Streets Overlay	Fairfield	\$1,370,000	\$0	\$1,370,000
Solano County Pavement Overlay	Solano County	\$1,689,000	\$0	\$1,689,000
Suisun City - Pintail Drive Resurfacing	Suisun City	\$437,000	\$0	\$437,000
Vacaville - Various Streets Overlay	Vacaville	\$1,324,000	\$0	\$1,324,000
Vallejo - Citywide Street Overlay	Vallejo	\$1,595,000	\$0	\$1,595,000
Petaluma - Sonoma Mountain Parkway Rehabilitation	Petaluma	\$1,036,000	\$0	\$1,036,000
Rohnert Park - Arlen Dr and E. Cotati Ave Overlay	Rohnert Park	\$563,000	\$0	\$563,000
Santa Rosa - Various Streets Citywide Overlay	Santa Rosa	\$2,072,000	\$0	\$2,072,000
Sonoma County - Various Roads Pavement Preservation	Sonoma Co. TPW	\$4,912,000	\$0	\$4,912,000
Windsor - Hembree Lane Resurfacing	Windsor	\$348,000	\$0	\$348,000
SUBTOTAL		\$80,789,000	\$0 <b>\$0</b>	\$80,789,000

\* NOTE: Section 182.6(d)(2) of the California Streets and Highways Code requires that An amount not less than 110 percent of the amount that the county was apportioned under the Federal-The FAS amounts in Cycle 1 represent the total annual FAS commitments for the entire 6-year period of the new federal act beginning in FY 2009-10. San Francisco does not have any routes

\*\* NOTE: Local Streets and Roads Rehab administered by County CMAs as part of the Block Grant Program.

** NOTE: Local Streets and Roads Renab administered by County CMAS as part of the Bioch	CGrant Program.			
8. REGIONAL STRATEGIC INVESTMENTS (RSI)				
Richmond Rail Connector	Caltrans	\$6,330,000	\$0	\$6,330,000
GGBH&TD Preventive Maintenance (for Golden Gate Bridge Suicide Deterrent)	GGBH&TD	\$5,000,000	\$0	\$5,000,000
Golden Gate Bridge Suicide Deterrent	GGBH&TD	\$27,000,000	\$0	\$27,000,000
Doyle Drive/Presidio Parkway *****	Caltrans/SFCTA	\$34,000,000	\$0	\$34,000,000
Doyle Drive/Presidio Parkway Landscaping	Caltrans/SFCTA	<u>\$15,000,000</u>	<u>\$0</u>	<u>\$15,000,000</u>
SamTrans Preventive Maintenance (for Caltrain Right-Of-Way Payback)	SamTrans	\$15,942,309	\$0	\$15,942,309
SamTrans Bus Replacement (for Caltrain Right-Of-Way Payback)	SamTrans	\$1,085,808	\$0	\$1,085,808
SamTrans Advanced Comm. Sys.Upgrades (for Caltrain Right-Of-Way Payback)	SamTrans	\$2,260,796	\$0	\$2,260,796
SCL I-280 I/C Improvements	VTA	\$1,000,000	\$31,000,000	\$32,000,000
SCL I-280/Winchester I/C Modifications	VTA	\$500,000	\$0	\$500,000
Small/Northbay Operators (Transit Payback Commitment)				
Clipper Phase III Implementation	Various	\$2,691,476	\$0	\$2,691,476
SUBTOTAL		\$110,810,389	\$31,000,000	\$141,810,389
8. REGIONAL STRATEGIC INVESTMENTS (RSI)	TOTAL:	\$110,810,389	\$31,000,000	\$141,810,389
9. LIFELINE TRANSPORTATION PROGRAM (LIFE)				

9. LIFELINE TRANSPORTATION PROGRAM (LIFE)						
Transit Payback Commitment: Lifeline Transportation Program						
Community Based Transportation Plan Updates	ACTC	\$475,000	\$0	\$475,000		
Cherryland - Hathaway Avenue Transit Access Imps	Alameda County	\$430,000	\$0	\$430,000		
East Bay Bus Rapid Transit Terminus/ San Leandro BART Imps	AC Transit	\$1,225,539	\$0	\$1,225,539		
Baypoint - Canal Road Bike/Ped Imps	Contra Costa County	\$1,000,000	\$0	\$1,000,000		
Richmond Easy Go Low-Income Mobility Access Imps	Richmond	\$203,291	\$0	\$203,291		
Advanced Communications and Information System	GGBHTD	\$233,728	\$0	\$233,728		

MTC Resolution No. 3925, Attachment B

Adopted: 10/28/09-C

02/28/18-C 04/25/18-C

Revised: 10/26/09-C
Revised: 12/16/09-C
07/28/10-C 09/22/10-C 10/27/10-C 02/23/10-C
03/23/11-C 05/25/11-C 06/22/11-C 09/28/11-C
10/26/11-C 01/25/12-C 02/22/12-C 03/28/12-C
04/25/12-C 06/27/12-C 07/25/12-C 09/26/12-C

02/27/13-C 05/22/13-C 09/25/13-C 12/18/13-C 02/26/14-C 03/26/14-C 04/23/14-C 05/28/14-C 07/23/14-C 11/19/14-C 12/17/14-C 01/28/15-C 05/27/15-C 09/23/15-C 05/25/16-C 07/27/16-C 12/21/16-C 04/26/17-C 05/24/17-C 11/15/17-C

STP/CMAQ/TE/RTIP/CMIA Funding \*\* MTC Resolution 3925 Project List\*\*\* **Attachment B** April 25, 2018

**METROPOLITAN TRANSPORTATION COMMISSION T4 New Federal Act FIRST CYCLE Programming** 

Project Category and Title	Implementing Agency	Total STP/CMAQ	Total Other TE/RTIP/CMIA	Total Cycle 1
T4 FIRST CYCLE PROGRAMMING		\$589,774,420	\$115,732,000	\$705,506,420
Community Based Transportation Plan Updates	NCTPA	\$80,000	\$0	\$80,000
ADA Bus Stop Upgrades	NCTPA	\$116,794	\$0	\$116,794
Eddy and Ellis Traffic Calming	SFMTA	\$1,175,105	\$0	\$1,175,105
Redwood City - Middlefield/Woodside Rd (SR 84) Intersection Imps	Redwood City	\$339,924	\$0	\$339,924
City of San Mateo - North Central Ped Infrastructure Imps	San Mateo (City)	\$339,924	\$0	\$339,924
East San Jose Pedestrian Improvements	Santa Clara County	\$2,127,977	\$0	\$2,127,977
Fairfield-Suisun - Local Bus Replacement	Fairfield-Suisun Transit	\$481,368	\$0	\$481,368
Vacaville SRTS Infrastructure Imps	Vacaville	\$40,000	\$0	\$40,000
Healdsburg Pedestrian Safety & Access Imps	Healdsburg	\$202,937	\$0	\$202,937
Central Sonoma Valley Trail	Sonoma County	\$500,000	\$0	\$500,000
SUBTOTAL		\$8,971,587	\$0	\$8,971,587
9. LIFELINE TRANSPORTATION PROGRAM (LIFE)	TOTAL:	\$8,971,587	\$0	\$8,971,587
First Cycle Total 3:\SECTION\ALLSTAFF\Resolution\TEMP-RES\MTC\RES-3925_ongoing_STP-CMAQ_Cycle_1\[tmp-3925_Attach	-B 4-25-18.xlsx]Attach B 4-25-18	\$589,774,420	\$115,732,000	\$705,506,420

<sup>\*\*\*\*</sup> NOTE: Santa Clara VTA agrees to provide an equal amount of local/STIP funds for a TLC project by Fall 2014. If VTA has not programmed an equal amount, MTC will recommend programming of Santa Clara's RTIP share.

<sup>\*\*\*\*\*</sup> NOTE: Doyle Drive/Presidio Parkway - Contingent upon \$34 million in future San Francisco RTIP funds being prioritized for regional FPI/Express Lanes after Planning, Programming and Monitoring (PPM) the remaining \$88 million commitment to the Central Subway project.



## Metropolitan Transportation Commission

## Legislation Details (With Text)

File #: 18-0226 Version: 1 Name:

Type: Resolution Status: Commission Approval

File created: 3/13/2018 In control: Programming and Allocations Committee

On agenda: 4/11/2018 Final action:

Title: MTC Resolution Nos. 4202, Revised and 4328. Revision to the One Bay Area Grant (OBAG 2)

program and implementation of a funding exchange agreement with the Sonoma County Transportation Authority (SCTA) for the US-101 Marin-Sonoma Narrows (MSN) project.

Programming of \$3.4 million in Surface Transportation Block Grant Program (STP) funds available now in exchange for \$3.4 million in Regional Transportation Improvement Program (RTIP) funds later, to cover a cost increase in order to award the US-101 Marin-Sonoma Narrows project in Sonoma

County.

Sponsors:

Indexes:

Code sections:

Attachments: 10b PAC 4b Reso-4202-4328 US101 MarinSonomaNarrows Project.pdf

4b Reso-4202-4328 US101 MarinSonomaNarrows Project.pdf

Date	Ver.	Action By	Action	Result
4/11/2018	1	Programming and Allocations Committee		

### Subject:

MTC Resolution Nos. 4202, Revised and 4328. Revision to the One Bay Area Grant (OBAG 2)

program and implementation of a funding exchange agreement with the Sonoma County Transportation Authority (SCTA) for the US-101 Marin-Sonoma Narrows

(MSN) project.

Programming of \$3.4 million in Surface Transportation Block Grant Program (STP) funds available now in exchange for \$3.4 million in Regional Transportation Improvement

Program (RTIP) funds later, to cover a cost increase in order to award the US101 Marin-Sonoma Narrows project in Sonoma County.

#### Presenter:

Ross McKeown

#### **Recommended Action:**

Commission Approval



METROPOLITAN
TRANSPORTATION
COMMISSION

Bay Area Metro Center 375 Beale Street San Francisco, CA 94105 TEL 415.778.6700 WEB www.mtc.ca.gov

## Memorandum

TO: Commission

DATE: April 18, 2018

FR: Executive Director

W.I. 1512

RE: MTC Resolution No. 4328 – Agreement to Exchange Sonoma County Transportation Authority Regional Transportation Improvement Program funds with MTC Regional

Discretionary Funds

At the Programming and Allocations Committee meeting on April 10, 2018, the Committee considered a proposed funding exchange agreement with the Sonoma County Transportation Authority (SCTA) for a cost increase for the US-101 Marin-Sonoma Narrows (MSN) project. Following the meeting, SCTA requested the agreement include a clause for mutual indemnification, considering the agreement is for an exchange of funds rather than a funding contribution. We are agreeable to the revision.

Staff recommends approval of MTC Resolution No. 4328, which has been updated to reflect the mutual indemnification clause.

Steve Heminger

SH:rm

Attachment:

MTC Resolution No. 4328, Attachment A (as revised, above)

J:\COMMITTE\Commission\2018\04 Apr'2018 Commission\10b\_ED\_Memo to Commission Res 4328 - MSN Exchange.docx

	Metropolitan Transportation Commission Programming and Allocations Committee	
April 11, 2018	3 3	Agenda Item 4b
	Resolution Nos. 4202, Revised and 4328	

**Subject:** 

Revision to the One Bay Area Grant (OBAG 2) program and implementation of a funding exchange agreement with the Sonoma County Transportation Authority (SCTA) for the US-101 Marin-Sonoma Narrows (MSN) project.

**Background:** 

In July 2016, the Commission approved the final One Bay Area Grant (OBAG 2) program, which includes programming of federal Surface Transportation Block Grant Program (STP) and the Congestion Mitigation and Air Quality Improvement (CMAQ) funds. In July 2017, the Commission amended the OBAG 2 program to include the Marin-Sonoma Narrows Segment B2 phase 2 project.

#### <u>US-101 Marin-Sonoma Narrows Segment B2 Phase 2</u>

SCTA has worked diligently over the past couple decades to provide improvements along the US-101 corridor through Sonoma County. Recently, SCTA secured funding for the Marin-Sonoma Narrows project, Segment B2 Phase 2, which completes High-Occupancy Vehicle (HOV) lanes from the Sonoma-Marin County Line to Petaluma. In early March, Caltrans and SCTA opened bids on the project. The lowest bid exceeded the engineer's estimate by over \$3.4 million. In order for Caltrans and SCTA to award the contract and begin work, SCTA must secure the additional funds.

**Summary:** 

#### **SCTA Funding Exchange**

SCTA has requested the assistance of MTC to facilitate delivery of the US-101 Marin-Sonoma Narrows (Segment B2 Phase 2) project by providing \$3.4 million in STP/CMAQ funds now, in exchange for an equal amount of future Sonoma County Regional Transportation Improvement Program (RTIP) funds. The fund exchange would be implemented via an agreement between MTC and SCTA (attached as MTC Resolution No. 4328).

Staff believes this agreement is beneficial to the region as it allows a ready-to-go project to proceed and provides an equal amount of future funding to MTC in exchange.

MTC staff will return to the Commission to program the RTIP funding in the next RTIP cycle (2020).

Issues:

1. The SCTA funding exchange agreement is conditioned upon the execution of the cooperative agreement between SCTA and Caltrans for the additional funds, SCTA's approval of the exchange agreement, and

CTC's approval of the project amendment to include the change in project cost.

2. MTC staff anticipates that other upcoming projects are likely to experience similar cost pressures. Factors that could drive up costs above the engineer's estimate include the region's robust economy and the addition of Senate Bill 1 funded projects competing for limited contractor resources. MTC staff recommends the exchange with SCTA because Sonoma has agreed to commit future funding to repay MTC. However, MTC's capacity to make such agreements is limited due to varying programming priorities and staff does not anticipate being able to assist every project that experiences cost increases.

#### **Recommendation:**

Refer Resolution Nos. 4202 Revised and 4328, to the Commission for approval. Because Resolution No. 4202, Revised is also proposed for revision under Agenda Item 2f, it is included under that agenda item with all proposed revisions. Further, MTC Resolution No. 4202 is also on the April Joint Planning Committee agenda for consideration of Priority Development Area (PDA) planning grants. Only the applicable recommendations approved by the Planning Committee and by the Programming and Allocations Committee will be referred to the Commission.

**Attachments:** MTC Resolution No. 4328

Date: April 25, 2018

W.I.: 1515 Referred by: PAC

#### <u>ABSTRACT</u>

Resolution No. 4328

This resolution establishes the conditions for the exchange of Sonoma County Transportation Authority (SCTA) Regional Transportation Improvement Program (RTIP) funds with MTC regional discretionary funds, such as federal Surface Transportation Block Grant Program (STP) funds and/or Congestion Mitigation and Air Quality Improvement (CMAQ) funds, in Sonoma County. An agreement for the conditions of this exchange of funds between MTC and SCTA is included.

The resolution includes the following attachments:

Attachment A – Funding Exchange Agreement

Further discussion of this action is contained in the Programming and Allocation summary sheets dated April 11, 2018.

Date: April 25, 2018

W.I.: 1515 Referred by: PAC

RE: Agreement to Exchange Sonoma County Transportation Authority Regional Transportation Improvement funds with MTC Regional Discretionary Funds

#### Metropolitan Transportation Commission Resolution No. 4328

WHEREAS, the Metropolitan Transportation Commission (MTC) is the regional transportation planning agency for the San Francisco Bay Area pursuant to Government Code § 66500 et seq.; and

WHEREAS, MTC is the designated Metropolitan Planning Organization (MPO) for the nine-county San Francisco Bay Area region; and

WHEREAS, the Sonoma County Transportation Authority (SCTA) is implementing the US-101 Marin-Sonoma Narrows (MSN) Segment B2 Phase 2 project hereinafter referred to as the "Project"; and

WHEREAS, SCTA has requested the assistance of MTC to facilitate delivery of the Project by providing regional discretionary funds, such as Surface Transportation Block Grant Program (STP) and/or Congestion Mitigation and Air Quality Improvement (CMAQ) funds, hereinafter referred to as "STP/CMAQ funds" available in the near term in exchange for future Regional Transportation Improvement Program (RTIP) funds from Sonoma County's RTIP share, hereinafter referred to as "RTIP funds" available in future years; and

WHEREAS, SCTA has agreed to repay MTC for the STP/CMAQ funds requested pursuant to the terms set forth in an agreement between MTC and SCTA; and

WHEREAS, the agreement is substantially in the form set forth in Attachment A to this resolution, attached hereto and incorporated herein as though set forth at length; now, therefore, be it

<u>RESOLVED</u>, that MTC approves the advancement and exchange of STP/CMAQ funds with SCTA RTIP funds for the purposes and within the maximum amount established, and subject to the conditions, set forth in Attachment A; and, be it further

MTC Resolution No. 4328 Page 2

<u>RESOLVED</u>, that the repaid RTIP funds shall be available for the programming of projects at the discretion of the Commission; and, be it further

<u>RESOLVED</u>, that MTC's Executive Director is authorized to execute Attachment A, and to make non-substantive changes or minor amendments as deemed appropriate: and, be it further

<u>RESOLVED</u>, that upon execution of Attachment A by the signatory agencies, MTC staff shall implement the exchange of the STP/CMAQ funds with SCTA RTIP funds.

METROPOLITAN TRANSPORTATION COMMISSION
Jake Mackenzie, Chair

This resolution was entered into by the Metropolitan Transportation Commission at a regular meeting of the Commission held in San Francisco, California, on April 25, 2018.

MTC Resolution No. 4328 Attachment A Page 1 of 4

Agreement between the Metropolitan Transportation Commission (MTC) and the Sonoma County Transportation Authority (SCTA) for the exchange of federal Surface Transportation Block Grant Program (STP) and/or Congestion Mitigation and Air Quality Improvement (CMAQ) funds, for Sonoma County Regional Transportation Improvement Program (RTIP) funds

This AGREEMENT is entered into on the first day of May 2018, by and between the SONOMA COUNTY TRANSPORTATION AUTHORITY, ("AUTHORITY"), created under California Public Utility Code 180000 et seq. and the METROPOLITAN TRANSPORTATION COMMISSION ("MTC"), a regional transportation agency created under California Government Code Sections 66500 et seq.

#### Recitals

- (1) AUTHORITY is the sponsoring agency for the US-101 Marin-Sonoma Narrows (MSN) Segment B2 Phase 2 Project ("PROJECT").
- (2) PROJECT will be implemented over several years to relieve traffic congestion in Sonoma County.
- (3) AUTHORITY has requested the assistance of MTC to facilitate delivery of the PROJECT by providing three million, four hundred thousand dollars (\$3.4 million) in regional discretionary funds, such as Surface Transportation Block Grant Program (STP) and/or Congestion Mitigation and Air Quality Improvement (CMAQ) funds ("STP/CMAQ FUNDS") for PROJECT in fiscal year 2017-18 in exchange for Sonoma County Regional Transportation Improvement Program (RTIP) funds ("RTIP FUNDS").
- (4) AUTHORITY makes programming recommendations to MTC related to RTIP FUNDS that normally would be available in fiscal years 2021-22 and 2022-23 of the State Transportation Improvement Program (STIP).
- (5) MTC, the transportation planning, coordinating and financing agency for the nine-county San Francisco Bay Area, is eligible to program and assign STP/CMAQ FUNDS, and has discretionary funding authority of the three million, four hundred thousand dollars (\$3.4 million) in STIP/CMAQ FUNDS for PROJECT.
- (6) AUTHORITY agrees to provide future Sonoma County RTIP FUNDS to MTC as specified in this Agreement.
- (7) AUTHORITY and MTC desire to proceed with the funding agreement immediately, as nothing in this Agreement adversely affects MTC's responsibility to provide regional discretionary funds to other existing programmed projects in the Bay Area.
- (8) AUTHORITY and MTC mutually desire to specify the terms and conditions under which MTC is to provide STP/CMAQ FUNDS to AUTHORITY, in exchange for AUTHORITY's assignment of RTIP FUNDS to be repaid to MTC.

MTC Resolution No. 4328 Attachment A Page 2 of 4

Now, therefore, in consideration of the mutual covenants contained herein, the parties hereto agree as follows:

#### Section I

#### MTC AGREES:

- (1) To perform such actions and to deliver such documents as are necessary to complete the delivery of STP/CMAQ FUNDS to AUTHORITY in accordance with this Agreement.
- (2) To program a maximum total of three million, four hundred thousand dollars (\$3.4 million) of MTC-apportioned STP/CMAQ FUNDS including apportionment and obligation authority to AUTHORITY for implementation of PROJECT, subject to and contingent upon the availability of federal apportionment and obligation authority.

#### Section II

#### **AUTHORITY AGREES:**

- (1) To allow the programming of RTIP FUNDS in the amount of three million, four hundred thousand dollars (\$3.4 million) by MTC to a project of MTC's discretion anywhere within the San Francisco Bay Area region, as the top priority for Sonoma County in future RTIPs after the programming of Planning, Programming and Monitoring (PPM), AB 3090s and Grant Anticipation Revenue Vehicles (GARVEEs)
- (2) To seek authorization from the Federal Highway Administration (FHWA) of entire amount of the STP/CMAQ FUNDS by December 31, 2018.
- (3) To meet all federal, state and regional project funding delivery requirements associated with STP/CMAO FUNDS.

#### Section III

#### IT IS MUTUALLY AGREED:

- (1) The term of this Agreement shall commence on May 1, 2018. This Agreement shall terminate upon the satisfaction of AUTHORITY's obligations to MTC with RTIP FUNDS, as outlined in Section II of this Agreement. Notwithstanding the above, AUTHORITY may terminate this Agreement by written notice to MTC if AUTHORITY has not received an authorization of the STP/CMAQ FUNDS by December 31, 2018 and no arrangement for availability of these funds after December 31, 2018 has been made by MTC to the satisfaction of AUTHORITY. If the Agreement is terminated by AUTHORITY, MTC will reprogram the \$3.4 million in STP/CMAQ funds to other projects selected at MTC's discretion.
- (2) Each party shall indemnify, defend, protect, hold harmless and release the other, its officers, commissioners, directors, representatives, agents, and employees from and against any and all claims, injuries, suits, demands, losses, proceedings, damages, causes of action, or liability, whether direct or indirect (including any and all costs and expenses

in connection therewith), incurred by reason of any act or failure to act of each such indemnifying party, its officers, employees or agents, or subcontractors or any of them in connection with the performance of this Agreement.

- (3) MTC reserves the right to withhold from AUTHORITY future regional discretionary funds otherwise going to AUTHORITY, after consultation with AUTHORITY, if AUTHORITY fails to meet its obligation to make the full payment to MTC.
- (4) This Agreement shall bind and benefit the parties hereto and their heirs, successors, and permitted assigns.
- (5) MTC and AUTHORITY agree to do all such things and take all such actions, and to make, execute and deliver such other documents and instruments, as shall be reasonably requested to carry out the provisions, intent and purpose of the Agreement.
- (6) This Agreement may not be changed, modified or rescinded except in writing, signed by all partied hereto, and any attempt at oral modification of this Agreement shall be void and of no effect.
- (7) All required, reports, demands and notices may be sent by regular mail or electronic mail. Notices that are mailed by regular mail shall be deemed delivered two (2) business days after deposited in the mail. Notices may be personally delivered and shall be deemed delivered at the time delivered to the appropriate address set forth below. Notices delivered by electronic mail shall be deemed received upon the sender's receipt of an acknowledgment from the intended recipient (such as by the "return receipt requested" function, as available, return electronic mail or other written acknowledgment of receipt); provided that, if such notice is not sent during normal business hours of the recipient, such notice shall be deemed to have been sent at the opening of business on the next business day of the recipient. Unless and until notified otherwise in writing, a party shall send or deliver all such communications relating to this Agreement to the following address:

James Cameron Sonoma County Transportation Authority 490 Mendocino Ave., Suite 206 Santa Rosa, CA 95401 james.cameron@scta.ca.gov

Ross McKeown Metropolitan Transportation Commission 375 Beale St., Ste. 800 San Francisco, CA 94105 rmckeown@bayareametro.gov

(8) This Agreement is the entire agreement among MTC and AUTHORITY relating to the subject matter of this Agreement. MTC and AUTHORITY acknowledge they have not relied upon any promise, representation or warranty not expressly set forth in this Agreement in executing this Agreement.

MTC Resolution No. 4328 Attachment A Page 4 of 4

- (9) Should any part of this Agreement be declared unconstitutional, invalid, or beyond the authority of MTC or AUTHORITY to enter into or carry out, such decision shall not affect the validity of the remainder of this Agreement which shall continue in full force and effect; provided that the remainder of this Agreement can, absent the excised portion, be reasonably interpreted to give effect to the intentions of the parties.
- (10)No waiver by either party of any default or breach of any covenant by the other party shall be implied from any omission to take action on account of such default if such default persists or is repeated and no express waiver shall affect any default other than the default specified in such waiver and then such waiver shall be operative only for the time and to the extent stated in such waiver. Waivers of any covenant, term or condition contained herein shall not be construed as a waiver of any subsequent breach of the same covenant, term or condition. No waiver of any provision under this Agreement shall be effective unless in writing and signed by the waiving party.
- (11)MTC and AUTHORITY represent and warrant that they are authorized to execute this Agreement.
- (12)This Agreement may be executed in counterparts.

Legal Counsel

IN WITNESS WHEREOF, MTC and AUTHORITY have executed this Agreement as of the date first written above.

SONOMA COUNTY TRANSPORTATION AUTHORITY	METROPOLITAN TRANSPORTATION COMMISSION
Chair	Steve Heminger, Executive Director
Suzanne Smith, Executive Director	
Approved as to Form:	



# Metropolitan Transportation Commission

#### Legislation Details (With Text)

File #: 18-0221 Version: 1 Name:

Type: Resolution Status: Commission Approval

File created: 3/9/2018 In control: Programming and Allocations Committee

On agenda: 4/11/2018 Final action:

Title: MTC Resolution No. 4324. Adoption of the 2019 Regional Active Transportation Program (ATP) Cycle

4 Guidelines.

The 2019 Regional ATP Cycle 4 will provide about \$37 million in new programming, covering the years FY 2019-20 through FY 2022-23. The Regional ATP Guidelines lay out policies and project

selection criteria for the regional share of ATP Cycle 4 funds.

Sponsors:

Indexes:

Code sections:

Attachments: 10c PAC 3a Reso-4324 Adoption of 2019 ATP Cycle4 Guidelines.pdf

3a Reso-4324 Adoption of 2019 ATP Cycle4 Guidelines.pdf

Date	Ver.	Action By	Action	Result
4/11/2018	1	Programming and Allocations		

Committee

Subject:

MTC Resolution No. 4324. Adoption of the 2019 Regional Active Transportation Program (ATP) Cycle 4 Guidelines.

The 2019 Regional ATP Cycle 4 will provide about \$37 million in new programming, covering the years FY 2019-20 through FY 2022-23. The Regional ATP Guidelines lay out policies and project selection criteria for the regional share of ATP Cycle 4 funds.

#### Presenter:

Kenneth Kao

#### **Recommended Action:**

Commission Approval

### **Metropolitan Transportation Commission Programming and Allocations Committee**

April 11, 2018 Agenda Item 3a

#### **Resolution No. 4324**

**Subject:** 

Adoption of the 2019 Regional Active Transportation Program (ATP) Cycle 4 Guidelines

**Background:** 

The Legislature established the Active Transportation Program (ATP) in 2013. The ATP funding is distributed as follows:

- 50% to the state for a statewide competitive program ("Statewide Competitive ATP");
- 10% to the small urban and rural area competitive program to be managed by the state; and
- 40% to the large urbanized area competitive program, with funding distributed by population and managed by the Metropolitan Planning Organization ("Regional ATP").

MTC is responsible for developing the guidelines for the Regional ATP, and for recommending proposed projects to the California Transportation Commission (CTC) for adoption. Resolution No. 4324 establishes MTC's policies, procedures, and project selection criteria for the Cycle 4 Regional ATP. MTC's large urbanized area share of the ATP provides about \$37 million in new funding to the nine-county MTC region over four years, FY2019-20 through FY2022-23.

#### MTC Guidelines - Proposed Changes

MTC's Regional ATP Guidelines are based on CTC's draft ATP Guidelines, scheduled for adoption on May 16, 2018. MTC staff recommends several changes from the Statewide Guidelines (as summarized in Attachment 1):

- New screening criteria for consistency with One Bay Area Grant (OBAG2) housing element and complete street policy requirements;
- Demonstration of coordination with affected transit operators;
- Awarding 2 points for projects identified in an approved Community-Based Transportation Plan (CBTP); and
- Awarding 2 points for communities with an approved Vision Zero policy or Bicycle/Pedestrian Safety Plan.

These four points would come from points currently assigned to Disadvantaged Communities (DACs). However, the CBTP points are consistent with a focus on DACs, and in past cycles, the regional program has awarded between 60-90% of funds to DACs. Staff expects that the region will meet or exceed the 25% state DAC funding minimum with these slight policy shifts.

Following Commission approval of the guidelines, staff will submit them to CTC for approval as requested. Upon CTC approval, expected in May 2018, MTC will issue a call for projects for the regional program. Applications for the Regional ATP are due to MTC on July 31, 2018.

MTC staff will recommend programming of projects from the Regional ATP in early 2019 via amendment to MTC Resolution No. 4324.

**Issues:** 

Staff does not propose any link to housing production for this cycle of Regional ATP funding. As directed by the Commission, staff is examining all discretionary funding sources (including this one) for appropriate housing links, with recommendations to be proposed in the next few months. In order to match the CTC schedule, however, MTC should adopt guidelines in April so that the regional and statewide calls for projects can proceed with the same deadlines. These recommendations may affect the next Regional ATP cycle, expected in Spring 2020.

**Recommendation:** 

1) Refer MTC Resolution No. 4324 to the Commission for approval; 2) direct staff to submit MTC's Regional ATP Guidelines to the California Transportation Commission; and 3) authorize a call for projects consistent with the guidelines upon CTC's approval of MTC's Guidelines.

**Attachments:** 

Attachment 1 – Highlighted CTC 2019 ATP Guideline Changes

Attachment 2 – Regional ATP Guidelines Highlights

Attachment 3 – MTC's ATP Cycle 4 Guidelines Comment Letter

MTC Resolution No. 4324

J:\SECTION\ALLSTAFF\Resolution\TEMP-RES\MTC\RES-4324 ATP-Cycle4\tmp-4324.docx

#### **Highlighted CTC 2019 ATP Guideline Changes**

#### • Extended Programming Cycle

Beginning with Cycle 4, the ATP will cover four fiscal years. New programming capacity for the 2019 ATP will be for state fiscal years 2019-20, 2020-21, 2021-22 and 2022-23.

#### • Updated Project Application Types

There will be five different applications available for applicants to complete depending on the project type and size. It is incumbent on the applicant to complete the application appropriate for their project. The five application categories are:

- A. Large Project, Infrastructure only or Infrastructure/Non-infrastructure: Projects with a total project cost of greater than \$7 million will be considered a Large Project and must use the Large Project application. Any project requesting over \$10M in ATP funding will require an onsite field review with Caltrans and CTC staff.
- B. Medium Project, Infrastructure only or Infrastructure/Non-infrastructure: Projects with a total project cost between \$1.5 million to \$7 million will be considered a Medium Project and must use the Medium Project application.
- C. Small Project, Infrastructure only or Infrastructure/Non-infrastructure: Projects with a total project cost less than \$1.5 million will be considered a Small Project and must use the Small Project application.
- D. Non-infrastructure Only
- E. Plan

#### • Uncommitted funding for ATP projects

The CTC will only program a project phase (component) if it is fully funded from a combination of Active Transportation Program funds and other committed funds with the exception of the two situations described below:

- The project is at the funding cut-off for an MPO in its regional ATP program and there are not enough available funds to fund the full project. The applicant must demonstrate the means by which it intends to fund the construction of a useable segment, consistent with the regional transportation plan.
- Projects that fall into the Large Infrastructure category as defined by the CTC. The applicant must demonstrate how it will fund the construction of a useable segment, consistent with the regional transportation plan.

Uncommitted funds may only be proposed using funds from the Active Transportation Program or Local Partnership Program (formulaic or competitive). The applicant must indicate its plan for securing a funding commitment; explain the risk of not securing that commitment, and its plan for securing an alternate source of funding should the commitment not be obtained. If a project with uncommitted funds is programmed, all funding commitments for that project phase must be secured prior to July 1 of the year in which the project is programmed.

ATTACHMENT 1
April 11, 2018
Programming and Allocations Committee
Agenda Item 3a

• Elimination of points for leveraging other funding for plans, small infrastructure, and non-infrastructure projects

Previous ATP cycles awarded up to 5 points for sponsors leveraging other funding for ATP projects, regardless of project type. The draft statewide ATP Cycle 4 Guidelines, presented to the CTC on March 21, 2018, proposed the elimination of points for leveraging other funding specifically for plans, small infrastructure, and non-infrastructure categories. If CTC approves the Guidelines in May 2018 without changes, sponsors nominating an active transportation plan, project with a total project cost of less than \$1.5 million, or non-infrastructure only project (such as safe routes to school education) will not receive any additional points for leveraging other funds or providing local match.

#### **Regional ATP Guidelines Highlights**

#### **Proposed Regional ATP Guidelines**

MTC will follow the State Competitive ATP Guidelines, except with several differences as noted below:

- 1. Additional screening criteria to require that jurisdictions receiving funds have an approved Housing Element and Complete Streets Policies, as required with the One Bay Area Grant Program (OBAG 2).
- 2. Additional screening criteria focused on transit agency coordination.
- 3. Add additional evaluation criteria, as follow:
  - a. Consistency with Regional Priorities and Planning Efforts (such as Bay Trail and Regional Bike Network build-out and gap closures, and multi-jurisdictional projects).
     Up to 7 points, to be scored by MTC Staff.
  - b. Completion of Approved Environmental Document. Met by proof of an approved environmental document, and does not apply to planning activities or stand-alone non-infrastructure projects. **0** or **3** points.
  - c. Countywide Plans/Goals Consistency. Met by Congestion Management Agency determination of consistency with countywide plans and/or goals. Inconsistent projects will receive a 2 point penalty. **0 or -2 point.**
  - d. Deliverability. Evaluators will review the project's proposed schedule for deliverability. Projects deemed undeliverable or that have significant delivery risks will receive a 5 point penalty. **0 or -5 points.**
  - e. Consistency with Community-Based Transportation Plan (CBTP). Additional points in the Disadvantaged Communities portion of the Statewide Application for projects identified in an adopted CBTP. **See item 4 below.**
  - f. Consistency with Vision Zero Policy & Bike and Pedestrian Safety Policy or Plan. Additional points in the Disadvantaged Communities portion of the Statewide Application for projects within a jurisdiction with an adopted Vision Zero Policy or Bike and Pedestrian Safety Policy or Plan. See item 4 below.
- 4. Revise the Disadvantaged Communities portion as follows:
  - a. Assign the statewide score value for Disadvantaged Communities to 60% of the statewide value (6 points), with the remaining 20% of the statewide value awarded for projects identified in an approved Community-Based Transportation Plan (CBTP) (2 points), and 20% to projects within a jurisdiction with an adopted Vision Zero or Bike and Pedestrian Safety Policy or Plan (2 points). Proof of CBTP and Safety Policy or Plan consistency must be provided in the supplemental regional application.
  - b. Use MTC's Communities of Concern definition to meet the 25% requirement for projects benefiting "Disadvantaged Communities," rather than other measures prescribed by CTC (such as Cal-Enviro-Screen and percent of subsidized school lunches), as allowed by state guidelines.
- 5. Maintain an 11.47% match requirement, with waivers for projects benefiting a Community of Concern, stand-alone non-infrastructure projects, and safe routes to schools projects. Also, MTC will waive local match for construction if pre-construction phases are funded entirely with non-federal and non-ATP funds.
- 6. Revise the target for smaller funding requests to encourage smaller project applications.
  - a. Target approximately 10% of Regional ATP funds (about \$4 million) for project requests \$1 million and under, and prioritize these projects for state-only funds. If this target is not met based on score order, projects requesting \$1 million and under which score five or less points under the lowest scoring funded projects may be added to the

- program to meet the 10% target. Remaining Regional ATP funds (about \$32 million) may be for projects requests of any size.
- b. Existing minimum project size requirements from the state still apply (\$250,000 minimum except for non-infrastructure, Safe Routes to School, and plans).
- 7. Contingency Project List. MTC will also adopt a list of contingency projects, ranked in priority order based on the project's evaluation score. MTC intends to fund projects on the contingency list should there be any project failures or savings in the Cycle 4 Regional ATP that occur prior to the adoption of Cycle 4. This will ensure that the Regional ATP will fully use all ATP funds, and minimize the loss of ATP funds to the region.

In addition to the above changes, all projects in the Regional ATP must comply with regional policies, including Resolution 3606 deadlines, and must submit a resolution of local support for all selected projects by June 1, 2019.

#### **Other Information**

Funding Amount:

The statewide competitive portion of the ATP provides \$217M over four years, FY2019-20 through FY2022-23. MTC's large urbanized area share of the ATP provides about \$37 million in new funding to the nine-county MTC region.

#### Schedule:

The current estimated schedule for the Cycle 4 ATP is below.

Milestone	Statewide ATP	Regional ATP
MTC Guideline Adoption	N/A	April 25, 2018
CTC Guideline Approval	May 16, 2018	May 16, 2018
Call for Projects	May 16, 2018	May 16, 2018
Application Due Date	July 31, 2018	July 31, 2018
Staff Recommendations	December 31, 2018	January 30, 2019
MTC Adoption	N/A	February 27, 2019
CTC Approval	January 2019	March 2019

#### Application and Evaluation:

MTC staff will prepare a supplemental application for projects competing for the Regional ATP proposal above. The base application will remain the statewide application to avoid duplication. Staff will form an evaluation committee to score and rank the submitted applications.

#### Programming in the TIP:

Project sponsors will be able to add the projects into the TIP following CTC approval of the Regional ATP program in March 2019.

#### ATP Contact:

For additional information, please go to the State ATP website

(http://www.catc.ca.gov/programs/atp/), MTC's ATP website (http://mtc.ca.gov/our-work/invest-protect/investment-strategies-commitments/protect-our-climate/active-transportation), or contact Karl Anderson, ATP Program Manager, 415-778-6645, <a href="mailto:kanderson@bayareametro.gov">kanderson@bayareametro.gov</a>.



METROPOLITAN
TRANSPORTATION
COMMISSION

Bay Area Metro Center 375 Beale Street, Suite 800 San Francisco, CA 94105 415.778.6700 www.mtc.ca.gov

Jake Mackenzie, Chair Sonoma County and Cities

March 28, 2018

Scott Haggerty, Vice Chair

Alicia C. Aguirre Cities of San Mateo County

Tom Azumbrado U.S. Department of Housing and Urban Development

Jeannie Bruins Cities of Santa Clara County

> Damon Connolly Marin County and Cities

Dave Cortese Santa Clara County

Carol Dutra-Vernaci Cities of Alameda County

**Dorene M. Giacopini**U.S. Department of Transportation

Federal D. Glover Contra Costa County

Anne W. Halsted San Francisco Bay Conservation and Development Commission

Nick Josefowitz San Francisco Mayor's Appointee

Jane Kim
City and County of San Francisco

Sam Liccardo San Jose Mayor's Appointee

> Alfredo Pedroza Napa County and Cities

Julie Pierce Association of Bay Area Governments

> Bijan Sartipi California State Transportation Agency

Libby Schaaf Oakland Mayor's Appointee

> Warren Slocum San Mateo County

James P. Spering Solano County and Cities

Amy R. Worth
Cities of Contra Costa County

Steve Heminger

Alix Bockelman
Deputy Executive Director, Policy

Andrew B. Fremier
Deputy Executive Director, Operations

Brad Paul
Deputy Executive Director,
Local Government Services

Susan Bransen, Executive Director California Transportation Commission 1120 N Street, Room 2221 – MS 52 Sacramento, CA 95814

RE: Active Transportation Program (ATP) Cycle 4 Comments

Dear Ms. Bransen:

Thank you for the opportunity to comment on the upcoming Active Transportation Program (ATP) Cycle 4 Guidelines proposed for adoption at the May 2018 CTC meeting. MTC would like to offer the region's comments and suggestions from our experience in administering the Bay Area's large-MPO share of ATP.

#### • Caltrans Applications for the Statewide Component

Recognizing Caltrans as an eligible applicant for ATP funds, MTC encourages the Guidelines require Caltrans-nominated projects to receive concurrence from or illustrate coordination with the local and/or regional agency. Currently, locally-nominated projects on or adjacent to the state highway system requires Caltrans concurrence; therefore, the reverse should also be required to assure that local communities are supportive of and have provided feedback on the proposed Caltrans ATP projects. Further, we suggest some form of limitation on the funding that can go to Caltrans-nominated projects, in order to preserve most funding for local agencies. Finally, the region encourages Caltrans to publicize how they will prioritize among their projects statewide.

#### Refined Disadvantaged Communities Definition

MTC would like to thank the Commission for updating the criteria for the regional definition of disadvantaged communities (DACs). Additionally, MTC agrees that each regional definition must document a robust public outreach process that includes the input of community stakeholders. We believe this supports the goals and principles of the ATP.

Thank you for your consideration of the region's comments. If you have any questions about our comments or any other ATP-related issues, please contact me at (415) 778-6722, or Kenneth Kao of my staff at (415) 778-6768.

Sincerely,

Anne Richman

Director, Programming & Allocations

Ame Rille

AR: KA

cc: Laurie Waters, California Transportation Commission ATP Coordinator
April Nitsos, Caltrans ATP Program Manger
Sylvia Fung, Caltrans District 4 Local Assistance Engineer
Joel Goldberg, San Francisco MTA – ATP Technical Advisory Committee Member
Paul Keener, Alameda Public Works – ATP Technical Advisory Committee Member
Patricia Chen, Los Angeles Metro – RTPA Moderator

J:\PROJECT\Funding\ATP\Regional ATP\2019 rATP (Cycle 4)\Correspondence\Ltr- ATP4 Comments 2018-3-29.docx

Date: April 25, 2018

W.I.: 1515 Referred by: PAC

#### **ABSTRACT**

#### Resolution No. 4324

This resolution adopts the Active Transportation Program (ATP) Regional Program Cycle 4 Guidelines for the San Francisco Bay Area, for submission to the California Transportation Commission (CTC), consistent with the provisions of Senate Bill 99 and Assembly Bill 101.

This resolution includes the following attachments:

Attachment A – Guidelines: Policies, Procedures, and Project Selection Criteria

Attachment B - 2019 Regional ATP Program of Projects

Further discussion of these actions is contained in the summary sheet to the MTC Programming and Allocations Committee dated April 11, 2018.

Date: April 25, 2018

W.I.: 1515 Referred by: PAC

RE: Adoption of Regional Active Transportation Program (ATP)

Cycle 4 Guidelines and Program of Projects

### METROPOLITAN TRANSPORTATION COMMISSION RESOLUTION NO. 4324

WHEREAS, the Metropolitan Transportation Commission (MTC) is the regional transportation planning agency for the San Francisco Bay Area pursuant to Government Code Section 66500 *et seq.*; and

WHEREAS, MTC has adopted and periodically revises, pursuant to Government Code Sections 66508 and 65080, a Regional Transportation Plan (RTP); and

WHEREAS, MTC is the designated Metropolitan Planning Organization (MPO) for the nine-county San Francisco Bay Area region and is required to prepare and endorse a Transportation Improvement Program (TIP) which includes federal funds; and

WHEREAS, MTC is the designated recipient for federal funding administered by the Federal Highway Administration (FHWA) assigned to the MPO/Regional Transportation Planning Agency (RTPA) of the San Francisco Bay Area for the programming of projects (regional federal funds); and

WHEREAS, the California State Legislature passed and the Governor signed into law Senate Bill 99 (Chapter 359, Statutes 2013) and Assembly Bill 101 (Chapter 354, Statutes 2013), establishing the Active Transportation Program (ATP); and

WHEREAS, MTC adopts, pursuant to Streets and Highways Code Section 2381(a)(1), an Active Transportation Program of Projects using a competitive process consistent with guidelines adopted by the California Transportation Commission (CTC) pursuant to Streets and Highways Code Section 2382(a), that is submitted to the CTC and the California Department of Transportation (Caltrans); and

WHEREAS, MTC has developed, in cooperation with CTC, Caltrans, operators of publicly owned mass transportation services, congestion management agencies, countywide

MTC Resolution No. 4324 Page 2

transportation planning agencies, and local governments, guidelines to be used in the development of the ATP; and

WHEREAS, a multi-disciplinary advisory group evaluates and recommends candidate ATP projects for MTC inclusion in the Active Transportation Program of Projects; and

WHEREAS, the ATP is subject to public review and comment; now, therefore, be it

<u>RESOLVED</u>, that MTC approves the guidelines to be used in the evaluation of candidate projects for inclusion in the ATP, as set forth in Attachment A of this resolution, and be it further

<u>RESOLVED</u>, that MTC approves the Active Transportation Program of Projects, as set forth in Attachment B of this resolution, and be it further

<u>RESOLVED</u> that the Executive Director or designee can make technical adjustments and other non-substantial revisions; and be it further

<u>RESOLVED</u>, that the Executive Director shall forward a copy of this resolution, and such other information as may be required to the CTC, Caltrans, and to such other agencies as may be appropriate.

METROPOLITAN TRA	ANSPORTATION COMMISSION
Jake Mackenzie, Chair	

The above resolution was entered into by the Metropolitan Transportation Commission at a regular meeting of the Commission held in San Francisco, California, on April 25, 2018.

Date: April 25, 2018

W.I.: 1515 Referred by: PAC

> Attachment A Resolution No. 4324 Page 1 of 14

# 2019 Regional Active Transportation Program (ATP)

Cycle 4

**Guidelines** 

**April 25, 2018** 

MTC Resolution No. 4324
Attachment A

Metropolitan Transportation Commission Programming and Allocations Section

http://mtc.ca.gov/our-work/fund-invest

Date: April 25, 2018

W.I.: 1515 Referred by: PAC

> Attachment A Resolution No. 4324

Page 2 of 14

# 2019 Regional Active Transportation Program (ATP) Cycle 4 Guidelines Table of Contents

Background	3
Development Principles	3
CTC Guidelines	4
ATP Development Schedule	4
ATP Regional Shares	
Public Involvement Process	4
ATP Projects in the Transportation Improvement Program (TIP)(TIP)	4
Deviations from Statewide Policies	4
1. Application Process and Additional Regional Screening/Evaluation Criteria	5
2. Definition, Evaluation, and Funding Minimum for Disadvantaged Communities	5
3. Establish a Target for Project Funding Requests \$1 million and Under	7
4. Match Requirement	7
5. Contingency Project List	7
Application Process	8
Project Application	8
Additional Project Screening Criteria, Including Readiness	8
Additional Project Evaluation Criteria	9
Additional Regional Policies	10
Title VI Compliance	10
MTC Resolution No. 3606 Compliance – Regional Project Delivery Policy	10
MTC Resolution No. 3765 Compliance – Complete Streets Checklist	11
Appendix A-1: ATP Development Schedule	12
Appendix A-2: MTC ATP Regional Shares	13
Appendix A-3: Regional ATP Project Application	14

#### 2019 Regional Active Transportation Program Cycle 4 Guidelines

#### **Background**

In September 2013, the Governor signed Senate Bill 99 (Chapter 359, Statutes 2013) and Assembly Bill 101 (Chapter 254, Statutes 2013) into law, creating the Active Transportation Program (ATP). The State envisions the ATP to consolidate a number of other funding sources intended to promote active transportation, such as the Bicycle Transportation Account and Transportation Alternatives Program, into a single program.

State and federal law separate ATP funds into three main components, distributed as follows:

- 50% to the state for a statewide competitive program
- 10% to the small urban and rural area competitive program to be managed by the state
- 40% to the large urbanized area competitive program, with funding distributed by population and managed by the Metropolitan Planning Organization (MPO) hereinafter referred to as the "Regional Active Transportation Program"

The California Transportation Commission (CTC) developed guidelines for the Cycle 4 ATP are expected to be adopted in May 2018. The CTC Guidelines lay out the programming policies, procedures, and project selection criteria for the statewide competitive program, as well as for the small urban/rural and large MPO regional competitive programs. Large MPOs, such as MTC, have the option of developing regional policies, procedures, and project selection criteria that differ from those adopted by CTC, provided the regional guidelines are approved by CTC.

This document serves as MTC's Cycle 4 Regional ATP Guidelines that substantially follow those of the CTC, but include a number of differences based on the region's existing policies and priorities. MTC adopted these Guidelines for the MTC Regional Active Transportation Program on April 25, 2018, for final consideration by the CTC in May 2018.

#### **Development Principles**

The following principles will frame the development of MTC's Regional ATP.

- MTC will work with CTC staff, Caltrans, Congestion Management Agencies (CMAs), transit operators, regional Active Transportation Working Group, and interested stakeholders to develop the Regional Active Transportation Program.
- ATP investments must advance the objectives of the Regional Transportation Plan (RTP)/Sustainable Communities Strategy.
- MTC will exceed the State's 25% minimum programming requirement to projects benefiting disadvantaged communities.
- MTC will continue to work with Caltrans, CMAs, transit operators, and project sponsors to seek
  efficiencies and streamlining for delivering projects in the federal-aid process.
- MTC will continue to advocate that all project savings and un-programmed balances remain within the ATP program rather than redirected to the State Highway Account, and specifically that savings

and balances in the 40% Large MPO programs remain within the regional programs, consistent with federal guidance on the Transportation Alternative Program (TAP).

#### **CTC Guidelines**

The California Transportation Commission (CTC) ATP Guidelines are expected to be adopted in May 2018, and are available at: <a href="http://www.catc.ca.gov/programs/atp/">http://www.catc.ca.gov/programs/atp/</a>. The approved CTC Guidelines for the Active Transportation Program, as posted on the CTC website, are incorporated in MTC's Regional ATP Guidelines via this reference. All project sponsors are required to follow both the MTC and CTC ATP Guidelines in the development and implementation of the Regional ATP.

#### **ATP Development Schedule**

Development of the ATP will follow the schedule outlined in Appendix A-1 of this guidance, which is subject to change.

#### **ATP Regional Shares**

Appendix A-2 of this guidance provides the MTC regional shares for Cycle 4 of ATP funding (FY 2019-20 through FY 2022-23); consistent with the ATP Fund Estimate scheduled for adoption by the CTC. Appendix A-2 also includes the State's 25% minimum programming requirement to projects benefiting disadvantaged communities.

#### **Public Involvement Process**

In developing the ATP, MTC is committed to a broad, inclusive public involvement process consistent with MTC's Public Participation Plan, available at <a href="http://mtc.ca.gov/about-mtc/public-participation-plan">http://mtc.ca.gov/about-mtc/public-participation-plan</a>.

#### ATP Projects in the Transportation Improvement Program (TIP)

Consistent with state and federal requirements, ATP funded projects must be programmed in the TIP prior to seeking a CTC allocation. Selected projects must complete and submit a Fund Management System (FMS) application by July 1, 2019 in order to be included in the TIP. In addition, MTC requires that a federal Request for Authorization (RFA) be submitted simultaneously with the ATP allocation request to Caltrans and CTC when the ATP project includes federal funds. Unless a state-only funding exception is granted, ATP funds will contain federal funds. Therefore, projects must receive a CTC allocation and a federal authorization to proceed prior to the expenditure of eligible costs or advertisement of contract award.

#### **Deviations from Statewide Policies**

Below are MTC-region specific policies as they apply to the Regional Active Transportation Program. These policies differ from CTC's Guidelines.

#### 1. Application Process and Additional Regional Screening/Evaluation Criteria

MTC elects to hold a separate call for projects for the Regional Active Transportation Program, and has additional evaluation and screening criteria. Further information on these changes, as well as instructions on the application process are detailed later in this guidance.

Project sponsors may apply for either the State ATP program or Regional ATP program, or both. Sponsors applying to the State ATP program or to both the state and regional programs must submit a copy of their state application to MTC. In order to be considered for the regional program, including consideration if unsuccessful in the statewide program, applicants must meet all regional requirements and submit a regional application by the application deadline.

### 2. Definition, Evaluation, and Funding Minimum for Disadvantaged Communities Definition

The MTC region has already adopted a measure to define Disadvantaged Communities (DACs) known as "Communities of Concern". MTC updated the Communities of Concern (COCs) definition in January 2016 as a part of the *Plan Bay Area 2040* Equity Framework. For the purposes of meeting the State's 25% DAC minimum requirement in the Regional ATP, MTC elects to use MTC's COC definition.

MTC's Communities of Concern are defined as those census tracts that have concentration of both minority and low-income households, or that have a concentration of 3 or more of the remaining 6 factors below (#3 to #8), but only if they also have a concentration of low-income households. The concentration thresholds for these factors are described below.

Disadvantage Factor	% of Regional	Concentration
	Population	Threshold
1. Minority Population	58%	70%
2. Low Income (<200% of Poverty) Population	25%	30%
3. Limited English Proficiency Population	9%	20%
4. Zero-Vehicle Households	10%	10%
5. Seniors 75 Years and Over	6%	10%
6. People with Disability	9%	25%
7. Single-Parent Families	14%	20%
8. Severely Rent-Burdened Households	11%	15%

Based on this definition, 22% of the region's population is located in Communities of Concern. MTC's Communities of Concern definition of Disadvantaged Communities meets the State's legislative intent, and has already been in use in the MTC region for planning and programming purposes.

Additional discussion of the Communities of Concern definition and methodology are included in the *Plan Bay Area 2040* Equity Analysis Report, available online at:

https://www.planbayarea.org/2040-plan/plan-details/equity-analysis

Information regarding the 2016 update is available online at:

https://mtc.legistar.com/View.ashx?M=F&ID=4216456&GUID=42E0CBF3-9490-4A6D-A6A6-B04003451057. The last link also includes a static map of the COC locations. An interactive online map is available at: <a href="http://opendata.mtc.ca.gov/datasets/MTC::mtc-communities-of-concern-acs-2012-2016-2018?geometry=-132.743%2C36.37%2C-111.836%2C39.404">http://opendata.mtc.ca.gov/datasets/MTC::mtc-communities-of-concern-acs-2012-2016-2018?geometry=-132.743%2C36.37%2C-111.836%2C39.404</a>.

#### Community-Based Transportation Plans (CBTPs)

The Community-Based Transportation Planning Program is a collaborative planning process that involves residents in low-income Bay Area communities, community- and faith-based organizations that serve them, transit operators, county congestion management agencies (CMAs), and MTC. Each plan includes locally identified transportation needs, as well as solutions to address them. Each plan reflects the objectives of the program, which are to:

- emphasize community participation in prioritizing transportation needs and identifying potential solutions;
- foster collaboration between local residents, community-based organizations, transit operators, CMAs and MTC; and
- build community capacity by involving community-based organizations in the planning process.

Project findings are forwarded to applicable local or county-level policy boards, as well as to MTC, for consideration in planning, funding and implementation discussions.

#### Vision Zero Policy or Bike and Pedestrian Safety Policy or Plan

Vision Zero is a traffic safety policy that strives to achieve safety for all road users, setting the goal of zero traffic fatalities or severe injuries. Vision Zero policies maintain that traffic deaths and severe injuries are preventable and focus attention on the shortcomings of the transportation system itself, including the built environment, policies, and technologies that influence behavior. Each Vision Zero policy generally contains five core resolutions:

- Traffic deaths and severe injuries are acknowledged to be preventable.
- Human life and health are prioritized within all aspects of transportation systems.
- Acknowledgement that human error is inevitable, and transportation systems should be forgiving.
- Safety work should focus on systems-level changes above influencing individual behavior.
- Speed is recognized and prioritized as the fundamental factor in crash severity.

Alternatively, jurisdictions may adopt policies or a plan addressing bicycle and pedestrian safety, in the spirit of Vision Zero.

Attachment A MTC Resolution No. 4324 April 25, 2018 Page 7 of 14

#### Scoring

MTC elects to change the statewide application's scoring point value for Disadvantaged Communities, assigning the value to 60% of the statewide scoring value. Twenty percent of the statewide scoring value will be awarded for projects identified in an approved Community-Based Transportation Plan (CBTP) or similar, and the remaining 20% to projects within a jurisdiction with a Vision Zero or Bike and Pedestrian Safety Policy or Plan. The applicant will provide proof of CBTP consistency and Vision Zero or safety policy or plan in the supplemental regional application.

#### 3. Establish a Target for Project Funding Requests \$1 million and Under

MTC elects to establish a target of 10% of ATP funds for project requests of \$1 million and under. The goal of the target is to encourage smaller project applications throughout the region. If the 10% target is not met based on score order, projects requesting \$1 million and under which score five or fewer points under the lowest scoring funded project may be added to the Program in order to meet the target.

Project requests over \$1 million must meet federal requirements and receive federal funds, while project requests \$1 million and will be prioritized for state-only funding. Exceptions may be granted on a case-by-case basis, subject to the federal/state funding availability identified in Appendix A-2.

#### 4. Match Requirement

The CTC Guidelines do not require a match for Statewide ATP projects. The CTC Guidelines allow MPOs to define different match requirements for the Regional ATP.

Differing from CTC Guidelines, MTC elects to impose a local match requirement for the regional ATP of 11.47%, with match waivers for projects benefiting a Community of Concern, stand-alone non-infrastructure projects, and safe routes to schools projects. As an added provision, a project sponsor may request the local match requirement be waived for the construction phase of an infrastructure project if the pre-construction phases are entirely funded using non-federal and non-ATP funds. This provision minimizes the number of federalized phases requiring an E-76 through Caltrans Local Assistance.

#### 5. Contingency Project List

MTC will adopt a list of projects for programming the Regional ATP that is financially constrained against the amount of ATP funding available (as identified in the approved ATP Fund Estimate). In addition, MTC will include a list of contingency projects, ranked in priority order based on the project's evaluation score. MTC intends to fund projects on the contingency list should there be any project failures or savings in the Cycle 4 Regional ATP. This will ensure that the Regional ATP will fully use all ATP funds, and that no ATP funds are lost to the region. The contingency list is valid until the adoption of the next ATP Cycle.

Attachment A MTC Resolution No. 4324 April 25, 2018 Page 8 of 14

#### **Application Process**

#### **Project Application**

Upon CTC concurrence of MTC's Regional ATP Guidelines, MTC will issue a call for projects for the Regional Active Transportation Program. Project sponsors must complete an application for each project proposed for funding in the ATP, consisting of the items included in Appendix A-3 of this guidance. Project sponsors must use the Project Programming Request (PPR) forms provided by Caltrans for all projects. The PPR must be submitted electronically in Microsoft Excel format for upload into the regional and statewide databases. All application materials, in the form of 3 hard copies and 1 electronic copy must be received by MTC or postmarked no later than July 31, 2018 in order to be considered.

#### **Additional Project Screening Criteria, Including Readiness**

In addition to the CTC Guidelines, all projects included in the ATP must meet the following screening criteria.

- **A. Prohibition of Multiple Phases in Same Year.** Project sponsors must provide sufficient time between the scheduled allocation of environmental funds and the start of design, right of way or construction. Therefore, projects may not have more than one phase programmed per fiscal year, except for design and right of way, which may be programmed in the same fiscal year. Exceptions may be made on a case-by-case basis.
- **B. Deliverability.** Project sponsors must demonstrate they can meet the delivery timeframe of the Active Transportation Program. Projects that can be delivered (receive a CTC allocation and federal authorization to proceed for federal funds) earlier, shall receive priority for funding over other projects. As specified in MTC's Regional Project Delivery Policy (MTC Resolution No. 3606, Revised), sponsors must submit the CTC allocation and obligation paperwork to Caltrans/CTC by November 1 of the programmed fiscal year, and receive the federal authorization to proceed (E-76 / federal obligation) by January 31 of the programmed fiscal year. There are no extensions to these regional delivery deadlines.

#### C. One Bay Area Grant (OBAG) 2 Requirements.

a. Consistency with OBAG 2 Housing Element Requirement. Jurisdictions (cities and counties) must have a general plan housing element adopted and certified by the California Department of Housing and Community Development (HCD) for 2014-2022 RHNA by May 31, 2015. Jurisdictions that have failed to meet this deadline must have their housing elements certified by HCD by June 30, 2016 in order to be eligible to receive ATP funding. Furthermore, under state statute, jurisdictions are required to submit Housing Element Annual Reports by April 1 every year. All cities and counties receiving ATP funding must comply with this requirement during the entire ATP funding period or risk deprogramming of ATP funding.

- b. Consistency with OBAG 2 Complete Streets Policy. Complete Streets are an essential part of promoting active transportation. To that end, project sponsors must supply documentation that the jurisdiction(s) in which the project is located meets the OBAG Complete Streets Policy by July 31, 2018. The policy may be met by the jurisdiction either having updated the General Plan after January 1, 2010 to be consistent with the Complete Streets Act of 2008, or adopting a complete streets policy resolution incorporating MTC's complete streets requirements. For further information regarding MTC's OBAG Complete Streets Policy, refer to the OBAG 2 website at: <a href="http://mtc.ca.gov/our-work/fund-invest/federal-funding/obag-2">http://mtc.ca.gov/our-work/fund-invest/federal-funding/obag-2</a>. A sample complete streets policy resolution is available at: <a href="http://mtc.ca.gov/sites/default/files/OBAG-2">http://mtc.ca.gov/sites/default/files/OBAG-2</a> Reso Guidance Final.pdf</a>
- **D. Transit Agency Coordination.** Applicants must demonstrate coordination with affected transit agencies in the supplemental regional application. This should be in the form of a support letter or other discussion showing coordination with affected transit operators. Projects that do not impact transit operations should indicate "no impact". Otherwise, an application may be disqualified based on lack of coordination with affected transit operators.

#### **Additional Project Evaluation Criteria**

MTC will use the CTC project evaluation criteria as set forth in the CTC Guidelines, with additional criteria for the Regional Active Transportation Program. The additional criteria are:

- Consistency with Regional Priorities and Planning Efforts. (0 to 7 points)
   Applicants shall describe the project's consistency with previously-approved regional priorities, and how the project supports *Plan Bay Area 2040*. Points will be awarded for the degree of the proposed project's consistency with regional priorities, such as:
  - o Consistency with *Plan Bay Area 2040*'s Healthy and Safe Community goals and Transportation Demand Management strategies.
  - Consistency with MTC's Spare the Air Youth and Safe Routes to School Program, making it safer and easier for students and teachers to walk or bike to school.
  - o Bay Trail build-out
  - o Regional Bike Network build-out
  - o Gap closures in the Regional Bike Network
  - Multi-jurisdictional projects
- Completion of Approved Environmental Document. (0 or 3 points)
   While the Active Transportation Program may fund pre-construction phases of projects, including the environmental document phase, the region prefers projects which are environmentally cleared in order to promote certainty in project delivery and project scope. Applicants that provide evidence of an approved environmental document consistent with the California Environmental Quality Act (CEQA) and National Environmental Policy Act (NEPA) will receive additional points. If requesting state-only funding, only CEQA documentation is required. Evidence may be provided by the following methods:
  - Photocopy of the approved environmental document cover and executive summary;

- o Link to the approved environmental document available online;
- Full soft copy of the environmental document provided on the electronic copy of the application;
- o Documentation from Caltrans regarding environmental approval; and/or
- Other Council/Board action, such as resolutions and/or Planning Department approval of environmental document.

This provision does not apply to planning activities or stand-alone non-infrastructure projects, which receive the full points to this criterion regardless of environmental status at the time of application. These projects must still follow any applicable CEQA or NEPA requirements to receive ATP funding.

- Countywide Plans/Goals Consistency Determination. (0 or -2 point)
   Following the application due date, MTC will share the received applications with the County Congestion Management Agencies (CMAs) or Countywide Transportation Planning Agency (collectively referred to as "CMAs"). The CMAs will review the applications for consistency with adopted countywide transportation plans, active transportation plans, and/or other countywide goals, as applicable. The CMAs will provide MTC a list of projects determined to be inconsistent with countywide plans and/or goals no later than October 1, 2018.
   Inconsistent projects will receive a 2 point penalty; consistent projects will be held harmless.
- Deliverability Determination. (0 or -5 points)
   The regional program evaluation committee, in consultation with MTC staff, will review each application's project delivery schedule for ability to meet regional deadlines as described in MTC Resolution No. 3606, Revised. Projects that are deemed unable to allocate ATP funds within the four programming years of Cycle 4 (FY 2019-20 through FY 2022-23) shall receive a 5 point penalty. Projects that are deemed able to allocate within the four programming years of Cycle 4 will be held harmless.

#### **Additional Regional Policies**

#### **Title VI Compliance**

Investments made in the ATP must be consistent with federal Title VI requirements. Title VI prohibits discrimination on the basis of race, color, disability, and national origin in programs and activities receiving federal financial assistance.

#### MTC Resolution No. 3606 Compliance - Regional Project Delivery Policy

The CTC ATP Guidelines establish timely use of funds and project delivery requirements for ATP projects. Missing critical milestones could result in deletion of the project from the ATP, and a permanent loss of funds to the region. Therefore, these timely use of funds deadlines must be considered in programming the various project phases in the ATP. While the CTC Guidelines provide some flexibility with respect to these deadlines by allowing for deadline extensions under certain circumstances, the CTC is very clear that deadline extensions will be the exception rather than the rule. MTC Resolution No. 3606 details the Regional Project Delivery Policy for regional discretionary funding, which may be more restrictive than the State's delivery policy. All projects in the regional

ATP are subject to the Regional Project Delivery Policy (MTC Resolution 3606), including the adoption of a Resolution of Local Support for selected projects by July 1, 2019. For additional information, refer to http://mtc.ca.gov/our-work/fund-invest/federal-funding/project-delivery.

#### MTC Resolution No. 3765 Compliance - Complete Streets Checklist

MTC's Resolution No. 3765 requires project sponsors to complete a checklist that considers the needs of bicycles and pedestrians for applicable projects. The Complete Streets Checklist (also known as "Routine Accommodations Checklist") is available through MTC's website online at <a href="http://mtc.ca.gov/our-work/plans-projects/bicycle-pedestrian-planning/complete-streets">http://mtc.ca.gov/our-work/plans-projects/bicycle-pedestrian-planning/complete-streets</a>. Furthermore, it is encouraged that all bicycle projects programmed in the ATP support the Regional Bicycle Network and county-wide bicycle plans. Guidance on considering bicycle transportation can be found in MTC's 2009 Regional Bicycle Plan (a component of Transportation 2035) and Caltrans Deputy Directive 64. MTC's Regional Bicycle Plan, containing federal, state and regional polices for accommodating bicycles and non-motorized travel, is available on MTC's Web site at: <a href="http://mtc.ca.gov/our-work/plans-projects/bicycle-pedestrian-planning">http://mtc.ca.gov/our-work/plans-projects/bicycle-pedestrian-planning</a>.

METROPOLITAN TRANSPORTATION COMMISSION (MTC)  2019 Regional Active Transportation Program (ATP) Cycle 4  Appendix A-1: ATP Development Schedule (Subject to Change)  April 25, 2018					
January 2018	CTC releases draft ATP Guidelines				
February 2018	Draft Regional ATP Guidelines presented to Working Groups				
April 11, 2018	MTC Programming and Allocations Committee (PAC) review and recommendation of final Regional ATP Guidelines				
April 25, 2018	MTC Commission scheduled adoption of Regional ATP Guidelines MTC submits adopted Regional ATP Guidelines to CTC for consideration				
May 16-17, 2018	CTC scheduled adoption of State ATP Guidelines CTC scheduled approval of MTC's Regional ATP Guidelines				
May 16, 2018	CTC scheduled release of ATP Call for Projects for Statewide Competitive Program MTC scheduled release of ATP Call for Projects for Regional Program				
July 31, 2018	State ATP Applications Due to CTC (Statewide Program) Regional ATP Applications Due to MTC (Regional Program)				
December 31, 2018	CTC releases staff recommendation for ATP Statewide Competitive Program				
January 2019	ATP Statewide Program Adoption: CTC scheduled to adopt statewide program and transmit unsuccessful projects to the Regions for consideration				
February 15, 2019	MTC releases staff recommendation for ATP Regional Program				
February/March 2019	Working Group discussions of staff recommendations				
March 13, 2019	MTC Programming and Allocation Committee (PAC) scheduled review and recommendation of final ATP Regional Program				
March 27, 2019	<b>ATP Regional Program Adoption:</b> MTC Commission scheduled approval of ATP regional program and transmittal to CTC for consideration				
June 2019	CTC Approval of ATP Regional Program				
July 1, 2019	<b>TIP Amendment Deadline:</b> Successful ATP project sponsors to submit 2019 TIP Amendment, including Resolution of Local Support				
September 25, 2019	MTC Commission scheduled to approve TIP Amendment to add ATP projects into federal TIP				
November 1, 2019	Allocation/Obligation Submittal Deadline for Regional ATP projects programmed in FY 2019-20				
November 20, 2019	TIP Approval: FHWA/FTA anticipated approval of ATP projects in federal TIP				
January 31, 2020	Allocation/Obligation Deadline for Regional ATP projects programmed in FY 2019-20				
November 1, 2020	Allocation/Obligation Submittal Deadline for Regional ATP projects programmed in FY 2020-21				
January 31, 2021	Allocation/Obligation Deadline for Regional ATP projects programmed in FY 2020-21				
November 1, 2021	Allocation/Obligation Submittal Deadline for Regional ATP projects programmed in FY 2021-22				
January 31, 2022	Allocation/Obligation Deadline for Regional ATP projects programmed in FY 2021-22				
November 1, 2022	Allocation/Obligation Submittal Deadline for Regional ATP projects programmed in FY 2022-23				
January 31, 2023	Allocation/Obligation Deadline for Regional ATP projects programmed in FY 2022-23				

Shaded Area – Actions by State, CTC or Caltrans

#### **Metropolitan Transportation Commission (MTC)**

#### 2019 Regional Active Transportation Program (ATP) Cycle 4

#### **Appendix A-2: MTC ATP Regional Share Targets**

#### Cycle 4 Program - FY 2019-20 through FY 2022-23

ATP Regional Share

All numbers in thousands

Fund Source	FY 2019-20	FY 2020-21	FY 2021-22	FY 2022-23	Total
Federal STBG (TAP)			\$5,484	\$5,484	\$10,969
Federal Other			\$1,907	\$1,907	\$3,815
State	\$8,045	\$8,045			\$16,090
SB1			\$2,898	\$2,898	\$5,797
Total ATP Regional Share	\$8,045	\$8,045	\$10,290	\$10,290	\$36,670

#### State's 25% Disadvantaged Communities Minimum Requirement

Classification	FY 2019-20	FY 2020-21	FY 2021-22	FY 2022-23	Total
25% - Benefiting Disadvantaged Communities	\$2,011	\$2,011	\$2,572	\$2,572	\$9,167
75% - Anywhere in the Region	\$6,034	\$6,034	\$7,717	\$7,717	\$27,502
Total ATP Regional Share	\$8,045	\$8,045	\$10,290	\$10,290	\$36,670

#### Total Regional ATP Cycle 4 (FY 2019-20 through FY 2022-23)

ATP Regional Share - Total

All numbers in thousands

Fund Source	FY 2019-20	FY 2020-21	FY 2021-22	FY 2022-23	Total
All Fund Sources	\$8,045	\$8,045	\$10,290	\$10,290	\$36,670
Total ATP Regional Augmentation Share	\$8,045	\$8,045	\$10,290	\$10,290	\$36,670

### METROPOLITAN TRANSPORTATION COMMISSION (MTC) 2019 Regional Active Transportation Program (ATP) Cycle 4

#### **Appendix A-3: Regional ATP Project Application**

Project sponsors must submit a completed project application for each project proposed for funding in the Regional Active Transportation Program. The application consists of the following parts and are available on the Internet (as applicable) at: <a href="http://mtc.ca.gov/our-work/invest-protect/investment-strategies-commitments/protect-our-climate/active-transportation">http://mtc.ca.gov/our-work/invest-protect/investment-strategies-commitments/protect-our-climate/active-transportation</a>

- 1. Cover letter on Agency letterhead signed by the applicant's Chief Executive Officer or other officer authorized by the applicant's governing board
  - a. If the proposed project is implemented by an agency other than the project sponsor, documentation of the agreement between the two entities must be included
  - b. If proposing matching funds, the letter should include confirmation that these matching funds are available for the proposed project
- 2. Project application forms
  - a. Statewide ATP Application Form, available at <a href="http://www.catc.ca.gov/programs/ATP.htm">http://www.catc.ca.gov/programs/ATP.htm</a>
  - b. Regional ATP Supplemental Application Form, available at <a href="http://mtc.ca.gov/our-work/invest-protect/investment-strategies-commitments/protect-our-climate/active-transportation">http://mtc.ca.gov/our-work/invest-protect/investment-strategies-commitments/protect-our-climate/active-transportation</a>, including back-up documentation, as applicable, such as:
    - i. Community of Concern benefit evidence
    - ii. Environmental Documentation certification evidence (CEQA and NEPA, if requesting federal funds)
    - iii. OBAG 2 Complete Streets Policy and Housing Element compliance
    - iv. Community-Based Transportation Plan evidence
    - v. Vision Zero Policy or Bike and Pedestrian Safety Policy or Plan evidence
    - vi. Transit Agency Coordination evidence
- 3. Project Programming Request (PPR) form
  - a. Available at:
     http://www.dot.ca.gov/hq/transprog/ocip/pprs/2 21 2018 project programming request template.xls
- 4. Complete Streets Checklist
  - a. Available at: <a href="http://mtc.ca.gov/our-work/plans-projects/bicycle-pedestrian-planning/complete-streets">http://mtc.ca.gov/our-work/plans-projects/bicycle-pedestrian-planning/complete-streets</a>
  - b. Not necessary for Planning or Non-Infrastructure projects.

Note: Selected projects are also required to provide a Resolution of Local Support for the project no later than April 1, 2019.

Attachment B
Metropolitan Transportation Commission
2017 Active Transportation Program (ATP)
Cycle 4
FY 2018-19 through FY 2022-23
Regional ATP Cycle 4 List of Projects

MTC Resolution No. 4324 Attachment B Adopted: April 25, 2018

Regional ATP Cycle 4 Projects (in county order)

County	Implementing Agency	Project	ı	Regional ATP	
	SELECTED PROJECTS WILL BE ADDED VIA AMEN	NDMENT TO THIS RESOLUTION	(	\$	-
			(	\$	-
			TOTAL:		\$0
J:\SECTION\ALLSTAFF\Resolution\TEMP-RES\MTC\RES-4324_ATP-Cycle4\[tmp-4324_Attachment-B.xlsx]rATP - 2018-02-28					

Regional ATP Cycle 4 Augmentation Contingency List (in descending score order)

County	Implementing Agency	Project	Regio	Regional ATP	
			\$	-	
			TOTAL:	\$0	

J:\SECTION\ALLSTAFF\Resolution\TEMP-RES\MTC\RES-4324\_ATP-Cycle4\[tmp-4324\_Attachment-B.xlsx]rATP - 2018-02-28

# Metropolitan Transportation Commission

375 Beale Street, Suite 800 San Francisco, CA 94105

#### Legislation Details (With Text)

File #: 18-0332 Version: 1 Name:

Type: Report Status: Agenda Ready

File created: 4/18/2018 In control: Metropolitan Transportation Commission

On agenda: 4/25/2018 Final action:

Title: Closed Session - CONFERENCE WITH LEGAL COUNSEL - ANTICIPATED LITIGATION

Significant exposure to litigation/Initiation of litigation: The Commission will meet in closed session to confer with legal counsel pursuant to Government Code Section 54956.9 (d)(2) and (d)(4) (two potential cases), the facts and circumstances of which concern monetary issues related to the

Commission's terminated contract with a counterparty.

Sponsors:

Indexes:

Code sections:

Attachments:

Date Ver. Action By Action Result

#### Subject:

Closed Session - CONFERENCE WITH LEGAL COUNSEL - ANTICIPATED LITIGATION

Significant exposure to litigation/Initiation of litigation: The Commission will meet in closed session to confer with legal counsel pursuant to Government Code Section 54956.9 (d)(2) and (d)(4) (two potential cases), the facts and circumstances of which concern monetary issues related to the Commission's terminated contract with a counterparty.

# Metropolitan Transportation Commission

375 Beale Street, Suite 800 San Francisco, CA 94105

Legislation Details (With Text)

**Commission Approval** 

Metropolitan Transportation Commission

Name:

Status:

In control:

Final action:

**File #**: 18-0333 **Version**: 1

**Type:** Report

**File created:** 4/18/2018

On agenda: 4/25/2018

Title: Open Session

Sponsors:

Indexes:

Code sections:

Attachments:

Date Ver. Action By Action Result

Subject:

Open Session

**Recommended Action:** 

**Commission Approval**