

Metropolitan Transportation Commission

Bay Area Metro Center 375 Beale Street San Francisco, CA 94105

Meeting Agenda

Metropolitan Transportation Commission

Alfredo Pedroza, Chair Nick Josefowitz, Vice Chair

Wednesday, February 28, 2024	9:40 AM	Board Room - 1st Floor

The Metropolitan Transportation Commission is scheduled to meet at 9:40 a.m. or immediately following the 9:35 a.m. Executive Committee meeting.

Meeting attendees may opt to attend in person for public comment and observation at 375 Beale Street, Board Room (1st Floor). In-person attendees must adhere to posted public health protocols while in the building. The meeting webcast will be available at https://mtc.ca.gov/whats-happening/meetings/live-webcasts. Members of the public are encouraged to participate remotely via Zoom at the following link or phone number.

Members of the public participating by Zoom wishing to speak should use the "raise hand" feature or dial *9. When called upon, unmute yourself or dial *6. In order to get the full Zoom experience, please make sure your application is up to date.

Attendee Link: https://bayareametro.zoom.us/j/81244119011 iPhone One-Tap: US: +13462487799,,81244119011# US (Houston) +12532158782,,81244119011# US (Tacoma) Join by Telephone (for higher quality, dial a number based on your current location) US: 888 788 0099 (Toll Free) or 877 853 5247 (Toll Free) Webinar ID: 812 4411 9011 International numbers available: https://bayareametro.zoom.us/u/kdELrtOhCs

> Detailed instructions on participating via Zoom are available at: https://bayareametro.zoom.us/u/kdR1hznEgA https://mtc.ca.gov/how-provide-public-comment-board-meeting-zoom

Members of the public may participate by phone or Zoom or may submit comments by email at info@bayareametro.gov by 5:00 p.m. the day before the scheduled meeting date. Please include the committee or board meeting name and agenda item number in the subject line. Due to the current circumstances, there may be limited opportunity to address comments during the meeting. All comments received will be submitted into the record. Clerk: Kimberly Ward

Roster

Alfredo Pedroza (Chair), Nick Josefowitz (Vice Chair), Margaret Abe-Koga, Eddie Ahn, David Canepa, Cindy Chavez, Carol Dutra-Vernaci, Dina El-Tawansy*, Victoria Fleming, Dorene M. Giacopini*, Federal D. Glover, Matt Mahan, Nate Miley, Stephanie Moulton-Peters, Sue Noack, Gina Papan, David Rabbitt, Hillary Ronen, Libby Schaaf*, James P. Spering, Sheng Thao *Non-Voting Members

1. Call to Order / Roll Call / Confirm Quorum

A quorum of the Commission shall be a majority of its voting members (10).

2. Chair's Report

3. Policy Advisory Council Report

3a. <u>24-0317</u> Policy Advisory Council Report

Action: Information

4. Executive Director's Report

4a.24-0318Executive Director's Report

Action: Information

5. Commissioner Comments

6. Consent Calendar

 6a.
 24-0194
 Approval of Commission Minutes of the January 24, 2024 Meeting

 Action:
 Commission Approval

 Attachments:
 6a 24-0194 Jan 24 2024 Draft Commission Meeting Minutes.pdf

Regional Network Management Committee

6b.	<u>24-0160</u>	MTC Resolution No. 4610, Revised. Regional Network Management Customer Advisory Group Charter - New Member Appointment
	<u>Action:</u>	Commission Approval
	<u>Presenter:</u>	Allison Quach
	<u>Attachments:</u>	6b 24-0160 Summary Sheet RNM Customer Advisory Group.pdf
		6b_24-0160_MTC_Resolution_4610.pdf

Programming and Allocations Committee

6c.	<u>24-0135</u>	MTC Resolution Nos. 4570, 4571, 4572, and 4626, Revised. Allocation of \$212 million in FY2023-24 Transportation Development Act, State Transit Assistance, Regional Measure 2, and AB1107 funds to the City of Fairfield, the San Francisco Municipal Transportation Agency and MTC to support transit operations and capital projects in the region.
	Action:	Commission Approval
	Presenter:	Luis Garcia
	Attachments:	6c 24-0135 Summary Sheet TDA STA RM2 AB1107.pdf
		6c_24-0135_MTC_Resolution_No_4570_Revised.pdf
		6c 24-0135 MTC Resolution No 4571 Revised.pdf
		6c_24-0135_MTC_Resolution_No_4572_Revised.pdf
		6c 24-0135 MTC Resolution No 4573 Revised.pdf
6d.	<u>24-0137</u>	MTC Resolution Nos. 3989, 4505 and 4540, Revised. Various revisions to the One Bay Area Grant programs (OBAG 2 and 3), Carbon Reduction Program, and MTC exchange program, including programming \$1 million in OBAG 3 Regional funds to MTC for Adaptive Ramp Metering on State Route 237 in Santa Clara County and changing the fund source for \$16.5 million in OBAG 2 and 3 projects from STP/CMAQ to CRP to facilitate timely CRP program delivery.
	<u>Action:</u>	Commission Approval
	<u>Presenter:</u>	Thomas Arndt
	<u>Attachments:</u>	6d 24-0137 Summary Sheet OBAG CRP Exchange.pdf
		6d_24-0137_MTC_Resolution_No_3989_Revised.pdf
		6d 24-0137 MTC Resolution No 4202 Revised.pdf
		6d_24-0137_MTC_Resolution_No_4505_Revised.pdf
		6d 24-0137 MTC Resolution No 4540 Revised.pdf

6e.	<u>24-0140</u>	MTC Resolution Nos. 4615, Revised, 4631, and 4632. Allocation of \$7.6 million in Regional Measure 3 capital funds to San Francisco Municipal Transportation Agency and Bay Area Toll Authority.		
	<u>Action:</u>	Commission Approval		
	<u>Presenter:</u>	Julieth Ortiz		
	<u>Attachments:</u>	6e_24-0140_Summary_Sheet_Resolutions_4615_Revised_4631_4632_RM3 A		
		6e 24-0140 Attachment A Capital Expenditure Plan Tracker.pdf		
		6e_24-0140_Attachment_B_RM3_February 2024_Project_Summaries.pdf		
		6e_24-0140_MTC_Resolution_No_4615_Revised.pdf		
		6e_24-0140_MTC_Resolution_No_4631_Revised.pdf		
		6e_24-0140_MTC_Resolution_No_4632.pdf		
6f.	<u>24-0142</u>	MTC Resolution No. 4545, Revised. 2023 Transportation Improvement Program (TIP) Amendment 2023-27.		
	Action:	Commission Approval		
	<u>Presenter:</u>	John Saelee		
	<u>Attachments:</u>	6f_24-0142_Summary_Sheet_Update_to_Commission.pdf		
		6f 24-0142 Updated Attachment 1 TIP Amendment 2023-27.pdf		
		6f_24-0142_Updated_MTC_Resolution_4545.pdf		
		6f 24-0142 PAC Summary Sheet MTC Reso 4545 TIP.pdf		

Committee Report

7. Programming and Allocations Committee Report (Chavez)

7a.24-0136MTC Resolution No. 4629. FY 2024-25 MTC Fund Estimate.

<u>Action:</u>	Annual Fund Estimate and proposed apportionment and distribution of approximately \$1 billion in Transportation Development Act (TDA) Local Transportation Fund, State Transit Assistance (STA), State of Good Repair (SGR) Program, Assembly Bill 1107 (AB 1107), transit-related bridge toll, and Low Carbon Transit Operations Program (LCTOP) funds for FY 2024-25. Commission Approval		
Presenter:	Terence Lee		
<u>Attachments:</u>	7a_24-0136_Summary_Sheet_Update_to_Commission.pdf 7a_24-0136_Updated_MTC_Resolution_No_4629.pdf		
	7a_24-0136_PAC_Summary_Sheet_MTC_Resolution_No_4629_Fund_Estimat 7a_24-0136_Fund_Estimate_Presentation.pdf		

7b.	<u>24-0138</u>	MTC Resolution No. 4630. Fiscal Year 2023-24 Productivity Improvement Program (PIP).		
		Recommend adoption of the Fiscal Year 2023-24 Productivity Improvement Program which incorporates the Senate Bill 125-related Regional Accountability Measures for emergency transit funding.		
	Action:	Commission Approval		
	<u>Presenter:</u>	Raleigh McCoy		
	<u>Attachments:</u>	7b_24-0138_Summary_Sheet_Update_to_Commission.pdf		
		7b_24-0138_Updated_Presentation_Post_PAC.pdf		
		7b_24-0138_PAC_Summary_Sheet_MTC_Resolution_No_4630_FY24_PIP.pdf		
		7b 24-0138 Attachment A PIP Progress Update.pdf		
		7b_24-0138_Attachment_B_MTC_Resloution_No_4619_Attachment_C.pdf		
		7b 24-0138 MTC Resolution No 4630.pdf		

8. Public Comment / Other Business

Commissioners and members of the public participating by Zoom wishing to speak should use the "raise hand" feature or dial *9. When called upon, unmute yourself or dial *6.

9. Adjournment / Next Meetings:

The next meeting of the Metropolitan Transportation Commission will be held on Wednesday, March 27, 2024 at the Bay Area Metro Center, 375 Beale Street, San Francisco, CA. **Public Comment:** The public is encouraged to comment on agenda items at Commission meetings by completing a request-to-speak card (available from staff) and passing it to the Commission secretary. Public comment may be limited by any of the procedures set forth in Section 3.09 of MTC's Procedures Manual (Resolution No. 1058, Revised) if, in the chair's judgment, it is necessary to maintain the orderly flow of business.

Meeting Conduct: If this meeting is willfully interrupted or disrupted by one or more persons rendering orderly conduct of the meeting unfeasible, the Chair may order the removal of individuals who are willfully disrupting the meeting. Such individuals may be arrested. If order cannot be restored by such removal, the members of the Commission may direct that the meeting room be cleared (except for representatives of the press or other news media not participating in the disturbance), and the session may continue.

Record of Meeting: Commission meetings are recorded. Copies of recordings are available at a nominal charge, or recordings may be listened to at MTC offices by appointment. Audiocasts are maintained on MTC's Web site (mtc.ca.gov) for public review for at least one year.

Accessibility and Title VI: MTC provides interpreter services/ADA accommodation upon request to persons with disabilities and individuals with limited-English proficiency who wish to address Commission matters. To request accommodation, please call (415) 778-6757. For TDD/TTY, call 711 and ask to be relayed to (415) 778-6700. We request at least three working days' notice to accommodate your request.

Acceso y el Titulo VI: La MTCproporciona servicios de interprete/asistencia del ADA solo con solicitarlo a las personas con discapacidades o las personas con conocimiento limitado del inglés que quieran dirigirse a la Comisión. Para solicitar asistencia,llame al (415) 778-6757. Para servicios TDD/TTY, llame al 711 y pida que lo conecten al (415) 778-6700. Le pedimos solicitar asistencia con tres días hábiles de anticipación.

無障礙及《民權法:第六章》措施:大都會交通委員會(MTC)會根據要求,為想了解委員會事務的 殘障人士或英語能力有限的民眾,提供口譯/手語翻譯服務。如果您需要相關的無障礙語言服務,請致 電 (415) 778-6757,如需使用TDD/TTY,請撥打 711 並請求轉接至 (415) 778-6700。為確保能夠為您提供 符合需求的安排,請至少提前三個工作日通知我們。

Attachments are sent to Commission members, key staff and others as appropriate. Copies will be available at the meeting.



Metropolitan Transportation Commission

Legislation Details (With Text)

File #:	24-0317	Version: 1	Name:	
Туре:	Report		Status:	Informational
File created:	2/20/2024		In control:	Metropolitan Transportation Commission
On agenda:	2/28/2024		Final action:	
Title:	Policy Advisor	y Council Report		
Sponsors:				
Indexes:				
Code sections:				
Attachments:				
Date	Ver. Action By	1	Actio	on Result

Subject:

Policy Advisory Council Report

Recommended Action:

Information



Metropolitan Transportation Commission

Legislation Details (With Text)

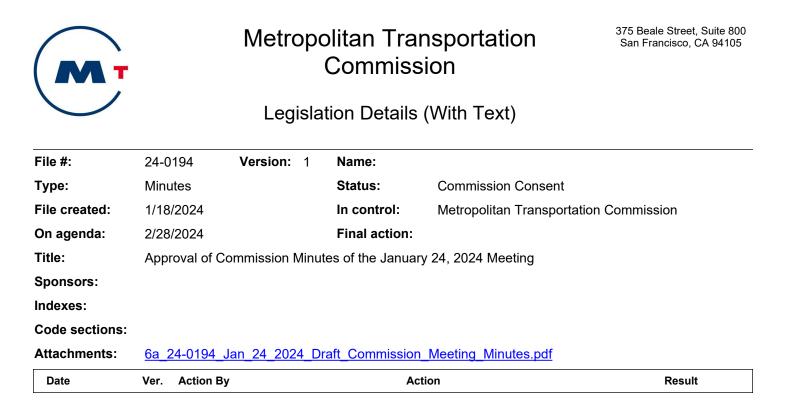
File #:	24-0318	Version: 1	Name:	
Туре:	Report		Status:	Informational
File created:	2/20/2024		In control:	Metropolitan Transportation Commission
On agenda:	2/28/2024		Final action:	
Title:	Executive Di	rector's Report		
Sponsors:				
Indexes:				
Code sections:				
Attachments:				
Date	Ver. Action E	Зу	Ac	tion Result

Subject:

Executive Director's Report

Recommended Action:

Information



Subject:

Approval of Commission Minutes of the January 24, 2024 Meeting

Recommended Action:

Commission Approval



Bay Area Metro Center 375 Beale Street San Francisco, CA 94105

Meeting Minutes

Metropolitan Transportation Commission

Alfredo Pedroza, Chair Nick Josefowitz, Vice Chair

Wednesday, January 24, 2024	9:45 AM	Board Room - 1st Floor
-----------------------------	---------	------------------------

Roster

Alfredo Pedroza (Chair), Nick Josefowitz (Vice Chair), Margaret Abe-Koga, Eddie Ahn, David Canepa, Cindy Chavez, Carol Dutra-Vernaci, Dina El-Tawansy*, Victoria Fleming, Dorene M. Giacopini*, Federal D. Glover, Matt Mahan, Nate Miley, Stephanie Moulton-Peters, Sue Noack, Gina Papan, David Rabbitt, Hillary Ronen, Libby Schaaf*, James P. Spering, Sheng Thao *Non-Voting Members

1. Call to Order / Roll Call / Confirm Quorum

- Present: 16 Chair Pedroza, Vice Chair Josefowitz, Commissioner Abe-Koga, Commissioner Ahn, Commissioner Canepa, Commissioner Chavez, Commissioner Dutra-Vernaci, Commissioner Fleming, Commissioner Glover, Commissioner Miley, Commissioner Moulton-Peters, Commissioner Noack, Commissioner Papan, Commissioner Rabbitt, Commissioner Ronen, and Commissioner Spering
- Absent: 2 Commissioner Mahan, and Commissioner Thao

Non-Voting Commissioner Present: Commissioner Giacopini and Commissioner Schaaf Non-Voting Commissioners Absent: Commissioner El-Tawansy

2. Chair's Report

2a. <u>24-0123</u> MTC Resolution No. 4628. Resolution of Appreciation for Leah Zippert on the occasion of her retirement from MTC.

Action: Commission Approval

Upon the motion by Commissioner Spering and seconded by Commissioner Glover, the Commission unanimously adopted MTC Resolution No. 4628. The motion carried by the following vote:

- Aye: 16 Chair Pedroza, Vice Chair Josefowitz, Commissioner Abe-Koga, Commissioner Ahn, Commissioner Canepa, Commissioner Chavez, Commissioner Dutra-Vernaci, Commissioner Fleming, Commissioner Glover, Commissioner Miley, Commissioner Moulton-Peters, Commissioner Noack, Commissioner Papan, Commissioner Rabbitt, Commissioner Ronen and Commissioner Spering
- Absent: 2 Commissioner Mahan and Commissioner Thao

3. Policy Advisory Council Report

3a. <u>24-0062</u> Policy Advisory Council Report

Action: Information

Warren Cushman was called to speak.

4. Executive Director's Report

4a. <u>24-0063</u> Executive Director's Report

Action: Information

5. Commissioner Comments

6. Consent Calendar

Upon the motion by Commissioner Moulton-Peters and seconded by Commissioner Chavez, the Commission unanimously approved the Consent Calendar by the following vote:

- Aye: 16 Chair Pedroza, Vice Chair Josefowitz, Commissioner Abe-Koga, Commissioner Ahn, Commissioner Canepa, Commissioner Chavez, Commissioner Dutra-Vernaci, Commissioner Fleming, Commissioner Glover, Commissioner Miley, Commissioner Moulton-Peters, Commissioner Noack, Commissioner Papan, Commissioner Rabbitt, Commissioner Ronen and Commissioner Spering
- Absent: 2 Commissioner Mahan and Commissioner Thao
- 6a.
 24-0064
 Approval of Commission Minutes of the December 20, 2023 Meeting

 Action:
 Commission Approval
- 6b. <u>24-0171</u> MTC Resolution No. 3931, Revised. Policy Advisory Council Appointment <u>Action:</u> Commission Approval <u>Presenter:</u> Ky-Nam Miller

Administration Committee

 6c.
 24-0053
 MTC Resolution No. 4563, Revised. Reauthorization of MTC Investment Policy.

Action: Commission Approval

Presenter: Natalie Perkins

Programming and Allocations Committee

- 6d.24-0076MTC Resolution Nos. 4615 and 4585, Revised. Allocation of \$34.5 million
in Regional Measure 3 (RM3) capital funds to San Francisco Municipal
Transportation Agency (SFMTA) and Contra Costa Transportation
Authority (CCTA).
 - Action: Commission Approval

Presenter: Julieth Ortiz

6e.24-0079MTC Resolution No. 4545, Revised. 2023 Transportation Improvement
Program (TIP) Amendment 2023-25.

Action: Commission Approval

Presenter: John Saelee

6f. 24-0082 MTC Resolution Nos. 4570, 4571 and 4626 Revised. FY2023-24 Transit Development Act (TDA), State Transit Assistance (STA) and Regional Measure 3 (RM3) Allocations to the City of Fairfield (FAST), the Transbay Joint Powers Authority (TJPA), and Metropolitan Transportation Commission (MTC).

Action: Commission Approval

Presenter: Luis Garcia

6g. <u>24-0091</u> MTC Resolution No. 4621. Regional Measure 3 Program Amendments

A summary of public comments received and recommendation to modify five existing projects and reassign \$16.7 million in Regional Measure 3 (RM3) funds, specifically to:

(i) Redirect \$16,700,000 in funds from the Solano County I-80/I-680/SR-12 Interchange Project (RM3 project #21) to the Solano I-80 Express Lanes (Toll System) project - part of the Bay Area Corridor Express Lanes suite of projects (under RM3 project #2);

(ii) Modify scope of Sonoma-Marin Area Rail Transit (SMART) project
 (RM3 project #7) to clarify eligibility of the multi-use pathway along SMART right-of-way;

(iii) Modify scope of Highway 101-Marin/Sonoma Narrows (RM3 project #20) to extend the project limits approximately 4.5 miles from Petaluma Blvd. South to Petaluma Blvd. North in Petaluma and approximately three (3) miles from Atherton Ave. to State Route 37 in Novato; and

(iv) Add the Metropolitan Transportation Commission (MTC) as a joint project sponsor to State Route 37 Improvements (RM3 project #23).

Action: Commission Approval

Presenter: Kenneth Kao

Joint MTC Planning Committee with the ABAG Administrative Committee

6h.24-0061Transportation Electrification Initiatives: 2023 Transit Station Public
Charging Grant Award Recommendations (\$10,000,000)

Approval of \$10 million in grants to support the deployment of electric vehicle charging infrastructure at Bay Area transit stations as part of MTC's Climate Program transportation electrification investments to advance Plan Bay Area 2050.

Action: MTC Commission Approval

Presenter: James Choe

Committee Report

7. Joint MTC ABAG Legislation Committee (Canepa)

 7a.
 24-0101
 Regional Transportation Revenue Measure Enabling Legislation

Outline of proposed legislation enabling MTC to place a future regional transportation revenue measure on the ballot.

Action: MTC Commission Approval

Presenter: Rebecca Long

Written correspondence was received from CA Alliance for Jobs, Dorothea Beringer, Lindsay Haddix, Kristin Bard, Carl Stein, Darryl Yip, Nina Rizzo, Elizabeth Stampe, Ashley Elliott, Molly Lazarus, Joint Coalition, Lian Chikako Chang, Marjorie Alvord, Dr. Carol Weed, Staly Chin, and VTA Chairperson Chavez and Member Abe-Koga.

The following members of the public were called to speak: Claudia Burgos (AC Transit), Sean McMillan, Emily Loper (Bay Area Council), Manny Leon (CA Alliance for Jobs), Charley Lavery (OE3), Sean McGarry (Nor Cal Carpenters Union), Josh Arce (Nor CA Laborers), Zack Deutsch-Gross (TransForm), Naomi Schiff, Alan, Tommaso Boggia, Jordan Moldow, Scott Mace, Joai-An Truong (Mothers OutFront), David Watson, Peter Straus (SF Transit Riders), Emily Wheeler (Public Advocates), Warren Cushman, Helen Marie Gordon, Bryan Culbertson, Darrell Owens, George Spies, Monique Webster (SFMTA), Carter Lavin (TransBay Coalition), Sara Greenwald (350 Bay Area / Voices for Transportation), Jordan Burns (Public Transit Advocate), Howard Wong, Hana Creger (Greenlight Institute), Chelsey Pruit, Lauren Gularte (WETA), Chance Boreczky (East Bay Forever), Cyrus Hall, James Lindsay (Amalgamated Transit Union), Hayley Currier (Save the Bay / Voices for Public Transportation), Adina Levin (Voices for Public Transportation), Vinay Pimple (MTC Policy Advisory Council), Sam Sargent (Caltrain), Ian Hewitt, Krissa Cavouras (SFBicycle Coalition), Vinita Goyal (SF Transit Riders), Lauren, Paul Bickmore, Igor Tregub, Jose Ahrens, Zani Lanis (Bike East Bay), Zak Accuadi (Natural Resources Defense Council), Jonathon Kass (SPUR), Steve Birdlebough (Transportation and Land Use Coalition), Mark Sawchuk, Richard Marcantonio (Public Advocates), Alexander Hirji, Raj Singh (ATU Local 265), Chris Lee-Egan, Gabriel Goffman, Helen Marie Gordon, Shane Weinstein (ATU 1575), Cyndy, Noelani Fixler (WETA), Warren Wells (Marin County Bicycle Coalition), Sebastian Petty (SPUR), Bob Allen (Voices for Public Transportation Coalition), Mike Swire, Jordan Grimes (Greenbelt Alliance), Michelle Gray (ATU Local 1865), Jeff Shaffer (ATU Local 1277), Martin Munoz, Anthony, and Carol Taylor (GENESIS).

Upon the motion by Commissioner Canepa and seconded by Commissioner Noack, the Commission unanimously approved MTC sponsoring the Regional Transportation Revenue Measure Enabling Legislation, as described in Attachment B (Summary of Key Provisions) and Attachment C (Vision Statement and Focus Areas). The motion carried by the following vote:

- Aye: 16 Chair Pedroza, Vice Chair Josefowitz, Commissioner Abe-Koga, Commissioner Ahn, Commissioner Canepa, Commissioner Chavez, Commissioner Dutra-Vernaci, Commissioner Fleming, Commissioner Glover, Commissioner Miley, Commissioner Moulton-Peters, Commissioner Noack, Commissioner Papan, Commissioner Rabbitt, Commissioner Ronen and Commissioner Spering
- Absent: 2 Commissioner Mahan and Commissioner Thao

7b. <u>23-1342</u> Proposed Final 2024 MTC/ABAG Joint Advocacy Pr	rogram
---	--------

Final 2024 Joint Advocacy Program for MTC and ABAG, expressing the agencies' state and federal legislative priorities.

- Action: ABAG Executive Board Approval MTC Commission Approval
- Presenter: Georgia Gann Dohrmann

Commissioner Ronen left during agenda item 7b.

Jordan Moldow was called to speak.

Upon the motion by Commissioner Rabbitt and seconded by Commissioner Canepa, the Commission unanimously approved the Final 2024 MTC/ABAG Joint Advocacy Program. The motion carried by the following vote:

- Aye: 15 Chair Pedroza, Vice Chair Josefowitz, Commissioner Abe-Koga, Commissioner Ahn, Commissioner Canepa, Commissioner Chavez, Commissioner Dutra-Vernaci, Commissioner Fleming, Commissioner Glover, Commissioner Miley, Commissioner Moulton-Peters, Commissioner Noack, Commissioner Papan, Commissioner Rabbitt and Commissioner Spering
- Absent: 3 Commissioner Mahan, Commissioner Ronen and Commissioner Thao

8. Commission Information

8a.24-0107Federal Highway Administration (FHWA) (California Division) MPO
Certification Review - Overview of Process

As part of its quadrennial certification review of Metropolitan Planning Organizations (MPOs), USDOT offers opportunities for members of the public to offer feedback regarding the metropolitan planning process. Federal Highway Administration (FHWA) staff will present the certification review process.

Action: Information

Presenter: Jasmine Amanin (Federal Highway Administration)

Jane Kramer was called to speak.

9. Closed Session

9a. <u>24-0118</u> Closed Session Public Comment

9b. <u>24-0119</u> The Commission met in Closed Session, pursuant to Public Employee Performance Evaluation Government Code §54957, with respect to the Executive Director and the Executive Director's compensation range of non-represented employees. The Executive Director shall not be present for discussions on compensation.

10. Open Session

The Commission reconvened in Open Session and Chair Pedroza announced that there is no reportable action and the item would be continued to the March 27 Commission meeting.

11. Public Comment / Other Business

Written correspondence was received from Giuliano.

Jordon Moldow was called to speak.

- **11a.** <u>24-0201</u> Public Comment
- 12. Adjournment / Next Meetings:

The next meeting of the Metropolitan Transportation Commission will be held on Wednesday, February 28, 2024 at the Bay Area Metro Center, 375 Beale Street, San Francisco, CA.



Metropolitan Transportation Commission

Legislation Details (With Text)

File #:	24-0160	Version: 1	Name:	
Туре:	Resolution		Status:	Commission Consent
File created:	1/8/2024		In control:	Regional Network Management Committee
On agenda:	2/9/2024		Final action:	
Title:		ion No. 4610, Rev v Member Appoin	•	Network Management Customer Advisory Group
Sponsors:				
Indexes:				
Code sections:				
Attachments:	<u>6b_24-0160_</u>	Summary_Sheet	RNM_Custome	Advisory_Group.pdf
	6b 24-0160 MTC Resolution 4610.pdf			
	2bi 24-0160 Summary Sheet RNM Customer Advisory Group.pdf			
	2bii 24-0160 TEMP-RES-4610.pdf			
	<u>2biii_24-0160</u>	_TEMP-RES-461	10 Attachment_A	and B.pdf
Date	Ver. Action B	у	Act	ion Result

Subject:

MTC Resolution No. 4610, Revised. Regional Network Management Customer Advisory Group Charter - New Member Appointment

Presenter:

Allison Quach

Recommended Action:

Commission Approval

Metropolitan Transportation Commission Regional Network Management Committee

February 9, 2024

Agenda Item 2b

MTC Resolution No. 4610, Revised, Regional Network Management Customer Advisory Group Charter – New Member Appointment

Subject:

Member appointment to the Regional Network Management Committee Customer Advisory Group (Customer Advisory Group).

Background:

In October 2023, the Commission approved the Regional Network Management (RNM) Committee Customer Advisory Group (Customer Advisory Group) Charter (MTC Resolution No. 4610), one component of the overall RNM Framework. The purpose of the Customer Advisory Group is to provide diverse customer perspectives to the RNM Committee to help shape regional transit policy and implementation planning.

The Customer Advisory Group is a 20-member body that includes ten members of the Policy Advisory Council along with ten invited participants from business, equity, and other transit stakeholder organizations. When the original Customer Advisory Group membership roster was approved in October 2023, one of the ten positions for members of the Policy Advisory Council was vacant. This month's action would appoint Charley Lavery from MTC's Policy Advisory Council to serve on the Customer Advisory Group, as shown in Attachment B to MTC Resolution No. 4610.

Issues:

None identified.

Recommendations:

Refer MTC Resolution No. 4610, Revised, to the Commission for approval.

Attachments:

• Attachment A: MTC Resolution No. 4610, Revised

Fremier

Andrew B. Fremier

Date: October 25, 2023 W.I.: 1621 Referred by: RNM Revised: 2/28/24-C

ABSTRACT

MTC Resolution No. 4610

This resolution defines the role and responsibilities of the Commission's Customer Advisory Group.

This resolution contains the following attachments:

- Attachment A which outlines the mission statement, roles, responsibilities, procedures, appointment process and membership criteria for the Customer Advisory Group.
- Attachment B a table listing the currently appointed advisors and their term.

On February 28, 2024, Attachment B was revised to appoint an additional member to the Customer Advisory Group.

Further discussion of this action is contained in the Regional Network Management Committee memorandum dated October 13, 2023 and February 9, 2024.

Date: October 25, 2023 W.I.: 1621

Re: Commission Customer Advisory Group Charter

METROPOLITAN TRANSPORTATION COMMISSION RESOLUTION NO. 4610

WHEREAS, the Metropolitan Transportation Commission (MTC) is the regional transportation planning agency for the San Francisco Bay Area pursuant to California Government Code Section 66500 <u>et seq</u>.; and

WHEREAS, MTC is the federally designated Metropolitan Planning Organization (MPO), pursuant to Section 134(d) of Title 23 of the United States Code (USC) for the nine-county San Francisco Bay Area region (the Bay Area or region); and

WHEREAS, MTC convened the Blue Ribbon Transit Recovery Task Force (Task Force) in 2020 and 2021 to respond to the COVID-19 pandemic and the impacts to transit; and

WHEREAS, the Blue Ribbon Transit Recovery Task Force developed and endorsed the Transit Transformation Action Plan (Action Plan) in July 2021, which identifies near-term actions needed to achieve a more connected, efficient, and user-focused mobility network across the Bay Area and beyond and the Action Plan was received and accepted by MTC in September 2021; and

WHEREAS, MTC approved Resolution No. 4564 on February 22, 2023, which expressed policy support for a Regional Network Management Framework (RNM) to achieve the desired near-term outcomes in the Action Plan and to improve the Bay Area's regional transit network towards a longer-term transformation; and

WHEREAS, the Regional Network Management Framework outlines initial regional transit focus areas, committees and their roles, and a review process to evolve the RNM structure as needed over the long term; and

MTC Resolution No. 4610 Page 2

WHEREAS, the Regional Network Management Framework proposes a Customer Advisory Group of stakeholders who represent the customer and can help inform decision-making with the customer in mind, now, therefore be it

<u>RESOLVED</u>, that the Commission convene the Customer Advisory Group; and be it further

<u>RESOLVED</u>, that the members of the Customer Advisory Group will be appointed according to the process and shall have the roles and responsibilities as described in Attachment A to this resolution, attached hereto and incorporated herein as though set forth at length; and be it further

<u>RESOLVED</u>, that Customer Advisory Group roster is contained in Attachment B to this resolution; and be it further

<u>RESOLVED</u>, that the Executive Director is instructed to secure nominations to fill expired terms and other vacancies and present them to the Commission for confirmation by periodically revising Attachment B.

METROPOLITAN TRANSPORTATION COMMISSION

Nick Josefowitz, Vice Chair

The above resolution was entered into by the Metropolitan Transportation Commission at a regular meeting of the Commission held in San Francisco, California, and at other remote locations, on October 25, 2023.

Date: October 25, 2023 W.I.: 1621 Referred by: RNM Revised: 2/28/24-C

Attachment A Resolution No.: 4610 Page 1 of 6

Metropolitan Transportation Commission Regional Network Management: Customer Advisory Group Charter

A. <u>Regional Network Management Mission, Vision, and Objectives</u>

The mission of the Regional Network Manager ("RNM") is to drive transformative improvements in the customer experience for regional Bay Area transit. The vision for the RNM is to advance regional goals in equity, livability, climate, and resiliency through a unified regional transit system that serves all Bay Area populations. The objectives of the RNM are to deliver regional customer benefits, network management benefits, and other public benefits.

The RNM is intended to deliver its mission, vision and goals, by providing regionalized efforts across functional areas of activities required to deliver regional transit outcomes. The RNM focus is centered on delivering operational changes that will directly benefit present and future customers. An initial set of focus areas has been defined as:

- 1. Fare Integration Policy;
- 2. Wayfinding, and Mapping;
- 3. Connected Network Planning;
- 4. Bus Transit Priority (BTP);
- 5. Rail Network Management
- 6. Accessibility

Attachment A Resolution No.: 4610 Page 2 of 6

B. Customer Advisory Group Purpose, Roles and Responsibilities

The Customer Advisory Group is one component of the overall RNM Framework (MTC Resolution No. 4564). The purpose of the Customer Advisory Group is to provide diverse customer perspectives to the RNM Committee to help shape regional transit policy and implementation planning.

1. Identifying Customer Perspectives and Needs

The Customer Advisory Group shall meet to discuss customer perspectives and needs on certain topics as determined by its Work Plan. Customer Advisory Group members are expected to obtain input from their networks, communities and customers for discussion in these meetings.

2. Customer Advisory Group Work Plan

The MTC RNM Committee leadership will provide input to the Customer Advisory Group leadership to set the Customer Advisory Group's work plan and schedule for the year. The RNM Committee will identify priority areas in which it desires feedback and/or deeper inquiry from the Customer Advisory Group and will establish appropriate goals and performance measures. Customer Advisory Group leaders will be given the opportunity to recommend priority areas to the RNM Committee for inclusion in the work plan. As the Customer Advisory Group is intended to be agile and responsive in nature, the MTC RNM Committee and Customer Advisory Group may update, and re-prioritize the work plan, as needed.

3. Advising the MTC RNM Committee

Customer Advisory Group members are invited to attend MTC RNM Committee meetings. The Customer Advisory Group Chair shall be responsible for reporting back on the Group's meetings and perspectives to the MTC RNM Committee meeting to support regional visioning, policy development, and implementation planning by the MTC RNM Committee. The Customer Advisory Group shall have a standing agenda item at the MTC RNM Committee meeting, as appropriate. The Customer Advisory Group Chair may designate other Customer Advisory Group Members to provide reports to the MTC RNM Committee as they see fit.

4. Advising Other RNM Components

The Customer Advisory Group may be asked by the MTC RNM Committee to meet with the RNM Council, MTC Staff and/or Task Forces and Sub-Committees as needed to report on customer perspectives in support of policy development and implementation planning.

Attachment A Resolution No.: 4610 Page 3 of 6

5. Limitation on Advisor Activities

The role of the Customer Advisory Group members is to advise the MTC RNM Committee. The Customer Advisory Group members are not to convey positions to outside agencies on behalf of the Customer Advisory Group or the RNM Committee, independent of MTC RNM Committee direction.

C. Customer Advisory Group Membership and Roles

1. Membership

The Customer Advisory Group shall be composed of twenty (20) members. Ten (10) members from MTC's Policy Advisory Council and Ten (10) members shall be selected to represent the interests of customers. Of the 10 customer interest members:

- a) Four members shall represent policy organizations
- b) One member shall represent transit rider groups
- c) Two members shall represent students and/or youth
- d) One member shall represent business
- e) One member shall represent a city transportation department
- f) One member shall represent the disability community There shall be no alternates to the appointed membership.

2. Appointment Process

MTC Staff shall secure nominations to fill terms and vacancies for the Customer Advisory Group and present them to the appropriate MTC Commission members for confirmation. Appointments will be made by the Commission's Chair and Vice Chair. Nominations for members of the Customer Advisory Group will be solicited from a wide range of sources including, but not limited to: Commission members, current advisors, relevant organizations in the community, and via news releases or display ads sent to media outlets in the nine-county Bay Area.

In general, Customer Advisory Group members will serve four-year terms. Terms shall be concurrent with the MTC Policy Advisory Council, to the degree feasible. Although there are no term limits, Commission members are to consider length of service and effectiveness before recommending the reappointment of Customer Advisory Group members. All Customer Advisory Group members wishing to be reappointed must reapply.

Attachment A Resolution No.: 4610 Page 4 of 6

3. Chair and Vice Chair

There are two subgroups within the Customer Advisory Group: members of the Policy Advisory Council, and non-Policy Advisory Council stakeholder representatives. A Chair and Vice Chair of the Customer Advisory Group will be elected, with both subgroups represented in leadership. For example, if the Chair is from the Policy Advisory Council, the Vice Chair should be selected from the non-Policy Advisory Council members. Similarly, if the Chair is not from the Policy Advisory Council, the Vice Chair should be from the Policy Advisory Council. The only exception will be if no candidate from the non-represented group stands for election. In the event of a vacancy, replacement candidates should come from the same subgroup as the person who vacated the office.

The Chair shall be the person who receives the most votes from all Customer Advisory Group members. The Vice Chair shall be the person from the nonrepresented group who receives the most votes from all Customer Advisory Group members.

The Chair and Vice Chair shall be responsible for the agenda-setting and facilitation of Customer Advisory Group meetings and presentations. The Chair and Vice Chair of the Customer Advisory Group shall be elected by the Customer Advisory Group members for a two-year term. Although Customer Advisory Committee leaders may be re-elected, regular rotation of these positions among the Customer Advisory Group membership is strongly encouraged.

4. Membership Requirements

Customer Advisory Group members are expected to attend, in person, the Customer Advisory Committee's regularly scheduled meetings throughout the year and make constructive contributions to the work of the Customer Advisory Group. Customer Advisory Group members must attend at least two-thirds of the meetings; those who do not do so may be subject to dismissal at the discretion of the Customer Advisory Group Chair, in consultation with MTC staff. Exceptions will be made for properly noticed remote attendance. Customer Advisory Group members must live or work in the nine-county Bay Area.

Attachment A Resolution No.: 4610 Page 5 of 6

5. Compensation

Subject to the Commission Procedures Manual (MTC Resolution No. 1058, Revised, Appendix D), Customer Advisory Group members will receive a stipend for each Customer Advisory Group meeting attended as well as for attending a Regional Network Management meeting as the designated speaker for the Customer Advisory Group report to that body. Members will be reimbursed for actual expenses for travel, with a maximum of five meetings per month. Meetings are defined as a) publicly noticed meetings the Customer Advisory Group; b) noticed Regional Network Management meetings where the designated Member attends to speak on behalf of the Customer Advisory Group; or c) attendance at a community meeting at the request of the Commission, MTC staff, Dedicated RNM staff or MTC RNM Committee to provide outreach assistance (i.e., when he/she attends a community).

6. Conflicts of Interest Policy

To avoid potential conflict of interest, no person shall sit on the Customer Advisory Group and concurrently be in a business relationship with MTC/BATA. A member is considered to have a business relationship with MTC/BATA when that member is employed by or serves on the Board of Directors of an organization that has received a grant or contract award from MTC – where MTC staff alone reviews proposals and recommends an organization or organizations for award of that grant or contract. In such cases, the member shall resign from the Customer Advisory Group for the duration of the contract or grant but may reapply for any vacancies upon completion of the contract or grant.

7. Ethics Training

All members of the Customer Advisory Group shall complete an ethnics training course within the first year of their term on the Customer Advisory Group.

D. Customer Advisory Group Meetings

1. Meeting Cadence

The Customer Advisory Group will meet on a bi-monthly basis or as required by its annual work plan. As needed, the Customer Advisory Group may hold additional, special meetings at the discretion of the Customer Advisory Group Chair and Vice Chair or by a majority vote of the Customer Advisory Group Members. Customer Advisory Group members shall be notified of special meetings no less than one week prior to a meeting's occurrence.

Attachment A Resolution No.: 4610 Page 6 of 6

2. Meeting Location

Public meetings will be held at the MTC offices or other locations at a regular time to be agreed upon by the members of the Customer Advisory Group.

3. Agenda Setting

In consultation with MTC Staff, the Customer Advisory Group Chair and Vice Chair will determine the agenda for Customer Advisory Group Meetings. Customer Advisory Group members may provide input to the Chair and Vice Chair. The agenda should be reflective of the Customer Advisory Group Work Plan.

4. Quorum Requirements

At least 50 percent plus one of the Customer Advisory Group appointed members must be present to constitute a quorum, conduct a meeting, and vote on issues. The Customer Advisory Group cannot hold discussions in the absence of a quorum.

5. Ad Hoc Working Groups

To implement the Customer Advisory Group Work Plan, the Customer Advisory Group may establish working groups, with participation from MTC and Transit Operator Staff, on an ad hoc basis.

6. Public Meetings

All Customer Advisory Group meetings will be noticed and open to the public.

E. <u>Continuous Improvement of the Customer Advisory Group</u>

The Customer Advisory Group, as described above, is subject to change. The MTC RNM Committee will review all RNM components to identify continuous improvement opportunities for each component, including the Customer Advisory Group. These reviews are expected to occur every 2 years.

Date: October 25, 2023 W.I.: 1621 Referred by: RNM Revised: 2/28/24-C

> Resolution No.: 4610 Attachment B

Customer Advisory Group Membership (October 25, 2023 to Dec. 31, 2025)

Advisor Name	Representing
Adina Levin	Policy Advisory Council Member
Carina Lieu	Policy Advisory Council Member
Dwayne Hankerson	Policy Advisory Council Member
Gerry Glaser	Policy Advisory Council Member
Phillip Pierce	Policy Advisory Council Member
Wendi Kallins	Policy Advisory Council Member
Zack Deutsch-Gross	Policy Advisory Council Member
Terry Scott	Policy Advisory Council Member
Anne Olivia Eldred	Policy Advisory Council Member
Charley Lavery	Policy Advisory Council Member
Amy Thomson	Policy Organization – TransForm
Sebastian Petty	Policy Organization – SPUR
Bob Allen	Policy Organization - Urban Habitat
Ian Griffiths	Policy Organization – Seamless Bay Area
Dylan Fabris	Transit Riders Group – SF Transit Riders
Emily Martinez	Student Advocate
Hillary Brown	Student Advocate
Emily Loper	Business – Bay Area Council
Brian Stanke	City DOT – City of San Jose DOT
Warren Cushman	Disability Community – CA Council of the Blind



Metropolitan Transportation Commission

Legislation Details (With Text)

File #:	24-0135	Version: 1		Name:		
Туре:	Report			Status:	Commission Consent	
File created:	1/4/2024			In control:	Programming and Allocations Committee	
On agenda:	2/14/2024			Final action:		
Title:	MTC Resolution Nos. 4570, 4571, 4572, and 4626, Revised. Allocation of \$212 million in FY2023-24 Transportation Development Act, State Transit Assistance, Regional Measure 2, and AB1107 funds to the City of Fairfield, the San Francisco Municipal Transportation Agency and MTC to support transit operations and capital projects in the region.					
Sponsors:						
Indexes:						
Code sections:						
Attachments:	<u>6c_24-0135_Summary_Sheet_TDA_STA_RM2_AB1107.pdf</u>					
	<u>6c_24-0135_N</u>	ITC_Resolutio	<u>n</u>	No_4570_Revis	<u>ed.pdf</u>	
	<u>6c_24-0135_N</u>	<u>ITC_Resolution</u>	<u>n</u>	No_4571_Revis	<u>ed.pdf</u>	
	<u>6c_24-0135_N</u>	ITC_Resolutio	on_	No_4572_Revis	<u>ed.pdf</u>	
	<u>6c_24-0135_N</u>	ITC_Resolutio	<u>n</u>	No_4573_Revis	<u>ed.pdf</u>	
	<u>2c_24-0135_S</u>	Summary_She	et_	TDA_STA_RM2	_AB1107.pdf	
	<u>2c_24-0135_N</u>	ITC_Resolutio	on_	No_4570_Revis	<u>ed.pdf</u>	
	<u>2c_24-0135_N</u>	<u>ITC_Resolution</u>	<u>n</u>	No_4571_Revis	<u>ed.pdf</u>	
	<u>2c_24-0135_N</u>	ITC_Resolutio	<u>n</u>	No_4572_Revis	<u>ed.pdf</u>	
	<u>2c_24-0135_N</u>	ITC_Resolutio	on_	No 4573 Revis	ed.pdf	
Date	Ver. Action By			Act	ion Result	

Subject:

MTC Resolution Nos. 4570, 4571, 4572, and 4626, Revised. Allocation of \$212 million in FY2023-24 Transportation Development Act, State Transit Assistance, Regional Measure 2, and AB1107 funds to the City of Fairfield, the San Francisco Municipal Transportation Agency and MTC to support transit operations and capital projects in the region.

Presenter:

Luis Garcia

Recommended Action:

Commission Approval

Attachments: List any attachments.

COMMISSION AGENDA ITEM 6c

Metropolitan Transportation Commission Programming and Allocations Committee

February 14, 2024

Agenda Item 2c - 24-0135

MTC Resolution Nos. 4570, 4571, 45722 and 4573, Revised.

Subject:

Allocation of \$212 million in FY2023-24 Transportation Development Act (TDA), State Transit Assistance (STA), Regional Measure 2, and AB1107 funds to the City of Fairfield (FAST), the San Francisco Municipal Transportation Agency (SFMTA) and MTC to support transit operations and capital projects in the region.

Background:

This month's proposed action continues the allocation process of these funds for FY2023-24. Three entities are requesting TDA, STA, RM2, and AB1107 allocations that exceed the \$1 million Delegated Authority limit. Allocation requests that are less than \$1 million are approved separately through the Executive Director's Delegated Authority process.

The proposed allocation amount is based on the programming levels identified in the FY2023-24 Fund Estimate (MTC Resolution 4556), and the FY2023-24 RM2 Operating Program (MTC Resolution 4569). The proposed allocations are summarized in the following table:

Entity	TDA (Res. 4570)	STA (Res. 4571)	RM2 (Res. 4572)	AB1107 (Res. 4573)	Grand Total
FAST	\$2.0				\$2.0
SFMTA	\$52.4	\$100.3	\$2.0	\$52.0	\$206.7
MTC		\$3.0			\$3.0
Total	\$54.4	\$103.3	\$2.0	\$52.0	\$211.7

Allocation Amounts by Entity¹ (amounts in millions)

Note that amounts may not sum due to rounding

Issues:

Additional details on SFMTA's budget and operating highlights can be found in Attachment A – Transit Operator Budget Summary. As one of the operators poised to receive Senate Bill (SB) 125 emergency transit operating funds, SFMTA will be required to meet several related Regional Accountability Measures such as a report on fare collection procedures and opportunities. including any findings associated with experimental fare products.

¹Includes all allocations to be approved in the resolutions listed above, the details of which are provided in Attachment A, including allocations for transit capital or planning and administration. Not inclusive of allocations approved by Executive Director's Delegated Authority as allowed by MTC Resolution No. 3620, Revised.

Additional information on the Regional Accountability Measures associated with SB125 is provided under Item 4a of today's agenda.

Recommendations:

Refer MTC Resolution Nos. 4570, Revised, 4571, Revised, 4572, Revised, and 4573, Revised to the Commission for approval.

Attachments:

- Attachment A Transit Operator Budget Summary
- MTC Resolution Nos. 4570, 4571, 4572, and 4573, Revised

Ang Fremies

Andrew B. Fremier

Attachment A – Transit Operator Budget Summary

Adopted Operating Budget	\$1.13 billion
FY2022-23 Operating Budget	\$1.01 billion
Increase in Budget Compared to FY2022-23	12%
Projected Ridership (Estimated FY2023-24 as a Percentage of FY 2018-19 actual)	75%
Total Proposed FY2023-24 Operating Allocation ¹	\$206 million
Proportion of Operating Budget Funded with Allocations	18%

San Francisco Municipal Transportation Agency (SFMTA)

Budget and Operating Highlights

The San Francisco Municipal Transportation Agency (SFMTA) provides transit service to the City and County of San Francisco using five different modes: motorcoach, trolley coach, light rail, cable car, and historic streetcar. Serving a mostly urban market within the city's 49 miles squared land area, its service area has remained consistent and includes several lines of service to the northern reaches of its neighboring county of San Mateo.

SFMTA shows promising signs of ridership recovery. In the month of September 2023, the operator saw its highest ridership month since the beginning of the pandemic with reported averages of 478,000 weekday passenger trips, 360,000 Saturday trips, and 340,000 Sunday trips. SFMTA continues to utilize short-term experimental fare instruments that aim to not only encourage ridership but respond to the changing usage patterns such as the 10-Trip Pass, and Monthly "Fare Cap" on single ride trips in a calendar month, and the extension of the "Free Muni for all Youth under 19" pilot program into FY 2023-24.

SFMTA's Board of Directors approved a five-year capital improvement program covering the five-year period from FY2022-23 to FY2026-2027 on April 19, 2022, which totaled \$2.6 billion for 178 projects within 10 capital program areas. Additionally, as part of the ongoing recovery

and in addition to feedback received, SFMTA's Board continued the suspension of the Automatic Indexing Implementation Plan through FY2023-24.

SFMTA's operating budget shows little change from FY2022-2023. Notable increases in fringe benefits and general administration are indicative of a scaled increase of service to pre-pandemic levels.

Date: June 28, 2023 W.I.: 1514 Referred by: PAC Revised: 07/26/23-C 01/24/24-C 09/27/23-C 02/28/24-C 10/25/23-C 11/15/23-C

ABSTRACT

Resolution No. 4570, Revised

This resolution approves the allocation of fiscal year 2023-2024 Transportation Development Act Article 4, Article 4.5 and Article 8 funds to claimants in the MTC region.

This resolution allocates funds to Alameda-Contra Costa Transit District (AC Transit), Central Contra Costa Transit Authority (CCCTA), Livermore Amador Valley Transit Authority (LAVTA), Napa Valley Transportation Authority (NVTA), and Santa Clara Valley Transportation Authority (VTA).

Attachment A was revised on July 26, 2023 to allocate funds to City of Santa Rosa and Sonoma County Transit.

Attachment A was revised on September 27, 2023 to allocate funds to Eastern Contra Costa Transit Authority (ECCTA), Golden Gate Bridge, Highway, and Transportation District (GGBHTD), Marin Transit, and Solano County Transit (SolTrans).

Attachment A was revised on October 25, 2023 to allocate funds to Western Contra Costa County Transit Authority (WestCAT).

Attachment A was revised on November 22, 2023 to allocate funds to the City of Vacaville.

Attachment A was revised on January 24, 2024 to allocate funds to the City of Fairfield.

Attachment A was revised on February 28, 2024 to allocate funds to the City of Fairfield and the San Francisco Municipal Transportation Agency.

Discussion of the allocations made under this resolution is contained in the MTC Programming and Allocations Committee Summary Sheets dated June 14, 2023, July 12, 2023, September 13, 2023, October 11, 2023, November 8, 2023, January 10, 2024, and February 14, 2024.

Date: June 28, 2023 W.I.: 1514 Referred by: PAC

Re: <u>Allocation of Fiscal Year 2023-24 Transportation Development Act Article 4, Article 4.5</u> and Article 8 Funds to Claimants in the MTC Region

METROPOLITAN TRANSPORTATION COMMISSION RESOLUTION NO. 4570

WHEREAS, pursuant to Government Code Section 66500 <u>et seq</u>., the Metropolitan Transportation Commission ("MTC") is the regional transportation planning agency for the San Francisco Bay Area; and

WHEREAS, the Mills-Alquist-Deddeh Act ("Transportation Development Act" or "TDA"), Public Utilities Code Section 99200 <u>et seq</u>., makes certain retail sales tax revenues available to eligible claimants for public transportation projects and purposes; and

WHEREAS, MTC is responsible for the allocation of TDA funds to eligible claimants within the MTC region; and

WHEREAS, claimants in the MTC region have submitted claims for the allocation of fiscal year 2021-22 TDA funds; and

WHEREAS, Attachment A to this resolution, attached hereto and incorporated herein as though set forth at length, lists the amounts of and purposes for the fiscal year 2023-24 allocations requested by claimants, and is from time-to-time revised; and

WHEREAS, this resolution, including the revisions to Attachment A and the sum of all allocations made under this resolution, are recorded and maintained electronically by MTC; and

WHEREAS, Attachment B to this resolution, attached hereto and incorporated herein as though set forth at length, lists the required findings MTC must make, as the case may be, pertaining to the various claimants to which funds are allocated; and

WHEREAS, the claimants to which funds are allocated under this resolution have certified that the projects and purposes listed and recorded in Attachment A are in compliance with the requirements of the California Environmental Quality Act (Public Resources Code MTC Resolution No. 4570 Page 2 of 2

Section 21000 <u>et seq</u>.), and with the State Environmental Impact Report Guidelines (14 California Code of Regulations Section 15000 <u>et seq</u>.); now, therefore, be it

<u>RESOLVED</u>, that MTC approves the findings set forth in Attachment B to this resolution; and, be it further

<u>RESOLVED</u>, that MTC approves the allocation of fiscal year 2023-24 TDA funds to the claimants, in the amounts, for the purposes, and subject to the conditions, as listed and recorded on Attachment A to this resolution; and, be it further

<u>RESOLVED</u>, that pursuant to 21 California Code of Regulations Sections 6621 and 6659, a certified copy of this resolution, along with written allocation instructions for the disbursement of TDA funds as allocated herein, shall be forwarded to the county auditor of the county in which each claimant is located; and, be it further

<u>RESOLVED</u>, that all TDA allocations are subject to continued compliance with MTC Resolution No. 3866, Revised, the Transit Coordination Implementation Plan.

METROPOLITAN TRANSPORTATION COMMISSION

Alfredo Pedroza, Chair

The above resolution was approved by the Metropolitan Transportation Commission at a regular meeting of the Commission held in San Francisco, California, and at other remote locations, on June 28, 2023.

Date: June 28, 2023	
Referred by: PAC	
Revised: 07/26/23-C	09/27/23-С
10/25/23-C	11/15/23-С
01/24/24-C	02/28/24-C

Attachment A

ALLOCATION OF TRANSPORTATION DEVELOPMENT ACT ARTICLE 4, 4.5 and 8 FUNDS DURING FISCAL YEAR 2023-24

All TDA allocations are subject to continued compliance with MTC Resolution 3866, the Transit Coordination Implementation Plan.

	Project	Allocation	Alloc.	Approval	Apportionment				
Claimant	Description	Amount	Code	Date	Area	Note			
5801 - PUC 99233.7, 99275 Community Transit Service - Operations									
					AC Transit -				
AC Transit	Paratransit Operations	5,450,068	01	06/28/23	Alameda				
CCCTA	Paratransit Operations	1,161,778	02	06/28/23	CCCTA				
VTA	Community Transit	7,001,645	03	06/28/23	Santa Clara County				
	Subtotal	13,613,491							
5802 - PUC 992	60A Transit - Operations								
					AC Transit - Contra				
AC Transit	Transit Operations	9,371,107	04	06/28/23	Costa D1				
	1	, ,			AC Transit -				
AC Transit	Transit Operations	19,238,420	05	06/28/23	Alameda D2				
					AC Transit -				
AC Transit	Transit Operations	72,905,948	06	06/28/23	Alameda D1				
CCCTA	Transit Operations	20,770,583	07	06/28/23	CCCTA				
LAVTA	Transit Operations	8,533,007	08	06/28/23	LAVTA				
NVTA	Transit Operations	4,116,200	09	06/28/23	NVTA				
VTA	Transit Operations	133,031,253	10	06/28/23	VTA				
Santa Rosa	Transit Operations	4,980,094	16	07/26/23	Santa Rosa				
Sonoma County									
Transit	Transit Operations	6,698,880	17	07/26/23	Sonoma County				
SolTrans	Transit Operations	4,847,471	21	09/27/23	Vallejo/Benicia				
ECCTA	Transit Operations	16,915,273	22	09/27/23	ECCTA				
Marin Transit	Transit Operations	7,881,923	23	09/27/23	Marin Transit				
GGBHTD	Transit Operations	4,770,059	24	09/27/23	GGBHTD - Marin				
GGBHTD	Transit Operations	7,738,737	25	09/27/23	GGBHTD - Sonoma				
WestCAT	Transit Operations	4,659,860	27	10/25/23	WCCTA				
Fairfield	Transit Operations	4,061,644	30	01/24/24	Fairfield				
SFMTA	Transit Operations	47,654,467	32	02/28/24	SFMTA				
SFMTA	Transit Operations	4,781,338	33	02/28/24	San Francisco County				
	C. Lister	202 056 264							

Subtotal 382,956,264

5803 - PUC 992	60A Transit - Capita	l				
CCCTA	Transit Capital		7,633,286	11	06/28/23	CCCTA
LAVTA	Transit Capital		3,000,000	12	06/28/23	LAVTA
NVTA	Transit Capital		2,000,000	13	06/28/23	NVTA
Santa Rosa	Transit Capital		2,500,000	18	07/26/23	Santa Rosa
Sonoma County	ŕ					
Transit	Transit Capital		2,177,318	19	07/26/23	Sonoma County
SolTrans	Transit Capital		4,780,360	26	09/27/23	Vallejo/Benicia
Fairfield	Transit Capital		2,000,000	34	02/28/24	Fairfield
		Subtotal	24,090,964			
5807 - PUC 994	00C Transit - Opera	tions				
NVTA	Transit Operations		1,022,200	14	06/28/23	NVTA
Sonoma County						
Transit	Transit Operations		2,498,322	20	07/26/23	Sonoma County
Vacaville	Transit Operations		2,533,357	28	11/15/23	Vacaville
Fairfield	Transit Operations		3,661,421	31	01/24/24	Fairfield
		Subtotal	9,715,300			
5808 - PUC 001	00C Transit - Capita	1				
Vacaville	Transit Capital	ı	6,610,000	29	11/15/23	Vacaville
vacavine	Transit Capitai	Subtotal	6,610,000	2)	11/15/25	v ded ville
		Subional	0,010,000			
5812 - PUC 994	00D Planning and A	dministratio	on - Operations	5		
NVTA	Planning & Admin	istration	3,035,500	15	06/28/23	NVTA
	-	Subtotal	3,035,500			

Total 440,021,519

Date: June 28, 2023 Referred by: PAC

> Attachment B Resolution No. 4570 Page 1 of 3

ALLOCATION OF FISCAL YEAR 2023-24 TRANSPORTATION DEVELOPMENT ACT ARTICLE 4, ARTICLE 4.5 AND ARTICLE 8 FUNDS TO CLAIMANTS IN THE MTC REGION

FINDINGS

The following findings pertain, as the case may be, to claimants to which Transportation Development Act funds are allocated under this resolution.

Transportation Development Act Article 4 Funds

Public Utilities Code § 99268 et seq.

- That each claimant has submitted, or shall have submitted prior to the disbursement of funds, copies, to MTC and to appropriate agencies, of all required State Controller's reports and fiscal audit reports prepared in accordance with Public Utilities Code §§ 99243 and 99245; and
- 2. That the projects and purposes for which each claimant has submitted an application for TDA Article 4 funds to MTC are in conformance with MTC's Regional Transportation Plan (21 California. Code of Regulations § 6651), and with the applicable state regulations (21 California Code of Regulations § 6600 et seq.), and with the applicable MTC rules and regulations; and
- 3. That each claimant has submitted to MTC as part of its application for TDA Article 4 funds a budget indicating compliance with the 50% expenditure limitation of Public Utilities Code § 99268, or with the applicable fare or fares-plus-local-support recovery ratio requirement (Public Utilities Code §§ 99268.2, 99268.3, 99268.4, 99268.12, or 99270.5) as attested to by the claimant's chief financial officer; and

Attachment B Resolution No. 4570 Page 2 of 3

4. That the sum of each claimant's total allocation of Transportation Development Act and State Transit Assistance funds does not exceed the amount that the claimant is eligible to receive, in accordance with the calculations prescribed by 21 California Code of Regulations § 6633.1, or § 6634; and

Transportation Development Act Article 4.5 Funds

Public Utilities Code § 99275

- That each claimant has submitted, or shall have submitted prior to the disbursement of funds, copies, to MTC and to appropriate agencies, of all required State Controller's reports and fiscal audit reports prepared in accordance with Public Utilities Code §§ 99243 and 99245; and
- 2. That the projects and purposes for which each claimant has submitted an application for TDA Article 4.5 funds to MTC are in conformance with MTC's Regional Transportation Plan (21 California Code of Regulations § 6651), and with the applicable state regulations (21 California Code of Regulations § 6600 et seq.), and with the applicable MTC rules and regulations, including MTC Resolution No. 1209, Revised; and
- 3. That in accordance with Public Utilities Code § 99275.5(c), MTC finds that the projects and purposes for which each claimant has submitted an application for TDA Article 4.5 funds to MTC, responds to a transportation need not otherwise met in the community of the claimant; that the services of the claimant are integrated with existing transit services, as warranted; that the claimant has prepared and submitted to MTC an estimate of revenues, operating costs and patronage for the fiscal year in which TDA Article 4.5 funds are allocated; and that the claimant is exempt from applicable fare or fares-plus-local-match recovery ratio requirement (as set forth, respectively, in Public Utilities Code § 99268.5 or MTC Resolution No. 1209, Revised) as provided by PUC § 99268.9; and
- 4. That the sum of each claimant's total allocation of Transportation Development Act and State Transit Assistance funds does not exceed the amount that the claimant is eligible to receive, in accordance with the calculations prescribed by 21 California Code of Regulations § 6634; and

Attachment B Resolution No. 4570 Page 3 of 3

- 5. That each claimant is in compliance with Public Utilities Code §§ 99155 and 99155.5, regarding user identification cards.
- 6. That pursuant to Public Utilities Code § 99233.7 certain funds identified in Attachment A and available for purposes stated in TDA Article 4.5 can be used to better advantage by a claimant for purposes stated in Article 4 in the development of a balances transportation system.

Transportation Development Act Article 8 Transit Funds

Public Utilities Code §§ 99400(c), 99400(d) and 99400(e)

- That each claimant has submitted, or shall have submitted prior to the disbursement of funds, copies, to MTC and to appropriate agencies, of all required State Controller's reports and fiscal audit reports prepared in accordance with Public Utilities Code §§ 99243 and 99245; and
- 2. That the projects and purposes for which each claimant has submitted an application for TDA Article 8 funds to MTC are in conformance with MTC's Regional Transportation Plan (21 California Code of Regulations § 6651), and with the applicable state regulations (21 California Code of Regulations § 6600 et seq.), and with the applicable MTC rules and regulations, including MTC Resolution No. 1209, Revised; and
- 3. That each claimant has submitted to MTC as part of its application for TDA Article 8 funds a budget indicating compliance with the applicable fare or fares-plus-local-match recovery ratio requirement (as set forth, respectively, in Public Utilities Code §§ 99268.5, 99268.12, or MTC Resolution No. 1209, Revised) as so attested to by the claimant's chief financial officer; and
- 4. That the sum of each claimant's total allocation of Transportation Development Act and State Transit Assistance funds does not exceed the amount that the claimant is eligible to receive, in accordance with the calculations prescribed by 21 California Code of Regulations § 6634.

Date: June 28, 2023 W.I.: 1514 Referred by: PAC Revised: 07/26/23-C 01/24/24-C 09/27/23-C 02/28/24-C 10/25/23-C 12/20/23-C

ABSTRACT

Resolution No. 4571, Revised

This resolution approves the allocation of State Transit Assistance (STA) funds for fiscal year 2023-24.

This resolution allocates funds to Alameda-Contra Costa Transit District (AC Transit), Central Contra Costa Transportation Authority (CCCTA), Livermore Amador Valley Transit Authority (LAVTA), Napa Valley Transportation Authority (NVTA), Santa Clara Valley Transportation Authority (VTA), and MTC.

Attachment A of this resolution was revised on July 26, 2023 to allocate funds to the City of Santa Rosa, and Sonoma County Transit (SCT).

Attachment A of this resolution was revised on September 27, 2023 to allocate funds to Eastern Contra Costa Transit Authority/Tri Delta Transit (ECCTA), Golden Gate Bridge, Highway, and Transportation District (GGBHTD), Marin Transit, Solano Transportation Authority (STA), and Solano County Transit/SolTrans.

Attachment A of this resolution was revised on October 25, 2023 to allocate funds to the San Francisco Bay Area Water Emergency Transportation Authority (WETA).

Attachment A of this resolution was revised on December 20, 2023 to allocate funds to MTC.

Attachment A of this resolution was revised on January 24, 2024 to allocate funds to MTC.

Attachment A of this resolution was revised on February 28, 2024 to allocate funds to the San Francisco Municipal Transportation Agency and MTC.

Discussion of the allocations made under this resolution is contained in the MTC Programming and Allocations Committee Summary Sheets dated June 14, 2023, July 12, 2023, September 13, 2023, October 11, 2023, December 13, 2023, January 10, 2024, and February 14, 2024.

Date: June 28, 2023 W.I.: 1514 Referred by: PAC

Re: <u>Allocation of Fiscal Year 2023-24 State Transit Assistance to Claimants in the MTC</u> <u>Region</u>

METROPOLITAN TRANSPORTATION COMMISSION RESOLUTION NO. 4571

WHEREAS, pursuant to Government Code § 66500 <u>et seq</u>., the Metropolitan Transportation Commission ("MTC") is the regional transportation planning agency for the San Francisco Bay Area; and

WHEREAS, the Mills-Alquist-Deddeh Act ("Transportation Development Act" or "TDA"), Public Utilities Code Section 99200 <u>et seq</u>., provides that the State Controller shall, pursuant to Public Utilities Code Section 99310, allocate funds in the Public Transportation Account ("PTA") to the MTC region to be subsequently allocated by MTC to eligible claimants in the region; and

WHEREAS, pursuant to Public Utilities Code Section 99313.6, MTC has created a State Transit Assistance ("STA") fund which resides with the Alameda County Auditor for the deposit of PTA funds allocated to the MTC region; and

WHEREAS, pursuant to Public Utilities Code Section 99313.6(d), MTC may allocate funds to itself for projects to achieve regional transit coordination objectives; and

WHEREAS, pursuant to Public Utilities Code Sections 99314.5(a) and 99314.5(b), claimants eligible for Transportation Development Act Article 4 and Article 8 funds are eligible claimants for State Transit Assistance funds; and

WHEREAS, eligible claimants have submitted applications to MTC for the allocation of fiscal year 2024-24 STA funds; and

WHEREAS, Attachment A to this resolution, attached hereto and incorporated herein as though set forth at length, lists the amounts of and purposes for the fiscal year 2023-24 allocations requested by claimants, and is from time-to-time revised; and

WHEREAS, this resolution, including the revisions to Attachment A and the sum of all allocations made under this resolution, are recorded and maintained electronically by MTC; and

WHEREAS, pursuant to 2l California Code of Regulations Section 6754, MTC Resolution Nos. 4321 and 4433, and Attachment B to this resolution, attached hereto and incorporated herein as though set forth at length, lists the required findings MTC must make, as the case may be, pertaining to the various claimants to which funds are allocated; and

WHEREAS, the claimants to which funds are allocated under this resolution have certified that the projects and purposes listed and recorded in Attachment A are in compliance with the requirements of the California Environmental Quality Act (Public Resources Code Section 21000 <u>et seq</u>.), and with the State Environmental Impact Report Guidelines (14 California Code of Regulations Section 15000 <u>et seq</u>.); now, therefore, be it

<u>RESOLVED</u>, that MTC approves the findings set forth in Attachment B to this resolution; and, be it further

<u>RESOLVED</u>, that MTC approves the allocation of fiscal year 2023-24 STA funds to the claimants, in the amounts, for the purposes, and subject to the conditions, as listed and recorded on Attachment A to this resolution;

<u>RESOLVED</u>, that, pursuant to 21 Cal. Code of Regs. §§ 6621 and 6753, a certified copy of this resolution, along with written allocation instructions for the disbursement of STA funds as allocated herein, shall be forwarded to the Alameda County Auditor; and, be it further

<u>RESOLVED</u>, that all STA allocations are subject to continued compliance with MTC Resolution 3866, the Transit Coordination Implementation Plan; and, be it further

<u>RESOLVED</u>, this resolution incorporates any revisions to the TDA, either by statute or regulation, made hereafter.

METROPOLITAN TRANSPORTATION COMMISSION

Alfredo Pedroza, Chair

The above resolution was entered into by the Metropolitan Transportation Commission at a duly called and noticed meeting held in San Francisco, California and at other remote locations on June 28, 2023.

Date	June 28, 2023	
Referred by:	PAC	
Revised	07/26/23-С	09/27/23-С
	10/25/23-С	12/20/23-C
	01/24/24-C	02/28/24-C

Attachment A

ALLOCATION OF STATE TRANSIT ASSISTANCE FUNDS

DURING FISCAL YEAR 2023-24

All STA allocations are subject to continued compliance with MTC Resolution 3866, Revised, the Transit Coordination Implementation Plan.

	Project	Allocation	Alloc.	Approval	Apportionment	
Claimant	Description	Amount	Code	Date	Area	Note

5820 - CCR 6730A Operations - Population-based County Block Grant

		·			AC Transit -
AC Transit	Transit Operations	9,243,780	01	06/28/23	Alameda
	1	- , - ,			AC Transit - Contra
AC Transit	Transit Operations	2,841,073	02	06/28/23	Costa
CCCTA	Transit Operations	6,658,319	03	06/28/23	County Connection
LAVTA	Transit Operations	2,423,659	04	06/28/23	LAVTA
VTA	Transit Operations	8,961,946	05	06/28/23	Santa Clara County
Santa Rosa	Transit Operations	3,671,909	11	07/26/23	Santa Rosa CityBus
Sonoma County					Sonoma County
Transit	Transit Operations	3,521,846	13	07/26/23	Transit
ECCTA	Transit Operations	5,452,035	14	09/27/23	Contra Costa County
Marin Transit	Transit Operations	2,676,693	15	09/27/23	Marin Transit
GGBHTD	Transit Operations	1,724,843	16	09/27/23	Golden Gate
Soltrans	Solano Express Transitional P	1,116,002	17	09/27/23	Solano County
	Subtotal	48,292,105			

5820 - CCR 6730A Operations - Population-based MTC Coordination

Subtotal 10,700,000

5820 - CCR 673	30A Operations - Revenue-based	!			
AC Transit	Transit Operations	40,947,165	07	06/28/23	AC Transit
CCCTA	Transit Operations	1,041,145	08	06/28/23	CCCTA
VTA	Transit Operations	36,100,554	09	06/28/23	VTA
Marin Transit	Transit Operations	2,500,000	18	09/27/23	Marin Transit
GGBHTD	Transit Operations	14,651,179	19	09/27/23	GGBHTD
WETA	Transit Operations	3,238,254	22	10/25/23	WETA
MTC	TAP Implementation	29,057,637	24	01/24/24	BART
MTC	TAP Implementation	3,341,929	25	01/24/24	GGBHTD
MTC	TAP Implementation	10,534,333	26	01/24/24	SFMTA
SFMTA	Transit Operations	94,112,382	28	02/28/24	SFMTA
	Subtotal	235,524,578			
5821 - CCR 673 MTC	30B Capital - Population-based Mapping and Wayfinding Project		23	12/20/23	ТАР
MIC	Subtotal	1,785,860 1,785,860	23	12/20/23	IAr
	Subiolai	1,705,000			
5822 - CCR 673	31C Paratransit - Operations - P	opulation-based	d Count	y Block Gran	
NVTA	Paratransit Operations	3,209,927	10	06/28/23	Napa County
Sonoma County	7				Sonoma County
Transit	Paratransit Operations	1,173,949	12	07/26/23	Transit
SFMTA	Paratransit Operations	6,198,421	29	02/28/24	SFMTA
	Subtotal	10,582,297			
5020 CCD 673	31B Planning and Admin - Popi	lation based C	ounto P	look Crant	
Solano TA	Planning & Administration	3,535,297	20	09/27/23	Solano County
Solalio TA	Flamming & Administration Subtotal	3,535,297 3,535,297	20	09/27/23	Solatio County
	Subiolai	5,555,297			
5600 - Agaron	Dass Through				
5600 - Agency I					TAD STA Day based
	Agency Pass Through -	15 029 919 5	21	00/27/22	TAP STA Rev-based
5600 - Agency I MTC	Agency Pass Through - BART	15,028,818.5 15,028,818.5	21	09/27/23	TAP STA Rev-based Exchange

Total 325,448,956

Date: June 28, 2023 Referred by: PAC

> Attachment B Resolution No. 4571 Page 1 of 2

ALLOCATION OF FISCAL YEAR 2023-24 STATE TRANSIT ASSISTANCE FUNDS TO CLAIMANTS IN THE MTC REGION

FINDINGS

The following findings pertain, as the case may be, to claimants to which State Transit Assistance (STA) funds are allocated under this resolution.

1. That each claimant has submitted, or shall have submitted prior to the disbursement of funds, copies, to MTC and to appropriate agencies, of all required State Controller's reports and fiscal audit reports prepared in accordance with PUC §§ 99243 and 99245; and

2. That the projects and purposes for which each claimant has submitted an application for STA funds to MTC are in conformance with MTC's Regional Transportation Plan (21 Cal. Code of Regs. § 6651), and with the applicable state regulations (21 Cal. Code of Regs. § 6600 <u>et seq</u>.), and with the applicable MTC rules and regulations; and

3. That each claimant has submitted to MTC as part of its application for TDA Article 4 funds a budget indicating compliance with the 50% expenditure limitation of PUC § 99268, or with the applicable fare or fares-plus-local-support recovery ratio requirement (PUC §§ 99268.2, 99268.3, 99268.4, 99268.12, or 99270.5), or with the applicable fare or fares-plus-local-match recovery ratio requirement (as set forth, respectively, in PUC §§ 99268.5, 99268.12, or MTC Resolution No. 1209, Revised), as so attested to by the claimant's chief financial officer; and

4. That each claimant is making full use of federal funds available under the Fixing America's Surface Transportation (FAST) Act, as amended; and

5. That the sum of each claimant's allocation of Transportation Development Act and State Transit Assistance funds does not exceed the amount the claimant is eligible to receive, in accordance with the calculations prescribed by 21 Cal. Code of Regs. § 6633.1 or § 6634; and

6. That MTC has given priority consideration to claims to offset reductions in federal operating assistance and the unanticipated increase in the cost of fuel, to enhance existing public transportation services, and to meet high priority regional, countywide, or area wide public transportation needs; and

Attachment B Resolution No. 4571 Page 2 of 2

7. That each claimant has submitted to MTC a copy of a certification from the California Highway Patrol verifying that the claimant is in compliance with Section 1808.1 of the Vehicle Code ("Pull Notice Program"), as required by PUC § 99251; and

8. That each claimant is in compliance with MTC's Transit Coordination Implementation Plan, pursuant to Government Code §§ 66516 and 66516.5, PUC §§ 99314.5(c) and §99314.7, and MTC Resolution No. 3866, Revised.

Date: June 28, 2023 W.I.: 1255 Referred by: PAC Revised: 07/26/23-C 09/27/23-C 02/28/24-C

ABSTRACT

Resolution No. 4572, Revised

This resolution approves the allocation of the Regional Measure 2 operating and planning funds for FY 2023-24.

This resolution allocates funds to Alameda-Contra Costa Transit District (AC Transit) and the Metropolitan Transportation Commission (MTC).

Attachment A was revised on July 26, 2023 to allocate funds to Soltrans, the Transbay Joint Powers Authority, and the Water Emergency Transportation Authority.

Attachment A was revised on September 27, 2023 to allocate funds to Golden Gate Bridge, Highway, and Transportation District.

Attachment A was revised on February 28, 2024 to allocate funds to the San Francisco Municipal Transportation Agency.

Discussion of the allocations made under this resolution are contained in the MTC Programming and Allocations Committee Summary Sheets dated June 14, 2023, July 12, 2023, September 13, 2023, and February 14, 2024.

Date: June 28, 2023 W.I.: 1255 Referred by: PAC

Re: Allocation of Regional Measure 2 funds for transit operations and planning for FY 2023-24

METROPOLITAN TRANSPORTATION COMMISSION

RESOLUTION NO. 4572

WHEREAS, pursuant to Government Code Section 66500 <u>et seq.</u>, the Metropolitan Transportation Commission ("MTC") is the regional transportation planning agency for the San Francisco Bay Area; and

WHEREAS, Streets and Highways Code Sections 30950 <u>et seq</u>. created the Bay Area Toll Authority ("BATA") which is a public instrumentality governed by the same board as that governing MTC; and

WHEREAS, on March 2, 2004, voters approved Regional Measure 2, increasing the toll for all vehicles on the seven state-owned toll bridges in the San Francisco Bay Area by \$1.00, with this extra dollar funding various transportation projects within the region that have been determined to reduce congestion or to make improvements to travel in the toll bridge corridors, as identified in SB 916 (Chapter 715, Statutes of 2004), commonly referred as Regional Measure 2 ("RM2"); and

WHEREAS, RM2 establishes the Regional Traffic Relief Plan and programs eligible for RM2 funding for transit operating and planning assistance as identified in Streets and Highways Code Section 30914(d).

WHEREAS, RM2 assigns administrative duties and responsibilities for the implementation of the Regional Traffic Relief Plan to MTC; and

WHEREAS, BATA shall fund the projects of the Regional Traffic Relief Plan by transferring RM2 authorized funds to MTC; and

MTC Resolution No. 4572 Page 2

WHEREAS, MTC adopted policies and procedures for the implementation of the Regional Measure 2 Regional Traffic Relief Plan on June 23, 2004, specifying the allocation

criteria and project compliance requirements for RM 2 funding (MTC Resolution No. 3636, Revised); and

WHEREAS, MTC has reviewed the allocation requests submitted for RM2 transit operations and planning funds from the project sponsor(s) listed in Attachment A to this resolution, attached hereto and incorporated herein as though set forth at length funds; and

WHEREAS, project sponsors seeking RM2 funds are required to submit an Operating Assistance Proposal (OAP), pursuant to Streets and Highway Code Section 30914(e) to MTC for review and approval, which demonstrates a fully funded operating plan and consistency with the performance measures, as applicable; and

WHEREAS, Attachment A lists the projects requested by project sponsors for RM2 funding, project specific conditions, and amounts recommended for RM2 allocation by MTC staff; and

<u>RESOLVED</u>, that MTC approves staff's review of the OAP for the projects listed in Attachment A; and be it further

<u>RESOLVED</u>, that MTC approves the allocation of RM2 funds in accordance with Attachment A; and be it further

<u>RESOLVED</u>, that the allocation and reimbursement of RM2 funds as set forth in Attachment A are conditioned upon the project sponsor complying with the provisions of the Regional Measure 2 Regional Traffic Relief Plan Policy and Procedures as set for in length in MTC Resolution 3636, Revised; and be it further

<u>RESOLVED</u>, that the allocation and reimbursement of RM2 funds are further conditioned upon the project specific conditions as set forth in Attachment A; and, be it further

<u>RESOLVED</u>, that a certified copy of this resolution, shall be forwarded to the project sponsors.

METROPOLITAN TRANSPORTATION COMMISSION

Alfredo Pedroza, Chair

The above resolution was entered into by the Metropolitan Transportation Commission at the regular meeting of the Commission held in San Francisco, California and at other remote locations, on June 28, 2023.

Date: June 28, 2023 W.I.: 1255 Referred by: PAC Revised: 07/26/2023-C 09/27/2023-C 02/28/2024-C

> Attachment A MTC Resolution No. 4572 Page 1 of 1

FY 2023-24 ALLOCATION OF REGIONAL MEASURE 2 FUNDS FOR TRANSIT OPERATIONS AND PLANNING

1. Funding for each route is limited to the amount identified in the FY2023-24 RM2 Operating Program (MTC Resolution 4569).

2. Allocation amounts may be reduced in order to stay within the statutorily mandated RM2 operating program limit of 38% of annual revenue [SHC Section 30915(d)].

3. Payment of RM2 operating funds may be limited to no more than 1/12 of the allocated amount monthly.

4. Operating advances will be considered on a case-by-case basis.

5. RM2 performance requirements are suspended due to the continuing transit impacts resulting from the COVID-19 pandemic.

Claimant	Project Description		Allocation Amount	Allocation Code	Approval Date	Project Number
MTC	Clipper	\$	1,623,105	01	06/28/23	12
AC Transit	Express Bus Service	\$	4,371,096	02	06/28/23	4
AC Transit	Dumbarton Bus	\$	3,007,085	03	06/28/23	5
AC Transit	Owl Bus Service	\$	1,214,095	04	06/28/23	7
AC Transit	Enhanced/Rapid Bus Service	\$	2,434,658	05	06/28/23	9
$TJPA^1$	Transbay Transit Center	\$	2,434,658	06	07/26/23	13
WETA	Planning and Administration	\$	2,434,658	07	07/26/23	11
WETA	Ferry Operations	\$	12,416,754	08	07/26/23	6
SolTrans	Express Bus Service	\$	2,149,916	09	07/26/23	3
GGBHTD	Route 40	\$	2,001,562	10	09/27/23	1
SFMTA	Metro 3rd Street Extension	\$	2,028,881	11	02/28/24	8
	Tot	al \$	36,116,468			

Notes

1. The allocation of funds to TJPA shall be subject to the same conditions included in MTC Resolution 4572.

Date: June 28, 2023 WI: 1514 Referred by: PAC Revised: 02/28/24-C

ABSTRACT

Resolution No. 4573

This resolution approves the allocation of fiscal year 2023-24 AB 1107 half-cent sales tax funds to AC Transit.

Attachment A of this resolution was revised on February 28, 2024 to allocate funds to the San Francisco Municipal Transportation Agency.

Discussion of the allocations made under this resolution is contained in the MTC Programming and Allocations Committee Summary Sheets dated June 14, 2023 and February 14, 2023.

Date: June 28, 2023 Referred by: PAC

Re: <u>Allocation of Fiscal Year 2023-24 "AB 1107" Half-Cent Sales Tax Funds</u>

METROPOLITAN TRANSPORTATION COMMISSION RESOLUTION NO. 4573

WHEREAS, pursuant to Government Code Section 66500 <u>et seq</u>., the Metropolitan Transportation Commission ("MTC") is the regional transportation planning agency for the San Francisco Bay Area; and

WHEREAS, Public Utilities Code Section 29142.2(b) provides that, after deductions for certain administrative expenses, twenty-five percent (25%) of the proceeds from the one-half cent transactions and use tax collected within the San Francisco Bay Area Rapid Transit District (hereinafter referred as "AB 1107" funds), shall, on the basis of regional priorities established by MTC, be allocated by MTC to the City and County of San Francisco for the San Francisco Municipal Transportation Agency ("SFMTA") and to the Alameda-Contra Costa Transit District ("AC Transit"), for transit services; and

WHEREAS, SFMTA and/or AC Transit has submitted a request for the allocation of fiscal year 2023-24 AB 1107 funds for transit service projects and purposes in accordance with the regional priorities established by MTC; and

WHEREAS, Attachment A to this resolution, attached hereto and incorporated herein as though set forth at length, lists the amounts of and purposes for the fiscal year 2023-24 allocations requested by SFMTA and/or AC Transit, and is from time-to-time revised; and

WHEREAS, this resolution, including the revisions to Attachment A and the sum of all allocations made under this resolution, are recorded, and maintained electronically by MTC; and

WHEREAS, Attachment B to this resolution, attached hereto and incorporated herein as though set forth at length, lists findings pertaining to the allocations made under this resolution to SFMTA and/or AC Transit, as the case may be; and WHEREAS, SFMTA and/or AC Transit has certified that its projects and purposes listed and recorded in Attachment A are in compliance with the requirements of the California Environmental Quality Act (Public Resources Code Section 21000 <u>et seq</u>.), and with the State Environmental Impact Report Guidelines (14 California Code of Regulations Section 15000 <u>et seq</u>.); now, therefore, be it

<u>RESOLVED</u>, that MTC finds that the projects and purposes as listed and recorded in Attachment A are in conformance with MTC's Regional Transportation Plan; and, be it further

<u>RESOLVED</u>, that MTC approves the allocation of fiscal year 2023-24 funds under this resolution to SFMTA and/or AC Transit, in the amounts, for the purposes, and subject to the conditions, as listed and recorded on Attachment A.

<u>RESOLVED</u>, that all AB1107 allocations are subject to continued compliance with MTC Resolution 3866, the Transit Coordination Implementation Plan.

METROPOLITAN TRANSPORTATION COMMISSION

Alfredo Pedroza, Chair

The above resolution was approved by the Metropolitan Transportation Commission at a regular meeting of the Commission held in San Francisco, California, and at other remote locations, on June 28, 2023.

Date: June 28, 2023 Referred by: PAC Revised: 02/28/2024-C

Attachment A MTC Resolution No. 4573 Page 1 of 1

ALLOCATION OF AB 1107 FUNDS DURING FISCAL YEAR 2023-24

All AB 1107 allocations are subject to continued compliance with MTC Resolution 3866, the Transit Coordination Implementation Plan.

	Project	Fare Ratio Plus Local Support Percentage		Allocation	Alloc.	Approval
Claimant	Description	FY 21-22	FY 23-24	Amount	Code	Date
AC Transit	Transit Operations	50%	71%	50% of deposits to MTC's AB 1107 account.	01	06/28/23
SFMTA	Transit Operations	49%	55%	50% of deposits to MTC's AB 1107 account.	02	02/28/24

Date: June 28, 2023 Referred by: PAC

> Attachment B Resolution No. 4573 Page 1 of 1

ALLOCATION OF FISCAL YEAR 2023-24 AB 1107 FUNDS

FINDINGS

The following findings pertain to the allocation of funds under this resolution to AC Transit and/or SFMTA, as the case may be.

Statutory Requirement	AC Transit
1. In accordance with Public Utilities Code §29142.4(a), the operator is a participating member of the Clipper Executive Board and the Bay Area Partnership Board, established by MTC and which serve the function of a regional transit coordinating council.	YES
2. In accordance with Public Utilities Code §29142(c), the operator has complied with the transit system standards established by MTC pursuant to Government Code §66517.5.	YES
3. In accordance with Public Utilities Code § 29142.5, MTC may consider local support revenues in excess of the operator's base amount as fare revenues, as long as by doing so it will enable the operator to maintain or improve vital transit service within a coordinated fare structure. The audited financials submitted by the claimant for FY 2021-22 and included with the proposed FY 2023-24 budget demonstrate a fare ratio of greater than 33 percent when considering other local excess revenue.	YES
Local revenue includes fares, advertising, Low Carbon Transit Operations funds, General Fund, local sales tax not including TDA, property tax, local revenue such as parking and traffic fees, bridge tolls, and BART sales tax funds.	
4. In accordance with Public Utilities Code § 29142.4, MTC may grant, an operator which was in compliance with the 33 percent farebox requirement prior to that date, a credit not to exceed 5 percent to meet that requirement.	N/A



Metropolitan Transportation Commission

Legislation Details (With Text)

File #:	24-0137	Version:	1	Name:	
Туре:	Report			Status:	Commission Consent
File created:	1/4/2024			In control:	Programming and Allocations Committee
On agenda:	2/14/2024			Final action:	
Title:	programs (OB programming S Route 237 in S	AG 2 and 3) \$1 million in Santa Clara), Cai OBA Cour	rbon Reduction I AG 3 Regional fu hty and changing	evised. Various revisions to the One Bay Area Grant Program, and MTC exchange program, including nds to MTC for Adaptive Ramp Metering on State the fund source for \$16.5 million in OBAG 2 and 3 mely CRP program delivery.
Sponsors:					
Indexes:					
Code sections:					
Attachments:	<u>6d_24-0137_S</u>	Summary_S	heet	OBAG_CRP_E	<u>xchange.pdf</u>
	<u>6d_24-0137_N</u>	<u>/ITC_Resolu</u>	ution_	No_3989_Revis	sed.pdf
	<u>6d_24-0137_N</u>	<u>/ITC_Resolu</u>	<u>ution</u>	No_4202_Revis	sed.pdf
	<u>6d_24-0137_N</u>	/ITC_Resolu	ution	No_4505_Revis	sed.pdf
	<u>6d_24-0137_N</u>	<u>/ITC_Resolu</u>	ution_	No_4540_Revis	sed.pdf
	<u>2d_24-0137_S</u>	Summary_S	heet	Memo_OBAG_	<u>CRP_Exchange.pdf</u>
	<u>2d_24-0137_N</u>	<u>/ITC_Resolu</u>	ution_	No_3989_Revis	sed.pdf
	<u>2d 24-0137 N</u>	ITC Resolu	ution	No 4202 Revis	sed.pdf
	2d 24-0137 N	ITC Resolu	ution	No 4505 Revis	sed.pdf
	<u>2d_24-0137_N</u>	<u>//TC_Resolu</u>	ution	No_4540_Revis	sed.pdf
Date	Ver. Action By	,		Ac	tion Result

Subject:

MTC Resolution Nos. 3989, 4505 and 4540, Revised. Various revisions to the One Bay Area Grant programs (OBAG 2 and 3), Carbon Reduction Program, and MTC exchange program, including programming \$1 million in OBAG 3 Regional funds to MTC for Adaptive Ramp Metering on State Route 237 in Santa Clara County and changing the fund source for \$16.5 million in OBAG 2 and 3 projects from STP/CMAQ to CRP to facilitate timely CRP program delivery.

Presenter:

Thomas Arndt

Recommended Action:

Commission Approval

Attachments: List any attachments.

Metropolitan Transportation Commission Programming and Allocations Committee

February 14, 2024

Agenda Item 2d - 24-0137

MTC Resolution Nos. 3989, 4202, 4505, and 4540, Revised

Subject:

Various revisions to the One Bay Area Grant programs (OBAG 2 and 3), Carbon Reduction Program (CRP), and MTC exchange program, including programming \$1 million in OBAG 3 Regional funds to MTC for Adaptive Ramp Metering on State Route 237 in Santa Clara County and changing the fund source for \$16.5 million in OBAG 2 and 3 projects from STP/CMAQ to CRP to facilitate timely CRP program delivery.

Background:

The OBAG 2 and 3 programs adopted by the Commission establish the policy and programming framework for investing federal Surface Transportation Block Grant Program (STP) and Congestion Mitigation and Air Quality Improvement program (CMAQ) funds for FY 2017-18 through FY 2025-26. As part of the OBAG 3 regional investment strategy, the Commission also approved the Carbon Reduction Program (CRP), establishing the policy and programming framework for investing federal CRP funds for FY 2021-22 through FY 2025-26.

To provide greater flexibility to deliver select priority projects within the broader OBAG framework, MTC has entered into agreements, on occasion, to exchange federal STP/CMAQ funds with non-federal local funds. These exchanges do not increase the total amount of funds available to the region but enable MTC to support key investments within the OBAG policy framework that are ineligible for federal STP/CMAQ funds. MTC Resolution No. 3989, Revised, describes the procedures governing MTC's exchange program and details the agreements and commitments that have been made to date.

This month, staff recommend revisions to the OBAG 3, CRP, OBAG 2, and MTC exchange programs as described below.

OBAG 3 (MTC Resolution No. 4505, Revised)

Staff recommend programming \$1 million of the \$4 million in OBAG 3 Regional Program funds previously set aside by the Commission for Adaptive Ramp Metering to MTC for Adaptive Ramp Metering on State Route 237 in Santa Clara County. The project will upgrade the existing ramp meters into a corridor-wide adaptive system that is anticipated to reduce congestion and improve travel times, particularly for transit and high-occupancy vehicles utilizing dedicated bypass lanes at metered ramps. Staff expect to return to the Commission to recommend additional programming for the remaining OBAG 3 Adaptive Ramp Metering funds in early 2025.

Staff also recommend reflecting the \$8.5 million PCA Call for Projects Phase I (approved by the Joint Planning Committee in December 2023) as part of the \$16.5 million in OBAG 3 Regional Program funds previously set aside by the Commission for the Priority Conservation Area (PCA) Grant Program. Staff plan to return to the Planning Committee and Commission with recommended PCA Phase I project awards this summer. Staff will recommend a Phase II call for projects for the remaining \$8 million OBAG 3 PCA balance after the PCA framework refresh study is completed, anticipated later this year.

Carbon Reduction Program (CRP) (MTC Resolution No. 4540, Revised)

The federal CRP program is a new Federal Highway Administration (FHWA) program created in 2021 through the Infrastructure Investment and Jobs Act (IIJA)/Bipartisan Infrastructure Law (BIL). Since authorization of the program, FHWA, Caltrans, and MTC have developed policies and procedures for administering this new fund source on federal, state, and regional levels, respectively. The Commission adopted MTC's CRP framework in October 2022 via MTC Resolution No. 4540, and project selection and programming are well underway: \$10.1 million in Mobility Hubs projects was approved in June 2023, and an additional \$10 million in Transit Station Public Charging projects is recommended for programming with this item.

Importantly, the initial obligation deadline for the first year of CRP apportionment (FY 2021-22) is approaching, in September 2025. To ensure that MTC's regional CRP apportionment can be obligated at least a year in advance of the federal deadline, staff recommend that the Commission proactively direct inaugural CRP funds towards projects that can deliver this fiscal year.

Specifically, staff recommend revising the fund source for the \$9.3 million in OBAG 2 currently programmed to Alameda County's Meekland Ave Corridor Improvement, Phase II from STP/CMAQ to CRP funds. To complete this fund source change, staff recommend reprogramming \$9.3 million in CRP funds currently committed to the Mobility Hubs program with the same amount in STP/CMAQ funds through the OBAG 3 Regional Program (see Table 1, below).

Project	Current CRP \$ millions	Current STP/CMAQ \$ millions	CRP	Proposed STP/CMAQ \$ millions
Alameda County's Meekland Ave	-	9.3	9.3	-
Mobility Hubs Unprogrammed Balance	19.9	0.3	10.6	9.6
Totals	19.9	9.6	19.9	9.6

Table 1: Proposed CRP and STP/CMAQ Fund Source Changes

In addition, to reflect recent project award actions taken by the Commission and MTC/ABAG Committees, staff recommend the following CRP Program revisions:

- As approved by the Joint MTC Planning and ABAG Administrative Committee in January of this year, program \$10 million in CRP Electric Vehicles and Infrastructure funds previously set aside by the Commission for the Transit Station Public Charging Program to three projects, as follows:
 - \$5.9 million to the Bay Area Rapid Transit District (BART) for Electric Vehicle Charging at BART Stations,
 - \$3.8 million to the Water Emergency Transportation Authority (WETA) for Richmond Ferry Terminal Charging Infrastructure, and
 - \$350,000 to Suisun City for Electric Vehicle Charging Station Installation.
- Further define the remaining \$20 million in CRP Electric Vehicles and Infrastructure funds for Charging Infrastructure: Regional Technical Assistance Program, to reflect the Transportation Electrification investment framework categories approved by the Joint Planning Committee in April 2023.

OBAG 2 (MTC Resolution No. 4202, Revised)

Staff recommend deprogramming \$387,600 in OBAG 2 Mobility Hubs Pilot Program funds from San Ramon's Bishop Ranch Business Park project. The City of San Ramon will not be moving forward with this project and has relinquished the grant. Staff will return to the Commission to recommend reprogramming of the relinquished OBAG 2 Mobility Hubs Pilot Program funds as part of a future item.

MTC Exchange Program (MTC Resolution No. 3989, Revised)

Finally, staff recommend adding the Sonoma County Transportation Authority (SCTA) as a cosponsor for the City of Rohnert Park's Highway 101 Bicycle/Pedestrian Overcrossing at Copeland Creek, which was awarded \$40,000 in MTC exchange program funds through the Active Transportation Technical Assistance Program in December 2023. This revision was requested by the City and SCTA and would allow the agencies to coordinate related efforts and achieve cost efficiencies.

Issues:

None.

Recommendations:

Refer MTC Resolution Nos. 3989, Revised; 4202, Revised; 4505, Revised; and 4540, Revised to the Commission for approval.

Attachments:

- MTC Resolution No. 3989, Revised, with Attachment B
- MTC Resolution No. 4202, Revised, with Attachments B-1 and B-2
- MTC Resolution No. 4505, Revised, with Attachment B-1
- MTC Resolution No. 4540, Revised, with Attachment B

Ing Fremier

Andrew B. Fremier

February 23,	2011	
1512		
PAC		
10/26/11-C	02/26/14-C	12/21/16-C
07/26/17-С	02/28/18-C	03/28/18-C
11/28/18-C	03/27/19-С	06/26/19-C
09/25/19-С	11/20/19 - C	03/25/20-С
11/20/20-С	05/26/21-C	06/23/21-C
07/28/21-C	03/23/22-С	06/22/22-C
03/22/23-С	05/24/23-С	10/25/23-C
11/15/23-С	12/20/23-С	02/28/24-C
	1512 PAC 10/26/11-C 07/26/17-C 11/28/18-C 09/25/19-C 11/20/20-C 07/28/21-C 03/22/23-C	PAC 10/26/11-C 02/26/14-C 07/26/17-C 02/28/18-C 11/28/18-C 03/27/19-C 09/25/19-C 11/20/19-C 11/20/20-C 05/26/21-C 07/28/21-C 03/23/22-C 03/22/23-C 05/24/23-C

ABSTRACT

Resolution No. 3989, Revised

This resolution establishes the procedures governing the MTC Exchange Program. This resolution supersedes MTC Resolution No. 3018.

Attachment B was revised on October 26, 2011 to provide \$376,000 in Exchange Program funding to the intertribal Electric Vehicle project.

Attachments B and C were respectively revised on February 26, 2014 to include \$10 million in Exchange Program funding for Transit Oriented Affordable Housing (TOAH), and update final balances of the initial STP Exchange Program (Resolution 3018) to reflect final project close out.

Attachments A and B were revised on December 21, 2016 to program \$1.1 million to the Bay Bridge Forward Commuter Parking Initiative and update the name of the Transit Oriented Affordable Housing Program.

Attachments A and B were revised on July 26, 2017 to program \$8.2 million to the Regional Priority Conservation Area (PCA) program and \$2.8 million to the Regional Active Operational Management Program. An additional \$1 million in exchange funds will be committed to a specific project or program through a future Commission action. This action and associated agreement and programming actions are contingent upon California Transportation Commission (CTC) approval of the amendment to the baseline agreement for the Marin Sonoma Narrows project to accept STP/CMAQ funds rather than local funds.

Attachment B was revised on February 28, 2018 to program \$10 million to the Bay Area Preservation Pilot; \$1,024,000 to Richmond's Bike Share Capital and Outreach project; \$826,000 for the joint Transportation Authority of Marin/Sonoma County Transportation ABSTRACT MTC Resolution No. 3989 Page 2

Authority (TAM/SCTA) Bike Share Capital and Outreach project along the SMART Corridor; and redirect \$2,800,000 from Regional Active Operational Management to the Bay Bridge Forward Commuter Parking Initiative project.

Attachment B was revised on March 28, 2018 to program \$30,000 to the Bay Area Greenprint Priority Conservation Area (PCA) Improvements.

Attachments A and B were revised on November 28, 2018 to add the SCVTA SR 85 Transit Guideway Study and the CCTA I-680 NB HOV/Express Lane exchange agreements, and to program \$4,000,000 in Exchange funds to the following projects: \$619,000 to CCTA for Innovative Deployment for Enhanced Arterials; \$621,000 to the city of Walnut Creek for innovative Deployment for Enhanced Arterials; \$500,000 to the city of Richmond for the Richmond-San Rafael Bridge Bikeway Access; \$1,160,000 to MTC for Richmond-San Rafael Bridge Forward; and \$1,100,000 to MTC for Napa Valley Transportation Demand Management Strategies.

Attachment B was revised on March 27, 2019 to change the recipient of the Concord IDEA project from CCTA to the City of Concord and reduce the funding from \$619,000 to \$589,000; and reduce the funding amount for the MTC Richmond-San Rafael Bridge Forward project from \$1,160,000 to \$1,046,000; and redirect these funds to a new project with MTC as the recipient for the Concord IDEA project for \$144,000. The matching funds for the Concord IDEA project as identified in MTC Resolution 4357, are included within the \$144,000 amount. These changes result in no net change to total funds committed to-date.

Attachment A was revised on June 26, 2019 to cancel the \$1,200,000 exchange agreement with the SCVTA for the SR 85 Transit Guideway Study as the funds provided through the exchange are no longer needed.

Attachment B was revised on September 25, 2019 to reflect MTC as the direct recipient of exchange funds for the Concord and Walnut Creek IDEA projects; funds will be provided on a reimbursement basis to each project sponsor pursuant to their respective funding agreements with MTC.

ABSTRACT MTC Resolution No. 3989 Page 3

Attachment B was revised on November 20, 2019 to program \$6,023,000 to 13 projects as part of the Priority Conservation Area (PCA) Grant program; funds will be provided on a reimbursement basis to each project sponsor pursuant to their respective funding agreements with MTC.

Attachment B was revised on March 25, 2020 to redirect \$25,000 from MTC's Bay Bridge Forward Commuter Parking Initiative to MTC's Fruitvale Quick Build project.

Attachment B was revised on November 20, 2020 to program \$647,000 to four projects as part of the Priority Conservation Area (PCA) Grant program. For the Yerba Buena Island Multi-Use Pathway, which provides access to the San Francisco-Oakland Bay Bridge, \$1 million of federal OBAG 2 funds are being provided at this time for cash flow purposes. The Bay Area Toll Authority will repay non-federal funds to the MTC Exchange Program within three years. MTC's funds for the Twin Peaks trail will be provided to the Coastal Conservancy for management of the two fund sources for this project. Because the Conservancy is a state entity, the funds will be provided as an up-front grant rather than on a reimbursement basis. Funds for projects other than the Twin Peaks Trail will be provided on a reimbursement basis to each project sponsor pursuant to their respective funding agreements with MTC.

Attachment A was revised on May 26, 2021 to add the Transportation Authority of Marin's (TAM's) US 101 Marin-Sonoma Narrows (MSN) High-Occupancy Vehicle (HOV) Lanes project for \$75,651,097.

Attachment A was revised on June 23, 2021 to add the Solano Transportation Authority's (STA's) Solano I-80 Managed Lanes project for \$63,464,510.

Attachment A was revised on July 28, 2021 to add the Solano Transportation Authority's (STA's) Solano I-80 Managed Lanes project for \$1,845,000, and to add the Bay Area Infrastructure Financing Authority's (BAIFA's) Solano I-80 Managed Lanes Toll System project for \$2,822,000.

Attachment A and B were revised on March 23, 2022 to add the \$500,000 exchange agreement with Midpeninsula Regional Open Space District for programming an equal amount of federal funds to VTA's Highway 17 Bicycle/Pedestrian Trail and Wildlife Crossing project; and to

remove the \$251,000 funding commitment for Albany's Albany Hill Access Improvements project, as the sponsor will not be moving forward with the project scope as originally proposed. Attachment A was revised June 22, 2022 to add the Capitol Corridor Joint Powers Authority's (CCJPA's) State Route 84 Ardenwood Intermodal Bus Facility project for \$100,000, as part of a fund exchange agreement with CCJPA.

Attachment B was revised on March 22, 2023 to program \$15,940,000 to MTC for Bay Wheels Bikeshare E-bike Expansion.

Attachment B was revised on May 24, 2023 to reprogram \$5,000,000 from MTC's Transit Oriented Affordable Housing (TOAH) program to MTC's Bay Area Housing Finance Authority (BAHFA): Senior Rental Assistance Pilot Program.

Attachment B was revised on October 25, 2023 to program \$2,250,000 to MTC's Priority Production Area Pilot Program, \$1,500,000 to MTC's Community Engagement and Capacity-Building project, and \$600,000 to MTC for station siting, marketing, and incentives in support of the Bay Wheels Bikeshare E-bike Expansion project.

Attachment B was revised on November 15, 2023 to program \$1,500,000 to MTC for Priority Conservation Area (PCA) Grant Implementation.

Attachment B was revised on December 20, 2023 to program \$560,000 to MTC for various projects in the Regional Active Transportation Technical Assistance Program.

Attachment B was revised on February 28, 2024 to revise the project name for the City of Rohnert Park's Regional Active Transportation Technical Assistance grant for Highway 101 Bicycle/Pedestrian Overcrossing at Copeland Creek to include Sonoma County Transportation Authority (SCTA) as a co-sponsor.

Further discussions are contained in memorandums to the Programming and Allocations Committee dated February 9, 2011, October 12, 2011, February 12, 2014, December 14, 2016, July 12, 2017, February 14, 2018, March 7, 2018, November 14, 2018, March 6, 2019, June 12, 2019, September 4, 2019, November 8, 2019, March 11, 2020, November 4, 2020, May 12, 2021, June 9, 2021, July 14, 2021, March 9, 2022, June 8, 2022, and March 8, 2023; the ABSTRACT MTC Resolution No. 3989 Page 5

Administration Committee dated May 10, 2023; the Programming and Allocations Committee dated October 11, 2023, November 8, 2023; the Planning Committee dated December 8, 2023; and the Programming and Allocations Committee dated December 13, 2023 and February 14, 2024.

Date: February 23, 2011 W.I.: 1512 Referred by: PAC

Re: MTC Exchange Program

METROPOLITAN TRANSPORTATION COMMISSION RESOLUTION NO. 3989

WHEREAS, the Metropolitan Transportation Commission (MTC) is the regional transportation planning agency for the San Francisco Bay Area pursuant to California Government Code Section 66500 et seq.; and

WHEREAS, MTC is the designated Metropolitan Planning Organization (MPO) for the nine-county San Francisco Bay Area region (the region) and is the recipient for various federal fund sources for the San Francisco Bay Area; and

WHEREAS, MTC develops policies and procedures to be used in the selection of projects to be funded with various federal fund sources within the region consistent with the regional Transportation Plan (RTP); and

WHEREAS, selected projects are sometimes incompatible with or ineligible for federal funding and projects are often ready for implementation in advance of funding availability; and

WHEREAS, MTC assisted the Santa Clara County Traffic Authority (SCCTA) in 1994 by providing Surface Transportation Program (STP) funds, which initiated the original Exchange program implemented through MTC Resolution 3018; and

WHEREAS, the original exchange funding under MTC Resolution 3018 is nearly exhausted and MTC has entered into new funding exchange agreements where the implementation of specific projects with federal funds in exchange for local funds can achieve regional goals and objectives; now, therefore, be it

<u>RESOLVED</u> that Attachments A and B reflect the Exchange program balance and agreements approved by the Commission subject to this resolution; and be it further

<u>RESOLVED</u>, that attachment C lists the projects and amounts from the original STP Exchange program (MTC Resolution 3018) incorporated into the new MTC Exchange program; and be it further MTC Resolution No. 3989 Page 2

<u>RESOLVED</u> that the Executive Director or designee is authorized to revise Attachments A, B and, C as necessary to reflect Commission actions and the on-going balances within the MTC Exchange program; and be it further

<u>RESOLVED</u> that MTC Resolution No. 3018 is superseded by this resolution.

METROPOLITAN TRANSPORTATION COMMISSION

Scott Haggerty, Chair

This resolution was entered into by the Metropolitan Transportation Commission at a regular meeting of the Commission held in Oakland, California on February 23, 2011. MTC Resolution No. 3989 Attachment B Adopted: 02/23/11-C Revised: 10/26/11-C 02/26/14-C 12/21/16-C 07/26/17-C 02/28/18-C 03/28/18-C 09/26/18-C 11/28/18-C 03/27/19-C 09/25/19-C 11/20/19-C 03/25/20-C 11/20/20-C 03/22/23-C 05/24/23-C 10/25/23-C 11/15/23-C 12/20/23-C 02/28/24-C

MTC Exchange Program Funding Commitments Attachment B

Recipient	Project/Program	Res No.	Date	Committed by MTC
МТС	Transit Oriented Affordable Housing (TOAH)	3940, 4306	2/24/2010, 12/20/17	\$5,000,000
MTC	BAHFA: Senior Rental Assistance Pilot Program	4578	5/24/2023	\$5,000,000
SP Rancheria	Intertribal Electric Vehicle Implementation	3925	10/26/2011	\$376,000
MTC	Affordable Housing Jumpstart	4260	12/21/2016	
MTC	Alameda Jumpstart	4260	11/28/2018	\$2,000,000
MTC	San Francisco Jumpstart	4260	11/28/2018	\$5,000,000
MTC	Santa Clara Jumpstart	4260	11/28/2018	\$3,000,000
MTC	Bay Bridge Forward Commuter Parking Initiative	4035	12/21/2016	\$3,875,000
MTC	Fruitvale Quick Build	4035	3/25/2020	\$25,000
MTC	Regional Priority Conservation Area (PCA) Program (OBAG 2)	4202	7/26/2017	
MTC	Alameda County: Niles Canyon Trail, Phase 1	4202	11/20/2019	\$321,000
MTC	Livermore: Arroyo Road Trail	4202	11/20/2019	\$400,000
MTC	WOEIP/Urban Biofilter: Adapt Oakland Urban Greening in West Oakland	4202	11/20/2020	\$300,000
MTC	EBRPD: Bay Trail at Point Molate (RSR Bridge to Point Molate Beach Park)	4202	11/20/2019	\$1,000,000
MTC	JMLT: Pacheco Marsh/Lower Walnut Creek Restoration and Public Access	4202	11/20/2019	\$950,000
МТС	San Francisco: McLaren Park and Neighborhood Connections Plan	4202	11/20/2019	\$194,000
MTC	State Coastal Conservancy (for SF Rec & Park): Twin Peaks Trail Imps.	4202	11/20/2020	\$74,000
MTC	GGNPC/NPS: Rancho Corral de Tierra Unit Management Plan Engagement	4202	11/20/2019	\$200,000
МТС	Half Moon Bay: Pillar Point Public Access Improvements	4202	11/20/2019	\$298,000
MTC	Menlo Park: Bedwell Bayfront Park Entrance Improvements	4202	11/20/2019	\$520,000
MTC	San Mateo County: Colma Creek Adaptation Study	4202	11/20/2019	\$110,000
MTC	San Mateo Co,: San Bruno Mtn. Habitat Conservation Plan Grazing Pilot	4202	11/20/2020	\$137,900
MTC	South San Francisco: Sign Hill Conservation and Trail Master Plan	4202	11/20/2020	\$135,100
MTC	Point Blue: Pajaro River Watershed Habitat Rest. & Climate Resilient Imps.	4202	11/20/2019	\$379,000
MTC	SCVOSA: Coyote Ridge Open Space Preserve Public Access, Phase 1	4202	11/20/2019	\$400,000
MTC	SCVOSA: Tilton Ranch Acquisition	4202	11/20/2019	\$1,000,000
MTC	PCA Grant Implementation	4202	11/20/2019	\$500,000
MTC	Bay Area Greenprint PCA Improvements	4202	3/28/2018	\$30,000
MTC	Regional Priority Conservation Area (PCA) Program (OBAG 3)	4505	11/15/2023	
МТС	PCA Grant Implementation	4505	11/15/2023	\$1,500,000
MTC	Priority Production Area (PPA) Pilot Program	4505	`+A1	
МТС	Benicia: Port of Benicia - Infras. & Facility Modernization Plan	4505	10/25/2023	\$750,000
MTC	CC County: N Waterfront PPAs Technical Assistance Project	4505	10/25/2023	\$500,000

MTC Resolution No. 3989 Attachment B Adopted: 02/23/11-C Revised: 10/26/11-C 02/26/14-C 12/21/16-C 07/26/17-C 02/28/18-C 03/28/18-C 09/26/18-C 11/28/18-C 03/27/19-C 09/25/19-C 11/20/19-C 03/25/20-C 11/20/20-C 03/22/23-C 05/24/23-C 10/25/23-C 11/15/23-C 12/20/23-C 02/28/24-C

MTC Exchange Program Funding Commitments Attachment B

Recipient	Project/Program	Res No.	Date	Committed by MTC
MTC	East Bay Econ Dev Alliance: Next Gen East Bay Indust Bldgs/Districts	4505	10/25/2023	\$500,000
МТС	STA: Aligning Middle Wage Jobs with Housing in Solano County	4505	10/25/2023	\$500,000
TAM/SCTA	Bike Share Capital and Outreach - SMART Corridor	3925	2/28/2018	\$826,000
Richmond	Bike Share Capital and Outreach - Richmond	3925	2/28/2018	\$1,024,000
MTC	Bay Area Preservation Pilot (BAPP)	4311	2/28/2018	\$10,000,000
MTC	IDEA - Concord: Concord Blvd, Clayton Rd & Willow Pass Rd	4202	11/28/2018	\$589,000
MTC	IDEA - Walnut Creek: Various Locations	4202	11/28/2018	\$621,000
Richmond	Richmond-San Rafael Bridge Bicycle Access	4202	11/28/2018	\$500,000
MTC	Richmond-San Rafael Bridge Forward	4202	11/28/2018	\$1,046,000
MTC	Napa Valley Transportation Demand Strategies	4202	11/28/2018	\$1,100,000
MTC	IDEA - Concord Blvd, Clayton Rd & Willow Pass Rd	4202	3/27/2019	\$144,000
MTC	Bay Wheels Bikeshare E-bike Expansion	4505	10/25/2023	
MTC	Bay Wheels Bikeshare E-bike Expansion	4505	3/22/2023	\$15,940,000
MTC	Bikeshare Station Siting - Oakland	4505	10/25/2023	\$150,000
MTC	Bikeshare Station Siting - Berkeley, Emeryville, San Francisco, San Jose	4505	10/25/2023	\$100,000
MTC	Marketing for Bikeshare E-bike Expansion Launch	4505	10/25/2023	\$150,000
MTC	Membership Incentives for Bikeshare E-bike Expansion Launch	4505	10/25/2023	\$200,000
MTC	Regional Active Transportation Technical Assistance Program	4505	12/20/2023	
MTC	El Cerrito: BART to Bay Trail Connector	4505	12/20/2023	\$40,000
MTC	El Cerrito: South El Cerrito Safe Routes to School	4505	12/20/2023	\$40,000
MTC	Mountain View: Evelyn Avenue Bikeway, Franklin to Bernardo	4505	12/20/2023	\$40,000
MTC	Napa Valley Vine Trail Coalition: NVVT Gap Closure North to S Napa County	4505	12/20/2023	\$40,000
MTC	Oakland: Doolittle Drive Bay Trail Gap Closure	4505	12/20/2023	\$40,000
MTC	Orinda: Wilder/Downtown Class 1 Multi-use Path Development Project	4505	12/20/2023	\$40,000
MTC	Petaluma: Lakeville Corridor Multi-Modal Improvements Study	4505	12/20/2023	\$40,000
MTC	Pleasant Hill: Monument Boulevard Active Transportation Corridor	4505	12/20/2023	\$40,000
MTC	SCTA/Rohnert Park: Hwy 101 Bike/Ped Overcrossing at Copeland Creek (Revised)	4505	12/20/2023	\$40,000
MTC	San Bruno: San Bruno Avenue Complete Streets Project	4505	12/20/2023	\$40,000
MTC	San Mateo County: Midcoast Multimodal Parallel Trail Gap Closure	4505	12/20/2023	\$40,000
MTC	Santa Clara: De La Cruz Blvd, Lick Mill Blvd, and Scott Blvd Bike Projects	4505	12/20/2023	\$40,000
MTC	Union City: UC Blvd. Bay Trail Connect/ Ala Creek Trail to Dry Creek Park	4505	12/20/2023	\$40,000
MTC	Vallejo: Mare Island Causeway Complete Street	4505	12/20/2023	\$40,000

MTC Resolution No. 3989 Attachment B Adopted: 02/23/11-C Revised: 10/26/11-C 02/26/14-C 12/21/16-C 07/26/17-C 02/28/18-C 03/28/18-C 09/26/18-C 11/28/18-C 03/27/19-C 09/25/19-C 11/20/19-C 03/25/20-C 11/20/20-C 03/22/23-C 05/24/23-C 10/25/23-C 11/15/23-C 12/20/23-C 02/28/24-C

MTC Exchange Program Funding Commitments Attachment B

Recipient	Project/Program	Res No.	Date	Committed by MTC
IMIC	Engagement, TA, and Capacity Building for Community-Based Transportation Plans (CBTPs) and Community Action Resource and Empowerment (CARE)	4505	10/25/2023	\$1,500,000
		Tota	al Committed:	\$69,425,000

J:\SECTION\ALLSTAFF\Resolution\TEMP-RES\MTC\RES-3989_ongoing_MTC_Exchange\[tmp-RES-3989_Attachments_A_B_C_Feb.x]Attach B 2-24

Date:	November 1	8, 2015	
W.I.:	1512		
Referred by:	PAC		
Revised:	07/27/16-C	10/26/16-C	12/21/16-C
	03/22/17-С	04/26/17-C	05/24/17-C
	06/28/17-C	07/26/17-С	09/27/17-С
	10/25/17-С	11/15/17-С	12/20-17-C
	01/24/18-C	02/28/18-C	03/28/18-C
	04/25/18-C	05/23/18-C	06/27/18-C
	07/25/18-C	09/26/18-C	11/28/18-C
	12/19/18-C	01/23/19-С	02/27/19-С
	03/27/19-С	06/26/19-C	07/24/19-C
	09/25/19-C	10/23/19-С	11/20/19-С
	02/26/20-С	05/27/20-С	07/22/20-С
	09/23/20-С	11/20/20-С	01/27/21-С
	02/24/21-C	04/28/21-C	05/26/21-C
	06/23/21-C	07/28/21-C	09/22/21-C
	11/17/21-С	12/15/21-C	01/26/22-C
	02/23/22-C	03/23/22-С	04/27/22-C
	05/25/22-С	06/22/22-C	09/28/22-С
	10/26/22-C	11/16/22-С	03/22/23-С
	04/26/23-C	05/24/23-C	06/28/23-C
	07/26/23-С	09/27/23-С	12/20/23-C
	02/28/24-C		

ABSTRACT

Resolution No. 4202, Revised

Adoption of the project selection policies and project programming for the second round of the One Bay Area Grant program (OBAG 2). The project selection criteria and programming policy contain the project categories that are to be funded with various fund sources including federal surface transportation act funding available to MTC for its programming discretion to be included in the federal Transportation Improvement Program (TIP) for the OBAG 2 funding period.

The resolution includes the following attachments:

Attachment A – OBAG 2 Project Selection Criteria and Programming Policy
 Attachment B-1 – OBAG 2 Regional Program Project List
 Attachment B-2 – OBAG 2 County Program Project List

On July 27, 2016, Attachment A, and Attachments B-1 and B-2 were revised to add additional funding and projects to the OBAG 2 framework, including \$72 million in additional Fixing America's Surface Transportation Act (FAST) funding, and to incorporate housing-related policies.

On October 26, 2016, Attachment A, and Attachment B-1 were revised to clarify language related to the North Bay Priority Conservation Area (PCA) Program in Attachment A and to deprogram \$2,500,000 from the Water Emergency Transportation Authority (WETA) Ferry Service Enhancement Pilot within the Regional Active Operational Management Program.

On December 21, 2016, Attachments B-1 and B-2 were revised to redirect \$417,000 in unprogrammed balances from the Regional Active Operational Management program to MTC's Spare the Air Youth within the Climate Initiatives Program; divide MTC's Rideshare Program into three subcomponents totaling \$10,000,000: \$720,000 for Rideshare Implementation, \$7,280,000 for the Carpool Program, and \$2,000,000 for the Vanpool Program; direct \$1,785,000 from 511 Next Gen to the Commuter Benefits program; direct \$1,000,000 in un-programmed balances to SMART's Multi-Use Pathway; transfer \$1,000,000 from MTC's Casual Carpool project to MTC's Eastbay Commuter Parking project within the Bay Bridge Forward program, as the former will be funded with non-federal funds; transfer \$500,000 from the Freeway Performance Initiative program and \$500,000 in un-programmed balances to US 101/Marin Sonoma Narrow's B2 Phase 2 project in the Regional Active Operational Management Program; shift \$40,000,000 from the BART Car Replacement/Expansion project to the Golden Gate Bridge Suicide Deterrent project and \$13 million from MTC's Clipper project to un-programmed balances within the Transit Priorities program as part of a RM2 funding action to address a cost increase on the Golden Gate Bridge Suicide Deterrent project; and program \$5,990,000 to Alameda County's Safe Routes to School Program in the County Program.

On March 22, 2017, Attachment B-1 was revised to program \$17,000,000 in un-programmed balances within the Regional Transit Priorities Program to MTC's Clipper Program, as part of the FY17 Transit Capital Priorities program.

On April 26, 2017, Attachment B-2 was revised to program \$1,655,000 to the Sonoma Safe Routes to School program; and redirect \$1,000 from Contra Costa Transportation Authority's Planning Activities Base to its discretionary balance and \$1,000 from San Francisco County Transportation Authority's Planning Activities Base to its discretionary balance to address an inconsistency between amounts programmed to planning activities in Appendix A-3 and reflect actual amounts obligated for planning.

On May 24, 2017, Attachment B-1 was revised to redirect \$1,237,000 from 511 Next Gen to AOM Implementation within the Regional Active Operational Management program to reflect re-

organization of staff between program elements; direct \$18,000,000 in Arterial/Transit Performance to the Program for Arterial System Synchronization (\$5,000,000) and the Next Gen Arterial Operations Program (\$13,000,000) within the Regional Active Operational Management program; direct \$19,000,000 from the Transportation Management System (TMS) Field Equipment Devices Operations and Maintenance to TMS Implementation (\$2,910,000), Performance-Based Intelligent Transportation Systems Device Maintenance and Rehabilitation (\$5,940,000), Transportation Management Center Asset Upgrade and Replacement (\$4,000,000), I-880 Communication Upgrade and Infrastructure Gap Closures (\$4,000,000) and a Detection Technology Pilot (\$5,000,000) within the Regional Active Operational Management program; and remove \$290,556 in un-programmed balances from the Regional Active Operational Management program to address over-programming in a previous cycles of the STP/CMAQ regional programs.

On June 28, 2017, Attachments B-1 and B-2 were revised to reprogram \$1,000,000 from the SMART Pathway – 2nd to Andersen to San Rafael's Grand Ave Bike/Pedestrian Improvements within the Regional Climate Initiatives program as part of a funding exchange within the City of San Rafael, conditioned on San Rafael committing \$1 million in non-federal funds to the construction of the pathway, and a resolution of local support for the use of federal funds on the Grand Ave project, and TAM approval of the redirection of local measure funds between the projects; split out \$8,729,000 from the 511 Next Gen program to 511 Implementation within the Regional Active Operational Management program; program \$1,250,000 to Golden Gate Bridge Highway and Transportation District for the Bettini Transit Center as part of the Marin County Program; and program \$2,617,000 within the San Mateo County Program to the San Mateo County Office of Education for the SRTS program, including \$223,000 in supplemental funds from San Mateo's discretionary balance.

On July 26, 2017, Attachment B-1 was revised to program \$12,000,000 to the US 101 Marin Sonoma Narrows project as part of a fund exchange agreement with Sonoma County Transportation Authority; \$11,000,000 in exchange funds are added to the program for tracking purposes, with the final \$1 million in exchange funds to be identified through a future Commission action.

On September 27, 2017, Attachment B-1 was revised to change the name of the Next Gen Arterial Operations Program (NGAOP) to Innovative Deployment for Enhanced Arterials (IDEA) to reflect program rebranding and additional focus on advanced technologies; program \$4,160,000 to Incident Management Implementation and \$8,840,000 to I-880 Integrated Corridor

Mobility project within the Regional Active Operational Management program; split out the Connected Vehicles/Shared Mobility program into the Connected Vehicles/Automated Vehicles program for \$2,500,000 and the Shared Use Mobility program for \$2,500,000; and program \$16,000,000 for three corridors within the Freeway Performance Program, with \$8,000,000 for I-680, \$3,000,000 for I-880, and \$5,000,000 for SR-84.

On October 25, 2017, Attachment B-1 was revised to program \$10,000,000 to the Bay Area Air Quality Management District for the Spare the Air program, in lieu of the Electric Vehicle Programs within the Regional Climate Initiatives Program, conditioned on the Air District contribution of an additional \$10 million to advance implementation of electric vehicles within the region.

On November 15, 2017, Attachment B-2 was revised to program \$200,000 in the Alameda County Program to the I-580 Corridor Study, to support a joint corridor study between Alameda County Transportation Commission (ACTC) and MTC; \$122,000 within the Napa County Program to Napa Valley Transportation Authority (NVTA) for the Napa County Safe Routes to School (SRTS) Program; and \$300,000 within the Contra Costa County Program to San Ramon for the San Ramon Valley Street Smarts Program.

On December 20, 2017, Attachments A, Appendix A-3, B-1, and B-2 were revised to program \$334 million in the County Program to local and county projects recommended by the nine Congestion Management Agencies (CMAs); redirect \$10,248,000 from BART Car Replacement/Expansion to Clipper within the Regional Transit Priorities Program; revise the CMA Planning Activities funding amounts to reflect the supplementary funds requested by several CMAs through their County Programs; and clarify the program details for the Local Housing Production Incentive program (also known as the *80K by 2020 Challenge Grant*).

On January 24, 2018, Attachment B-1 was revised to redirect \$4,100,000 from Performance-Based ITS Device Maintenance and Rehabilitation to I-880 Communication Upgrade and Infrastructure Gap Closures, within the Transportation Management System program.

On February 28, 2018, Attachments B-1 and B-2 were revised to program \$13 million in Innovative Deployments to Enhance Arterials (IDEA) program grants within the Regional Active Operational Management Program; redirect \$822,000 within Contra Costa County's Safe Routes to School Program (SRTS) for future SRTS projects; program \$2,813,000 to San

Francisco SRTS Non-Infrastructure Program within the San Francisco County Program; and clarify MTC exchange fund projects.

On March 28, 2018, Attachment B-1 was revised to distribute the \$1.5 million Community-Based Transportation Planning Program among the nine county Congestion Management Areas (CMAs); clarify the limits of three Freeway Performance Program projects within the Regional Active Operational Management Program; and reflect the programming of \$30,000 in MTC exchange funds for Bay Area Greenprint Functionality Improvements, as part of the PCA program.

On April 25, 2018, Attachment B-1 was revised to program \$8,200,000 in Priority Conservation Area (PCA) grants within the North Bay PCA Program; \$3,400,000 to Sonoma County Transportation Authority (SCTA) for the Marin Sonoma Narrows B2 Phase 2 project, as part of an exchange agreement in which an equal amount of SCTA's future Regional Transportation Improvement Program (RTIP) funds will be programmed at MTC's discretion; \$7,288,000 in PDA Planning and Implementation grants; and \$500,000 to MTC for PDA Implementation.

On May 23, 2018, Attachments B-1 and B-2 were revised to change the project sponsor from MTC to VTA for the IDEA Program project at the Veteran's Administration Palo Alto Medical Center; redirect funds within the Santa Clara County OBAG 2 County Program to reduce San Jose's West San Carlos Urban Village Streetscape Improvements by \$2,050,000, redirecting \$1,000,000 from the project to Santa Clara's Saratoga Creek Trail Phase 1 and \$1,050,000 to Saratoga's Prospect Rd Complete Streets project; and direct an additional an additional \$25,000 in unprogrammed balances within Santa Clara County OBAG 2 County Program to Saratoga's Prospect Rd Complete Streets project.

On June 27, 2018, Attachments B-1 and B-2 were revised to program \$800,000 to MTC's Carsharing Implementation and \$325,000 to Targeted Transportation Alternatives within the Climate Initiatives Program; redirect from MTC's 511 NextGen program \$8,271,000 to 511 Implementation, \$2,000,000 to Contra Costa Transportation Authority's (CCTA's) I-80 Central Ave Interchange Improvements project, and \$380,000 to an unprogrammed balance within the Regional Active Operational Management program; clarify the scope of MTC's Freeway Performance Program I-880 to reflect the project limits of I-80 to I-280; and redirect \$1,394,000 from Vallejo's Local Streets Rehabilitation project to Fairfield's Heart of Fairfield project within the Solano County Program.

On July 25, 2018, Attachment B-1 was revised to program \$1,600,000 to Santa Clara Valley Transportation Authority (VTA) for the SR 85 Transit Guideway Study as part of a fund exchange agreement; remove Rohnert Park's \$65,000 Central Rohnert Park PDA/Creekside Neighborhood Subarea Connector Path Technical Assistance grant from the Regional PDA Planning Grant program as it will be funded through a prior cycle; reduce the funding for Windsor's PDA Planning and Implementation Staffing Assistance grant by \$85,000 as this project will receive an equivalent amount of funds through a prior cycle; a total of \$150,000 balance created by these two revisions was returned to the Regional PDA Planning Grant Program un-programmed balance.

On September 12, 2018, Attachments B-1 and B-2 were revised to program \$3,000,000 within the Freeway Performance Program to the US 101 corridor in San Mateo and Santa Clara counties; direct an additional \$6,000,000 within the Freeway Performance Program to the I-680 corridor within Contra Costa County, \$4,000,000 of which is part of an exchange agreement with Contra Costa Transportation Authority (CCTA); redirect \$15,000 within the Innovative Deployment for Enhanced Arterials (IDEA) program from IDEA Technical Assistance to VTA's IDEA grant at the Veterans Affairs Palo Alto Medical Center; redirect \$48,000 from MTC's Clipper to the BART Car Replacement/Expansion project within the Transit Priorities program to reflect program amounts previously adopted through the Transit Capital Priorities (TCP) program; revise the amount programmed to VTA's SR 85 Transit Guideway Study within Regional Strategic Initiatives to \$1,200,000 to reflect amount previously approved; redirect \$1,214,000 from Berkeley's North Shattuck Avenue Rehabilitation project to its Southside Complete Streets and Transit Improvements project within the Alameda County Program; from Sunnyvale's East Sunnyvale Area Sense of Place Improvements, redirect \$1,000,000 to Los Altos' Miramonte Ave Bicycle and Pedestrian Access Improvements and \$1,140,000 to the Safe Routes to School program balance within the Santa Clara County Program; and program \$4,500,000 available from a previous funding cycle to the following projects within Regional Strategic Initiatives: \$617,000 to Novato's Pavement Rehabilitation (for Downtown Novato SMART Station) as part of a local funding exchange, \$1,120,000 to the Transportation Authority of Marin (TAM) for the Old Redwood Highway Multi-Use Pathway project, \$763,000 for San Rafael's Grand Ave Bridge project, and \$2,000,000 to TAM for the US 101 Marin Sonoma Narrows project.

On November 28, 2018, Attachment B-1 was revised to make adjustments related to the MTC/SCVTA Funding Exchange Agreement MTC Resolution No. 4356 and to the MTC/CCTA Funding Exchange Agreement MTC Resolution No. 4357, and to program \$4,000,000 in MTC exchange funds in accordance with MTC Resolution 3989, to the following projects: \$619,000 to CCTA for Innovative Deployment for Enhanced Arterials; \$621,000 to the city of Walnut Creek for innovative Deployment for Enhanced Arterials; \$500,000 to the city of Richmond for the Richmond-San Rafael Bridge Bikeway Access; \$1,160,000 to MTC for Richmond-San Rafael Bridge Forward; and \$1,100,000 to MTC for Napa Valley Transportation Demand. On December 19, 2018, Attachments B-1 and B-2 were revised to redirect \$5,200,000 from MTC's I-880 Integrated Corridor Management (ICM) Central Segment to the I-880 ICM Northern Segment project within the Regional Active Operational Management Program; clarify the Diridon Integrated Station Area Concept Plan project within the Regional Priority Development Planning and Implementation Program to reference Santa Clara Valley Transportation Authority (VTA) as a project partner; within the Santa Clara County Program, redirect \$794,000 in unprogrammed balances to Sunnyvale's East Sunnyvale Sense of Place Improvements, clarify the remaining unprogrammed balance is discretionary, and clarify the division of funding for Santa Clara's Saratoga Creek Trail Phase 1 project between the county's Safe Routes to School program and its discretionary program.

On January 23, 2019, Attachment B-2 was revised to redirect \$15,980,000 within the San Francisco County Program from the Better Market Street project to the Central Subway project.

On February 27, 2019, Attachment B-1 was revised to change the fund source of \$3,779,849 programmed to the Golden Gate Bridge Suicide Deterrent in Surface Transportation Block Grant Program (STP) funds to federal Highway Infrastructure Program (STP Bump) funds provided in the Consolidated Appropriations Act, 2018. Of the \$3,779,849 freed up by this swap, \$1,000,000 is returned to the region's STP/CMAQ balance to help address the CMAQ shortfall as a result of the region becoming attainment for carbon monoxide (CO) and therefore receiving less CMAQ funds which are distributed based on air quality status. The remaining \$2,779,849 is held for future Commission action.

On March 27, 2019, Attachment A, Appendix A-8, Appendix A-10, and Attachment B-1 were revised to clarify provisions pertaining to the interim status report requirements for Priority Development Area (PDA) Investment & Growth Strategies; change the recipient of the Concord IDEA project from CCTA to the City of Concord and reduce the MTC Exchange funding from

\$619,000 to \$589,000; and redirect the \$30,000 in MTC Exchange funds to a new MTC-led Concord IDEA project.

On June 26, 2019, Attachment B-2 was revised to program \$822,000 in unprogrammed Safe Routes to School Program (SRTS) balances within the Contra Costa County Program to six existing projects; and to redirect \$251,000 within the San Mateo County Program from Atherton's Middlefield Road Class II Bike Lanes to its James Avenue Rehabilitation.

On July 24, 2019, Attachment A was revised to delegate authority to the Executive Director or designee to sign Letters of Understanding for the exchange of STP/CMAQ funds with other regions, within certain conditions and limitations, and to delegate to a Committee of the Commission the authority to approve exchanges beyond these conditions and limitations.

On September 25, 2019, Attachments B-1 and B-2 were revised to clarify that the \$300,000 programmed to Alameda County Transportation Commission (ACTC) within the Community Based Transportation Plan (CBTP) Updates program will be directed to its Congestion Management Agency (CMA) Planning program as part of an internal fund exchange within ACTC; redirect \$9.6 million from 511 Implementation to 511 Next Gen within the Bay Area 511 Traveler Information Program; within the Freeway Performance Program redirect \$625,000 in from MTC's SR 84 (US 101 to I-880) to the environmental phase of MTC's I-580 WB HOV Lane Extension project and change the project sponsor of the I-80/Central Ave. Interchange Improvements project from the Contra Costa Transportation Authority (CCTA) to City of Richmond; within the Innovative Deployment to Enhance Arterials (IDEA) program, clarify that LAVTA is a partner agency for the Dublin Category 2 IDEA project; within the Transportation Management Systems (TMS) program, change the name of the overall program to Connected Bay Area, redirect \$2 million from the Detection Technology Pilot project and \$1.8 million from the Performance-Based ITS Device Maintenance and Rehabilitation project to provide an additional \$3.8 million to the I-880 Communications Upgrade and Infrastructure Gap Closures project; within the Incident Management program, redirect \$1 million from MTC's I-880 Integrated Corridor Management (ICM) Central Segment to the Northern Segment; within the San Francisco County program, redirect \$3,366,000 from John Yehall Chin Elementary Safe Routes to School (SRTS) Improvement; and within the Santa Clara County program, redirect \$1 million from Los Altos' Miramonte Ave Bicycle and Pedestrian Access Improvements project to Cupertino's McClellan Rd Separated Bike Lane project, and program \$1,346,000 in

unprogrammed discretionary balances to Campbell's Harriet Ave Sidewalk project and Los Gatos Shannon Rd Complete Streets project.

On October 23, 2019, Attachment B-1 was revised to redirect \$3 million from MTC's Detection Technology Pilot project to establish the InterConnect Bay Area grant program within the Connected Bay Area program; direct \$5 million (\$4 million Solano County and \$1 million other North Bay counties) within the Housing Incentive Pool program to establish the Sub-HIP program, with specific projects to be recommended through future programming actions; and program \$1 million to BART for AB2923 Implementation from unprogrammed balances within the PDA Planning & Implementation program.

On November 20, 2019, Attachments B-1 and B-2 were revised to program \$6,023,000 in MTC exchange funds in accordance with MTC Resolution No. 3989 to 13 projects within the Priority Conservation Area (PCA) Grants program; and within the Contra Costa County program, redirect \$1,025,000 from Brentwood's Various Streets and Roads Preservation project to Pittsburg's Pavement Improvements project, redirect \$618,000 from San Pablo's Market Street Pavement Rehabilitation project to Giant Road Pavement Rehabilitation project; and revise the name of Walnut Creek's Ygnacio Valley Road Rehabilitation project to reflect the latest proposed scope of work.

On February 26, 2020, Attachments A, B-1, and B-2 were revised to program \$1 million to MTC for SR 37 corridor planning in Marin, Napa, Solano, and Sonoma Counties and \$3 million to MTC for I-80 corridor planning from the Carquinez Bridge to the San Francisco-Oakland Bay Bridge (SFOBB) Toll Plaza within the Freeway Performance Program; revise the name of the Concord Willow Pass Road Rehabilitation and Safe Routes to School project within the Contra Costa County Program to reflect the project's current scope; and clarify language within the OBAG 2 Project Selection Criteria and Programming Policy to reflect the Commission adoption of Housing Incentive Pool (HIP) program guidelines, MTC Resolution No. 4348.

On May 27, 2020, Attachment B-1 was revised to clarify the scope of MTC's Freeway Performance Program planning-only project on I-80 extends from Carquinez Bridge in Contra Costa to Fremont Street in San Francisco; change the sponsor for three projects within the Regional Priority Conservation Area (PCA) Grant program; and to redirect \$104,000 in the North Bay Priority PCA Grant program from Novato's Carmel Open Space Acquisition project to Novato's Hill Area National Recreation Area, as the former project has been cancelled.

On July 22, 2020, Attachment B-1 was revised to program \$5 million to five projects in Solano, Marin, Napa, and Sonoma Counties within the Housing Incentive Pool Pilot Program (Sub-HIP) and program \$1 million to the Napa Valley Forward Traffic Calming and Multimodal Improvements project within the Freeway Performance Program (FPP); and incorporate \$7,681,887 in federal Highway Infrastructure Program apportionment provided through the Department of Transportation Appropriations Act, 2020 to the Golden Gate Bridge Suicide Deterrent.

On September 23, 2020, Attachment B-2 was revised to redirect \$2,000,000 from Napa's Silverado Trail Five-way Intersection Improvement project to Napa Valley Transportation Authority's Vine Transit Bus Maintenance Facility within the Napa County Program, and \$1,394,000 from Fairfield's Heart of Fairfield Improvements to its Cadenasso Dr. repaving project within the Solano County Program.

On November 20, 2020, Attachment B-1 was revised to program \$1,000,000 to SFCTA for the environmental phase of the Yerba Buena Island/Treasure Island Multi-Use Pathway project within the Priority Conservation Area (PCA) Grants program, with payback from BATA at a future date; \$647,000 in MTC exchange funds in accordance with MTC Resolution No. 3989 to four projects within the Priority Conservation Area (PCA) Grants program; and to clarify the project sponsor of the Old Redwood Highway Multi-Use Pathway project as Larkspur, rather than the Transportation Authority of Marin (TAM).

On January 27, 2021, Attachments A and Attachment B-1 were revised, and Appendix A-11 was added, to incorporate additional funding into the OBAG 2 framework, including \$52.9 million in STP/CMAQ program balances made available through FY2018-FY2020 appropriations of Federal Highway Infrastructure Program (FHIP) funds, and a \$1.5 million balance redirected from the Cycle 1 STP/CMAQ Climate Initiatives program, as part of the Safe & Seamless Mobility Quick-Strike program.

On February 24, 2021, Attachment B-1 was revised to program a total of \$7.91 million in Federal Highway Infrastructure Program (FHIP) funds provided in the Consolidated Appropriations Act, 2021, and project savings from previous STP/CMAQ cycles to the Golden Gate Bridge Highway and Transportation District (GGBHTD) for shareable costs of an increase to the Golden Gate Bridge Suicide Deterrent System. Because the final FFY 2021 FHIP amount

is not yet available at the time of the Commission meeting, the final split between the two fund sources will be adjusted by staff as a technical change, with the total amount not to exceed \$7.91 million.

On April 28, 2021, Attachment B-1 was revised to change the fund source of \$13,942,852 from Federal Highway Infrastructure Program (FHIP) funds to Surface Transportation Block Grant (STP) funds for the Gate Bridge Highway and Transportation District (GGBHTD) for the Golden Gate Bridge Suicide Deterrent System project; program \$61,708,245 in STP/CMAQ funds, and \$13,942,852 in FHIP funds redirected from the GGB suicide deterrent system, to the Transportation Authority of Marin (TAM) for the US-101 Marin-Sonoma Narrows Segment B7 project as part of the SB1/RMS alternative funding plan; and program \$99,840,510 in STP/CMAQ funds to the Solano Transportation Authority (STA) for the Solano I-80 Express Lanes project as part of the SB1/RMS alternative funding plan. The programmed funding to TAM and STA serves as a loan to the project sponsors to permit the projects to move to construction while Regional Measure 3 funds are unavailable. The loaned funds shall be repaid to MTC as non-federal funds and will be subject to future OBAG programming.

On May 26, 2021, Attachment B-1 and Appendix A-11 were revised to program \$34,593,076 in Federal Highway Infrastructure Program funds made available through federal Coronavirus Response and Relief Supplemental Appropriations Act (CRRSAA) to augment the Regional Safe and Seamless Mobility Quick-Strike program framework; and to program \$7,775,000 in Priority Development Area (PDA) Planning and Implementation grants and \$87,000 in Regional PDA Supportive Studies within the Regional PDA Planning and Implementation program.

On June 23, 2021, Attachment B-1 was revised to program \$83,118,000 to various local and regional projects within the Regional Safe and Seamless Mobility Quick-Strike program; and program \$1,000,000 in project savings from previous fund cycles to VTA's Diridon Station Planning and Studies project as part of the Regional Strategic Initiatives program.

On July 28, 2021, Attachments A, B-1, and B-2 were revised to: temporarily increase the delegated authority amount the Executive Director may authorize for STP/CMAQ exchanges from \$2 million per region to \$100 million in total for federal fiscal year 2020-2021; to program \$4,667,000 to AC Transit for Bus Purchases and to reflect changes in program amounts and projects proposed for MTC regional exchange funds (in accordance with MTC Resolution No. 3989) as part of the funding arrangement for the Solano I-80 Express Lanes project; to program

\$1,750,000 within the Regional Safe and Seamless Mobility Quick-Strike program; to transit integration planning efforts in Solano, Sonoma, and East Bay Counties; redirect \$130,000 in project savings from the County of Contra Costa Local Streets and Roads Preservation project to the City of Danville's San Ramon Valley Blvd. Improvements project (in lieu of the Diablo Road Trail project which will be provided an equivalent amount of non-federal funds from CCTA) and redirect \$350,000 in project savings from the County of Contra Costa Local Streets and Roads Preservation project to the City of Pinole's Safety Improvements at Appian Way and Marlesta Rd project within the Contra Costa County program; and to cancel the \$4,655,000 El Camino Real Pedestrian Safety & Streetscape Improvements project in Palo Alto, direct \$41,428 from the cancelled project to Campbell's Harriet Avenue Sidewalk project, and leave the remaining \$4,614,572 balance unprogrammed within the Santa Clara county program.

On September 22, 2021, Attachment B-1 was revised to program \$4,191,538 to various projects within the Regional Safe & Seamless Mobility Quick-Strike program; \$184,000 in prior cycle project savings to San Mateo County's Broadmoor SRTS Pedestrian Safety and Mobility Improvements project within the Regional Strategic Investments program; and to redirect \$800,000 from MTC's Carsharing Implementation project and \$1,848,099 from the Climate Initiatives unprogrammed balance to various projects within the Mobility Hubs Pilot Program.

On November 17, 2021, Attachment B-2 was revised to redirect \$948,000 from the City of Redwood City's US-101/Woodside Rd. Class I Bikeway project to the following projects: Daly City's Southgate Avenue and School Street Safety Improvements (\$450,000) and Millbrae's Park Boulevard and Santa Teresa Way Improvements (\$347,000), leaving an unprogrammed balance of \$151,000 in the San Mateo County Program.

On December 15, 2021, Attachment B-2 was revised to program \$4,613,572 in unprogrammed balances from the Santa Clara County Program to the following projects: Campbell's PDA Enhancements (\$550,000), Mountain View's Shoreline Boulevard Pathway Improvements (\$1,996,000), and San Jose's Julian and St. James Livable Streets Couplet Conversion (\$2,067,572). In the San Mateo County Program, the project title for Millbrae's Park Blvd, San Anselmo Ave, and Santa Teresa Way Improvements was revised to clarify the project scope.

On January 26, 2022, Attachment B-1 was revised to direct \$12,000,000 in unprogrammed balances from the Freeway Performance Program to MTC's Bay Bridge Forward Preliminary Engineering project, and to revise SCTA/MTC's \$750,000 Sonoma Integration and Coordination

Implementation Planning project to reflect that these funds will be used to advance the Blue Ribbon Transit Transformational Action Plan as part of a fund swap with SCTA.

On February 23, 2022, Attachment B-2 was revised to redirect \$120,000 in project savings within the Contra Costa County Program, from El Cerrito's Carson Boulevard and Central Avenue Pavement Rehabilitation project to the El Cerrito's El Cerrito del Norte TOD Complete Streets Improvements project.

On March 23, 2022, Attachment B-1 was revised to redirect \$251,000 within the Priority Conservation Area grant program from Albany's Albany Hill Access Improvements project and \$249,000 in regional program balances to Santa Clara Valley Transportation Authority's (VTA's) Highway 17 Bicycle/Pedestrian Trail and Wildlife Overcrossing Project as part of a fund exchange agreement with the Midpeninsula Regional Open Space District; revise \$2,322,000 in Regional Active Operational Management program funds to reflect the amounts awarded to projects, technical advisory services, and project evaluations through the MTC's Connected Vehicles/Automated Vehicles program; and direct \$14,495 in unprogrammed balances within the Climate Initiatives program to the Bay Area Rapid Transit (BART) MacArthur BART Station Mobility Hub project as part of a fund source change between fund cycles, with no net change in the total amount programmed to the project.

On April 27, 2022, Attachments B-1 and B-2 were revised to program \$2,240,000 within the Freeway Performance Program for MTC's I-880 Optimized Corridor Operations project; reprogram \$1,800,000 in Safe & Seamless Mobility Quick-Strike funds from Vallejo's Bay Trail/Vine Trail Gap Closure Segment to Vallejo's Springs Road Pavement Preservation project as part of a local funding exchange; revise MTC's \$1.4 million Blue Ribbon Centralized Program Eligibility project within the Safe & Seamless Mobility Quick-Strike program to redirect \$900,000 to Clipper for Regional Transit Connection contract expenses in support of the project; rename MTC's Interconnect Bay Area Program project to Regional Communications Infrastructure Upgrade; reprogram \$2,206,000 within the Napa County Program to NVTA's Vine Trail Calistoga to St. Helena project from St. Helena's \$1,206,000 Main Street Pedestrian Improvements project and American Canyon's \$1,000,000 Green Island Road Improvements; and rename the City of Alameda's City-Wide Pavement Rehabilitation project within the Alameda County Program to Grand Street Pavement Resurfacing and Safety Improvements.

On May 25, 2022, Attachment B-2 was revised to redirect funds within the Santa Clara County Program, including \$2,449,000 from Santa Clara's San Tomas Aquino Creek Trail Underpass and \$790,000 Hetch Hetchy Trail Phase 1 projects, and \$919,000 from Palo Alto's Waverly Multi-Use Path, East Meadow Drive and Fabian Way Enhanced Bikeways project, and reprogram \$3,351,000 of these funds to Los Gatos' Creek Trail to Highway 9 Trailhead Connection and \$807,000 to Cupertino's new Stevens Creek Boulevard Class IV Bike Lanes project; redirect funds within the Alameda County Program, including \$1,662,000 from Hayward's Winton Avenue Complete Streets project and \$225,000 from Emeryville's Slurry Seal of Frontage Road, 65th Street, and Powell Street projects, and reprogram \$620,000 of these funds to ACTC's Alameda County Safe Routes to School Non-Infrastructure Program, leaving an unprogrammed balance of \$1,267,000 within the Alameda County Program.

On June 22, 2022, Attachment B-1 was revised to deprogram \$400,000 from Cupertino's VTA Cores and Corridors PDA Plan, leaving an unprogrammed balance of \$400,000 within the PDA Planning & Implementation program; program \$100,000 in regional program balances to the Capitol Corridor Joint Powers Authority's (CCJPA's) State Route 84 Ardenwood Intermodal Bus Facility project within the Regional Strategic Investments program as part of a fund exchange agreement with CCJPA; and reprogram \$1,250,000 within the Safe and Seamless Mobility Quick-Strike program to MTC's Bay Bridge Forward project's preliminary engineering phase, including \$500,000 from MTC's Blue Ribbon Centralized Program Eligibility project and \$750,000 in remaining program balance from the Blue Ribbon Transit Recovery Action Plan.

On September 28, 2022, Attachments A, A-11, and B-1 were revised to extend project obligation deadlines, and program a \$380,000 balance within the Regional Active Operational Management program and \$145,000 in prior cycle savings to MTC's Priority Conservation Area (PCA) Grant Implementation.

On October 26, 2022, Attachments B-1 and B-2 were revised to program \$9,012,406 in unprogrammed balances within the Regional Climate Initiatives program to MTC's Parking Management Program and \$1,267,000 in unprogrammed balances within the Alameda County Program to Alameda County Transportation Commission (ACTC) for Safe Routes to School (SRTS) Non-Infrastructure programs.

On November 16, 2022, Attachment B-2 was revised to reprogram \$1,657,000 within the Solano County Program from Vacaville's Vaca Valley/I-505 Roundabouts project to Solano Transportation Authority's Vacaville Jepson Parkway Phase 3 Bike Path project.

On March 22, 2023, Attachment B-1 was revised to program \$15,283,000 in unprogrammed balances to various projects within the Transit Performance Initiatives (TPI) Program; deprogram \$340,760 for San Francisco Municipal Transportation Agency's Temporary Transbay Terminal within the Mobility Hubs Pilot Program; revise MTC's I-880 Integrated Corridor Management (ICM) Central project to include San Leandro as a co-sponsor; and revise the project names of Marin County's Priority Conservation Area (PCA) Grant Program projects to Hicks Valley Road Rehabilitation.

On April 26, 2023, Attachment B-1 was revised to change the project names of Marin County's Priority Conservation Area (PCA) Grant Program projects to Wilson Hill Road Rehabilitation, program \$239,000 in unprogrammed balances within the Mobility Hubs Pilot Program to Burlingame's Caltrain Station – Burlingame Square Transit Hub project, and revise projects within the Connected Bay Area program, including deprogramming \$1,150,000 from MTC's TMC Asset Upgrade and Replacement project, deprogramming \$2,500,000 from MTC and Caltrans' I-880 Communication Upgrade and Infrastructure Gap Closures project, programming \$2,500,000 to Caltrans' Regional Communications Infrastructure Upgrade project.

On May 24, 2023, Attachments B-1 and B-2 were revised to reprogram \$150,000 within the Connected Vehicles/Automated Vehicles Regional Program from MTC's Project Evaluations to the Palo Alto Advanced Transit Passenger Management project, change the sponsor on the latter project from MTC to the Santa Clara Valley Transportation Authority (VTA), deprogram \$3,735,000 in Santa Clara County Program funds from Santa Clara's Saratoga Creek Trail Phase 1 project, and reprogram \$1,000,000 within the San Mateo County Program from San Carlos' US 101/Holly Street Bicycle and Pedestrian Overcrossing project to Pacifica's Sharp Park Priority Development Area Pedestrian Improvement project.

On June 28, 2023, Attachments B-1 and B-2 were revised to program \$5,958,000 in Regional Climate Initiatives funds to various Parking Management Program projects; and program \$2,842,000 for Los Gatos' Los Gatos Creek Trail to Highway 9 Trailhead Connection and

\$443,000 for Saratoga's Citywide Mater Plan for Bicycle and Sidewalks within the Santa Clara County Program.

On July 26, 2023, Attachments B-1 and B-2 were revised to reflect the fund source change of \$16,727,000 programmed to various projects within the Safe & Seamless Mobility Quick-Strike Program from federal Coronavirus Response and Relief Supplemental Appropriations Act (CRRSAA) funds to STP/CMAQ; deprogram \$700,000 in Safe & Seamless Mobility Quick Strike funds from San Pablo's Giant Road Cycletrack Quick Build project; and revise the project name for Solano Transportation Authority's Vacaville Jepson Parkway Phase 1B Bike Path to reflect project phasing.

On September 27, 2023, Attachment B-2 was revised to program \$450,000 in unprogrammed balances within the Santa Clara County Program to Santa Clara County's Circulation and Mobility Element.

On December 20, 2023, Attachments B-1 and B-2 were revised to reflect an additional \$46 million in program capacity for the Housing Incentive Pool (HIP) program, consisting of \$27,730,000 in STP/CMAQ and \$18,270,000 in San Francisco County transportation sales tax funds, as part of fund source changes enacted with the adoption of the 2024 Regional Transportation Improvement Program (RTIP) Guidelines; program \$71 million in HIP preliminary award amounts to fifteen jurisdictions; reprogram \$2,731,000 in County Program funds from Benicia's Park Road Improvements project to Fairfield's East Tabor Tolenas Safe Routes to School Sidewalk Gap Closure; reprogram \$500,000 in Marin County Priority Conservation Area (PCA) Program funds from the National Park Service's Fort Baker Vista Point Trail project to Sonoma-Marin Area Rail Transit's (SMART's) SMART Pathway, Great Redwood Trail to Novato segment; and reprogram \$250,000 in Solano County Program funds from Vacaville's Vaca Valley/ I-505 Roundabouts projects to the City's Bicycle/Pedestrian Trail Improvements at Fruitvale Road, Briarwood Drive, and Arlene Drive.

On February 28, 2024, Attachments B-1 and B-2 were revised to deprogram \$9,300,000 in OBAG 2 County funds from Alameda County's Meekland Avenue Corridor Improvement, Phase II and deprogram \$387,600 in OBAG 2 Mobility Hubs Pilot Program funds from San Ramon's Bishop Ranch Business Park project.

Further discussion of the project selection criteria and programming policy is contained in the memorandum to the Programming and Allocations Committee dated November 4, 2015, July 13, 2016, October 12, 2016, December 14, 2016, February 8, 2017 (action deferred to March 2017), March 8, 2017, April 12, 2017, May 10, 2017, June 14, 2017, July 12, 2017, September 13, 2017, October 11, 2017, November 8, 2017, December 13, 2017, January 10, 2018, February 14, 2018, March 7, 2018, and April 11, 2018; the Planning Committee dated April 6, 2018; the Programming and Allocations Committee dated May 9, 2018, June 13, 2018, July 11, 2018, September 12, 2018, November 14, 2018, December 12, 2018, January 9, 2019, February 13, 2019, March 6, 2019, June 12, 2019, July 10, 2019, September 4, 2019, October 9, 2019, November 13, 2019, February 12, 2020, May 13, 2020, July 8, 2020, September 9 2020, November 4, 2020, January 13, 2021, February 10, 2021, April 14, 2021, and May 12, 2021; the Planning Committee dated May 14, 2021; the Programming and Allocations Committee dated June 9, 2021, July 14, 2021; and September 8, 2021; the Planning Committee dated September 10, 2021; and the Programming and Allocations Committee dated November 10, 2021, December 8, 2021, January 12, 2022, February 9, 2022; the Operations Committee dated February 11, 2022; the Programming and Allocations Committee dated March 9, 2022, April 13, 2022, May 11, 2022, June 8, 2022, September 14, 2022, October 12, 2022, November 9, 2022, March 8, 2023, April 12, 2023, and May 10, 2023; the Planning Committee dated June 9, 2023; and the Programming and Allocations Committee dated June 14, 2023, July 12, 2023, September 13, 2023; and December 13, 2023 and February 14, 2024.

Date: November 18, 2015 W.I.: 1512 Referred By: Programming & Allocations

RE: <u>One Bay Area Grant Program Second Round (OBAG 2) Project Selection Criteria and Programming</u> <u>Policy</u>

METROPOLITAN TRANSPORTATION COMMISSION RESOLUTION NO. 4202

WHEREAS, the Metropolitan Transportation Commission (MTC) is the Regional Transportation Planning Agency (RTPA) for the San Francisco Bay Area pursuant to Government Code Section 66500 <u>et seq</u>.; and

WHEREAS, MTC is the designated Metropolitan Planning Organization (MPO) for the ninecounty San Francisco Bay Area region and is required to prepare and endorse a Transportation Improvement Program (TIP) which includes federal funds; and

WHEREAS, MTC is the designated recipient for state and federal funding assigned to the RTPA/MPO of the San Francisco Bay Area for the programming of projects; and

WHEREAS, state and federal funds assigned for RTPA/MPO programming discretion are subject to availability and must be used within prescribed funding deadlines regardless of project readiness; and

WHEREAS, MTC, in cooperation with the Association of Bay Area Governments (ABAG), the Bay Area Air Quality Management District (BAAQMD), the Bay Conservation and Development Commission (BCDC), California Department of Transportation (Caltrans), Congestion Management Agencies (CMAs), county Transportation Authorities (TAs), transit operators, counties, cities, and interested stakeholders, has developed criteria, policies and procedures to be used in the selection of projects to be funded with various funding including regional federal funds as set forth in Attachments A, B-1 and B-2 of this Resolution, incorporated herein as though set forth at length; and

WHEREAS, using the policies set forth in Attachment A of this Resolution, MTC, in cooperation with the Bay Area Partnership and interested stakeholders, will develop a program of projects to be funded with these funds for inclusion in the federal TIP, as set forth in Attachments B-1 and B-2 of this Resolution, incorporated herein as though set forth at length; and

WHEREAS the federal TIP and subsequent TIP amendments and updates are subject to public review and comment; now therefore be it

MTC Resolution 4202 Page 2

<u>RESOLVED</u> that MTC approves the "Project Selection Criteria and Programming Policy" for projects to be funded in the OBAG 2 Program as set forth in Attachments A, B-1 and B-2 of this Resolution; and be it further

<u>RESOLVED</u> that the regional discretionary funding shall be pooled and distributed on a regional basis for implementation of project selection criteria, policies, procedures and programming, consistent with the Regional Transportation Plan (RTP); and be it further

<u>RESOLVED</u> that the projects will be included in the federal TIP subject to final federal approval and requirements; and be it further

<u>RESOLVED</u> that the Executive Director or designee may make technical adjustments and other non-substantial revisions, including updates to fund sources and distributions to reflect final funding criteria and availability; and be it further

<u>RESOLVED</u> that the Executive Director or designee is authorized to revise Attachments B-1 and B-2 as necessary to reflect the programming of projects as the projects are selected, revised and included in the federal TIP; and be it further

<u>RESOLVED</u> that the Executive Director or designee shall make available a copy of this resolution, and attachments as may be required and appropriate.

METROPOLITAN TRANSPORTATION COMMISSION

Dave Cortese, Chair

The above resolution was entered into by the Metropolitan Transportation Commission at the regular meeting of the Commission held in Oakland, California, on November 18, 2015

MTC Res. No. 4202 Attachment B-1 Adopted: 11/18/15-C Revised: 07/27/16-C 10/26/16-C 12/21/16-C 03/22/17-C 05/24/17-C 06/28/17-C 07/26/17-C 09/27/17-C 10/25/17-C 12/20/17-C 01/24/18-C 02/28/18-C 03/28/18-C 04/25/18-C 05/23/18-C 06/27/18-C 07/25/18-C 09/26/18-C 11/28/18-C 12/19/18-C 02/27/19-C 03/27/19-C 06/26/19-C 09/25/19-C 10/23/19-C 11/20/19-C 02/26/20-C 05/27/20-C 07/22/20-C 11/20/20-C 01/27/21-C 02/24/21-C 04/28/21-C 05/26/21-C 06/23/21-C 07/28/21-C 09/22/21-C 01/26/22-C 03/23/22-C 04/27/22-C 06/22/22-C 09/28/22-C 10/26/22-C 03/22/3-C 04/26/23-C 05/24/23-C 06/28/23-C 07/26/23-C 12/20/23-C 02/28/24-C

OBAG 2 Regional Programs Project List

ROJECT CATEGORY AND TITLE	SPONSOR	Total STP/CMAQ	Other
BAG 2 REGIONAL PROGRAMS		\$696,968,187	\$132,976,26
REGIONAL PLANNING ACTIVITIES		40.555.000	
Regional Planning	MTC	\$9,555,000	
REGIONAL PLANNING ACTIVITIES		\$9,555,000	
PAVEMENT MANAGEMENT PROGRAM			
Pavement Management Program	MTC	\$1,500,000	
Pavement Technical Advisory Program (PTAP)	MTC	\$7,500,000	
Statewide Local Streets and Roads (LSR) Needs Assessment	MTC/Caltrans	\$250,000	
PAVEMENT MANAGEMENT PROGRAM		\$9,250,000	
PDA PLANNING & IMPLEMENTATION			
PDA Planning and Implementation			
PDA Implementation	MTC	\$2,000,000	
PDA Supportive Studies	MTC	\$587,000	
PDA Planning		4750.000	
Berkeley: San Pablo Avenue PDA Plan	MTC	\$750,000	
Oakland: MacArthur Transit Village PDA; North Oakland/Golden Gate PDA Plan	MTC	\$800,000	
Oakland: Eastmont Town Center/International Blvd; Fruitvale & Dimond; MacArthur Blv		\$800,000	
Union City: Decoto Industrial Parkway Study Area Specific Plan 2.0	MTC	\$800,000	
El Cerrito: San Pablo Avenue Specific Plan and EIR Update/Amendments	MTC	\$308,000	
Moraga: Moraga Center Specific Plan Implementation Project	MTC	\$140,000	
Richmond: Hilltop PDA Plan	MTC	\$750,000	
San Pablo: Rumrill Blvd PDA Plan	MTC	\$250,000	
Marin County: Urbanized Corridor/Marin City PDA Plan San Rafael: Downtown Precise Plan	MTC	\$300,000	
	MTC	\$500,000	
San Francisco: HUB Area EIR	MTC	\$500,000	
San Francisco: Transit Corridors Study	MTC	\$500,000	
Burlingame: Broadway Planning Area PDA Plan	MTC	\$400,000	
South San Francisco: Downtown Station Area PDA Plan Milpitas: Midtown PDA Plan	MTC MTC	\$500,000	
· · · · · · · · · · · · · · · · · · ·	MTC	\$500,000	
Palo Alto: University Ave/Downtown PDA Plan San Jose/VTA: Diridon Integrated Station Area Concept Plan	MTC	\$800,000 \$800,000	
San Jose/ VTA. Dindon integrated station Area Concept Plan San Jose: SW Expressway/Race Street Light Rail Urban Village Plans	MTC		
Santa Clara: Downtown PDA Plan	MTC	\$500,000 \$400,000	
Vacaville: Downtown Specific Plan	MTC	\$400,000	
Santa Rosa: Downtown Station Area Specific Plan Update/Amendment	MTC	\$330,000	
Unprogrammed balance	WITC	\$400,000	
Staffing Assistance		Ş 4 00,000	
Emeryville: Mitigate Regulation-Induced Displacement, Streamlined Asset Mngmt	MTC	\$180,000	
Fremont: SB743 Implementation	MTC	\$150,000	
Hayward: SB743 Implementation	MTC	\$150,000	
Oakland: ADU Initiative	MTC	\$190,000	
Oakland: Innovative Construction Initiative	MTC	\$200,000	
Concord: VMT-based Transportation Impact Standards	MTC	\$150,000	
Concord: Galindo Street Corridor Plan	MTC	\$200,000	
Lafayette: Updated Parking Ordinance and Strategies	MTC	\$150,000	
San Jose: PDA/Citywide Design Guidelines	MTC	\$200,000	
Windsor: Parking Management and Pricing	MTC	\$35,000	
Technical Assistance		<i>ç</i> 00,000	
Marin/Sonoma VMT Implementation Group	MTC	\$170,000	
Napa/Solano VMT Implementation Group	MTC	\$170,000	
Various Jurisdictions: VMT Implementation Group	MTC	\$140,000	
Emeryville: Developing the Highest and Best Use of the Public Curb	MTC	\$65,000	
Hayward: Micro Mobility/Safety Program	MTC	\$75,000	
Oakland: General Plan Framework - PDA Community Engagement Program	MTC	\$65,000	
San Leandro: BayFair TOD Infrastructure Design/Finance	MTC	\$150,000	
San Francisco: Mission-San Jose PDA Housing Feasibility Analysis	MTC	\$65,000	
San Francisco: PDA Density Bonus Program	MTC	\$65,000	
Belmont: Transportation Demand Management Program	MTC	\$65,000	
San Mateo: TDM Ordinance	MTC	\$150,000	

MTC Res. No. 4202 Attachment B-1 Adopted: 11/18/15-C Revised: 07/27/16-C 10/26/16-C 12/21/16-C 03/22/17-C 05/24/17-C 06/28/17-C 07/26/17-C 09/27/17-C 10/25/17-C 12/20/17-C 01/24/18-C 02/28/18-C 03/28/18-C 04/25/18-C 05/23/18-C 06/27/18-C 07/25/18-C 09/26/18-C 11/28/18-C 12/19/18-C 02/27/19-C 03/27/19-C 06/26/19-C 09/25/19-C 10/23/19-C 11/20/19-C 02/26/20-C 05/27/20-C 07/22/20-C 11/20/20-C 01/27/21-C 02/24/21-C 04/28/21-C 05/26/21-C 06/23/21-C 07/28/21-C 09/22/21-C 01/26/22-C 03/23/22-C 04/27/22-C 06/22/22-C 09/28/22-C 10/26/22-C 03/22/3-C 04/26/23-C 05/24/23-C 06/28/23-C 07/26/23-C 12/20/23-C 02/28/24-C

OBAG 2 Regional Programs Project List

OJECT CATEGORY AND TITLE	SPONSOR	Total STP/CMAQ	Other
AG 2 REGIONAL PROGRAMS		\$696,968,187	\$132,976,260
Santa Rosa/Sonoma County: Renewal Enterprise District	MTC	\$150,000	
San Jose: Urban Villages District Parking & Rezoning	MTC	\$120,000	
BART AB2923 Implementation	BART	\$1,000,000	
Community-Based Transportation Plan (CBTP) Updates	MTC	**** ***	
ACTC: CMA Planning (for Community-Based Transportation Plans)	MTC	\$300,000	
CCTA: Community-Based Transportation Plans	MTC	\$215,000	
TAM: Community-Based Transportation Plans	MTC	\$75,000	
NVTA: Community-Based Transportation Plans	MTC	\$75,000	
SFCTA: Community-Based Transportation Plans	MTC	\$175,000	
C/CAG: Community-Based Transportation Plans	MTC	\$120,000	
VTA: Community-Based Transportation Plans	MTC	\$300,000	
STA: Community-Based Transportation Plans	MTC	\$95,000	
SCTA: Community-Based Transportation Plans	MTC	\$110,000	
CBTP Program Evaluation	MTC	\$35,000	
PDA PLANNING & IMPLEMENTATION		\$20,000,000	
CLIMATE INITIATIVES			
Climate Initiatives			
Spare the Air & EV Program Outreach (for Electric Vehicle Programs)	BAAQMD	\$10,000,000	
Parking Management Program			
Parking Management - Balance	TBD	\$3,054,406	
BART Variable Parking Pricing Project	BART	\$1,147,000	
Demand-Based Parking Pricing/Curb Mgmt in Business Districts/Ferry Terminals	Alameda	\$742,000	
OakPark+	Oakland	\$1,500,000	
Parking Meter Program Update	Martinez	\$875,000	
Pay or Permit Parking Program Expansion	SFMTA	\$1,494,000	
Port of San Francisco-SFMTA Parking Management Pilot	Port of SF	\$200,000	
Mobility Hubs Pilot Program			
Mobility Hubs Technical Assistance	MTC	\$150,000	
BART: MacArthur BART Station	BART	\$539,084	
San Ramon: Bishop Ranch Business Park (Removed)	San Ramon	\$387,600	
Burlingame: Caltrain Station - Burlingame Square Transit Hub	Burlingame	\$739,000	
Millbrae: BART and Caltrain Station - Millbrae Transit Center	Millbrae	\$345,150	
Mountain View: Caltrain Station - Moutain View Transit Center	Moutain View	\$200,000	
Vallejo: Vallejo Ferry Terminal	Vallejo	\$200,000	
Mobility Hubs Unprogrammed Balance (Revised)	TBD	\$489,360	
Targeted Transportation Alternatives	MTC	\$325,000	
Spare the Air Youth Program - 2	MTC	\$1,417,000	
		\$23,417,000	
REGIONAL ACTIVE OPERATIONAL MANAGEMENT		, , , ,	
Active Operational Management			
AOM Implementation	MTC	\$23,737,000	
Bay Area 511 Traveler Information		+,,	
511 Next Gen	MTC	\$26,148,000	
511 Implementation	MTC	\$7,450,000	
Rideshare			
Rideshare Implementation	MTC	\$720,000	
NUESHALE IIIDIEIIEIILAUOI	MTC	\$7,280,000	
•			
Carpool Program		\$2,000,000	
Carpool Program Vanpool Program	MTC	\$2,000,000 \$674.000	
Carpool Program Vanpool Program Commuter Benefits Implementation	MTC MTC	\$674,000	
Carpool Program Vanpool Program Commuter Benefits Implementation Commuter Benefits Program	MTC MTC MTC		\$1 100 00
Carpool Program Vanpool Program Commuter Benefits Implementation Commuter Benefits Program Napa Valley Transportation Demand Strategies (Fund Exchange)	MTC MTC	\$674,000	\$1,100,0
Carpool Program Vanpool Program Commuter Benefits Implementation Commuter Benefits Program Napa Valley Transportation Demand Strategies (Fund Exchange) Bay Bridge Forward 2018	MTC MTC MTC MTC/NVTA	\$674,000 \$1,111,000	\$1,100,00
Carpool Program Vanpool Program Commuter Benefits Implementation Commuter Benefits Program Napa Valley Transportation Demand Strategies (Fund Exchange) Bay Bridge Forward 2018 Transbay Higher Capacity Bus Fleet/Increased Service Frequencies	MTC MTC MTC/NVTA AC Transit	\$674,000 \$1,111,000 \$1,200,000	\$1,100,00
Carpool Program Vanpool Program Commuter Benefits Implementation Commuter Benefits Program Napa Valley Transportation Demand Strategies (Fund Exchange) Bay Bridge Forward 2018 Transbay Higher Capacity Bus Fleet/Increased Service Frequencies Pilot Transbay Express Bus Routes	MTC MTC MTC/NVTA AC Transit AC Transit	\$674,000 \$1,111,000 \$1,200,000 \$800,000	\$1,100,00
Carpool Program Vanpool Program Commuter Benefits Implementation Commuter Benefits Program Napa Valley Transportation Demand Strategies (Fund Exchange) Bay Bridge Forward 2018 Transbay Higher Capacity Bus Fleet/Increased Service Frequencies Pilot Transbay Express Bus Routes Eastbay Commuter Parking	MTC MTC MTC/NVTA AC Transit AC Transit MTC	\$674,000 \$1,111,000 \$1,200,000 \$800,000 \$2,500,000	\$1,100,00
Carpool Program Vanpool Program Commuter Benefits Implementation Commuter Benefits Program Napa Valley Transportation Demand Strategies (Fund Exchange) Bay Bridge Forward 2018 Transbay Higher Capacity Bus Fleet/Increased Service Frequencies Pilot Transbay Express Bus Routes	MTC MTC MTC/NVTA AC Transit AC Transit	\$674,000 \$1,111,000 \$1,200,000 \$800,000	\$1,100,00

MTC Res. No. 4202 Attachment B-1 Adopted: 11/18/15-C Revised: 07/27/16-C 10/26/16-C 12/21/16-C 03/22/17-C 05/24/17-C 06/28/17-C 07/26/17-C 09/27/17-C 10/25/17-C 12/20/17-C 01/24/18-C 02/28/18-C 03/28/18-C 04/25/18-C 05/23/18-C 06/27/18-C 07/25/18-C 09/26/18-C 11/28/18-C 12/19/18-C 02/27/19-C 03/27/19-C 06/26/19-C 09/25/19-C 10/23/19-C 11/20/19-C 02/26/20-C 05/27/20-C 07/22/20-C 11/20/20-C 01/27/21-C 02/24/21-C 04/28/21-C 05/26/21-C 06/23/21-C 07/28/21-C 09/22/21-C 01/26/22-C 03/23/22-C 04/27/22-C 06/22/22-C 09/28/22-C 10/26/22-C 03/22/3-C 04/26/23-C 05/24/23-C 06/28/23-C 07/26/23-C 12/20/23-C 02/28/24-C

OBAG 2 Regional Programs Project List

DJECT CATEGORY AND TITLE	SPONSOR	Total STP/CMAQ	Other
AG 2 REGIONAL PROGRAMS		\$696,968,187	\$132,976,260
Dumbarton Forward			
SR 84 (US 101 to I-880) Dumbarton Forward	MTC	\$4,375,000	
Richmond-San Rafael Bridge Forward			4
Richmond-San Rafael Bridge Bikeway Access (Fund Exchange)	Richmond		\$500,000
Richmond-San Rafael Bridge Forward (Fund Exchange)	MTC		\$1,160,000
Freeway Performance Program			
FPP: I-880 (I-80 to I-280)	MTC	\$3,000,000	
FPP: I-880 Optimized Corridor Operations	MTC	\$2,240,000	
FPP: I-580 WB HOV Lane Extension (SR 24 to I-80/SFOBB approach) PL & ENV Only	MTC	\$625,000	
FPP: I-80 (Carquinez Bridge to Fremont St., SF) PL only	MTC	\$3,000,000	
FPP: CC I-680 NB HOV/Express Lanes (Ala Co. to Sol Co.)	MTC	\$10,000,000	
FPP: I-80 Central Ave Interchange Improvements	Richmond	\$2,000,000	
FPP: SR 37 (US 101 to I-80) PL only	MTC	\$1,000,000	
FPP: Napa Valley Forward Traffic Calming & Multimodal Imps.	MTC	\$1,000,000	
FPP: US 101 (SR 85 to San Francisco Co. Line)	MTC	\$3,000,000	
FPP: SCTA US 101/Marin Sonoma Narrows (MSN) B2 Phase 2	SCTA	\$1,000,000	
Program for Arterial System Synchronization (PASS)	MTC	\$5,000,000	
Innovative Deployments for Enhanced Arterials (IDEA)			
IDEA Technical Assistance	MTC	\$1,532,000	
IDEA Category 1		40.000.000	
AC Transit: Dumbarton Express Route (SR84)	MTC	\$2,300,000	
Alameda: Webster & Posey Tubes (SR 260), Park St	MTC MTC	\$276,000 \$302,000	
Hayward: Various Locations Oakland: Bancroft Ave	MTC	\$302,000	
Pleasanton: Various Locations	MTC	\$290,000	
Union City: Union City Blvd & Decoto Rd	MTC	\$710,000	
San Ramon: Bollinger Canyon Rd & Crow Canyon Rd	MTC	\$563,000	
San Rafael: Downtown San Rafael	MTC	\$830,000	
South San Francisco: Various Locations	MTC	\$532,000	
San Jose: Citywide	MTC	\$1,400,000	
IDEA Category 2		·	
LAVTA/Dublin: Citywide	MTC	\$385,000	
Emeryville: Powell, Shellmound, Christie & 40th St	MTC	\$785,000	
Concord: Concord Blvd, Clayton Rd & Willow Pass Rd (Fund Exchange)	MTC		\$589,000
MTC Concord Blvd, Clayton Rd & Willow Pass Rd (Fund Exchange)	MTC		\$30,000
Walnut Creek: Various locations (Fund Exchange)	MTC		\$621,000
Los Gatos: Los Gatos Blvd	MTC	\$700,000	
VTA: Veterans Admin. Palo Alto Medical Center	VTA	\$845,000	
Connected Vehicles/Automated Vehicles (CAV)	MTC	\$178,000	
VTA: Palo Alto Advanced Transit Passenger Management	VTA	\$976,000	
SFCTA/TIMMA: Treasure Island Automated Shuttle Pilot	MTC	\$828,000	
Technical Advisory Services	MTC	\$268,000	
Project Evaluations	MTC	\$250,000	
Shared Use Mobility	MTC	\$2,500,000	
Connected Bay Area			
TMS Implementation	MTC	\$2,910,000	
I-880 Communication Upgrade and Infrastructure Gap Closures	MTC/Caltrans	\$9,440,000	
Regional Communications Infrastructure Upgrade - MTC	MTC	\$4,150,000	
Regional Communications Infrastructure Upgrade - Caltrans	Caltrans	\$2,500,000	
Incident Management	Culturis	\$2,500,000	
Incident Management Implementation	MTC	\$4,160,000	
I-880 ICM Northern	MTC	\$6,200,000	
I-880 ICM Central	MTC/San Leandro	\$2,640,000	
EGIONAL ACTIVE OPERATIONAL MANAGEMENT	in cysur ceanaro	\$172,620,000	\$4,000,000
		9172,020,000	÷+,000,000
RANSIT PRIORITIES			
BART Car Replacement/Expansion	BART	\$99,800,000	
GGB Suicide Deterrent (for BART Car Replacement/Expansion)	GGBH&TD	\$9,760,668	\$30,239,332
Clipper	MTC	\$34,200,000	

Transit Performance Initiative

MTC Res. No. 4202 Attachment B-1 Adopted: 11/18/15-C Revised: 07/27/16-C 10/26/16-C 12/21/16-C 03/22/17-C 05/24/17-C 06/28/17-C 07/26/17-C 09/27/17-C 10/25/17-C 12/20/17-C 01/24/18-C 02/28/18-C 03/28/18-C 04/25/18-C 05/23/18-C 06/27/18-C 07/25/18-C 09/26/18-C 11/28/18-C 12/19/18-C 02/27/19-C 03/27/19-C 06/26/19-C 09/25/19-C 10/23/19-C 11/20/19-C 02/26/20-C 05/27/20-C 07/22/20-C 11/20/20-C 01/27/21-C 02/24/21-C 04/28/21-C 05/26/21-C 06/23/21-C 07/28/21-C 09/22/21-C 01/26/22-C 03/23/22-C 04/27/22-C 06/22/22-C 09/28/22-C 10/26/22-C 03/22/3-C 04/26/23-C 05/24/23-C 06/28/23-C 07/26/23-C 12/20/23-C 02/28/24-C

OBAG 2 Regional Programs Project List

OJECT CATEGORY AND TITLE	SPONSOR	Total STP/CMAQ	Other
AG 2 REGIONAL PROGRAMS		\$696,968,187	\$132,976,260
Foothill Corridor Planning Study	AC Transit	\$1,500,000	
MacDonald Avenue Transit Signal Priority - Phase 1	AC Transit	\$2,237,000	
Transit Corridors Study	CCCTA	\$400,000	
Marin County Hwy 101 Part-Time Transit Lane	MCTD/TAM	\$1,107,000	
Napa Valley Transit Safety and Efficiency Improvements	NVTA	\$1,060,000	
29 Sunset Improvements - Phase 2	SFMTA	\$2,959,000	
Muni Forward Five-Minute Network Corridor Planning Program	SFMTA	\$3,038,000	
Third Street Dynamic Traffic Signal Optimization	SFMTA	\$2,000,000	
El Camino Real Mid-County Transit and Multimodal Corridor Plan	SMCTA	\$407,000	
Monterey Road Transit Lane	VTA	\$575,000	420 220 220
RANSIT PRIORITIES		\$159,043,668	\$30,239,332
PRIORITY CONSERVATION AREA (PCA) Regional Peninsula, Southern and Eastern Counties PCA Grant Program			
Bay Area GreenPrint: PCA Functionality Imps	MTC/GreenInfo Networ	·	\$30,000
PCA Grant Implementation	MTC/Coastal Conserva	\$525,000	\$500,000
•		\$323,000	\$300,000
Alameda County: Niles Canyon Trail, Phase 1	Alameda County Livermore		
Livermore: Arroyo Road Trail WOEIP/Urban Biofilter: Adapt Oakland Urban Greening in West Oakland			\$400,000
EBRPD: Bay Trail at Point Molate (RSR Bridge to Point Molate Beach Park)	WOEIP/Urban Biofilte EBRPD		\$300,000
			\$1,000,000
JMLT: Pacheco Marsh/Lower Walnut Creek Restoration and Public Access	John Muir Land Trust SFCTA	¢1 000 000	\$950,000
SFCTA: Yerba Buena Island Multi-Use Pathway (PE/ENV) San Francisco: McLaren Park and Neighborhood Connections Plan	SFCTA SF Recreation and Par	\$1,000,000	¢104.00
-			\$194,000
San Francisco/Coastal Conservancy: Twin Peaks Trail Improvement	SF Rec and Park/Conse		\$74,000
GGNPC/NPS: Rancho Corral de Tierra Unit Management Plan Engagement	National Parks Service		\$200,00
SMCHD: Pillar Point Public Access Improvements	San Mateo Co. Harbor		\$298,00
Menlo Park: Bedwell Bayfront Park Entrance Improvements	Menlo Park		\$520,00
San Mateo Co.: Colma Creek Adaptation Study (Colma Creek Connector)	San Mateo Co.		\$110,000
San Mateo Co.: San Bruno Mtn. Habitat Conservation Plan Grazing Pilot	San Mateo Co.		\$137,900
South San Francisco: Sign Hill Conservation and Trail Master Plan	South San Francisco		\$135,100
Point Blue: Pajaro River Watershed: Habitat Restoration and Climate Resilient Imps.	Point Blue Conservation		\$379,000
SCVOSA: Coyote Ridge Open Space Preserve Public Access, Phase 1	Point Blue Conservation		\$400,000
SCVOSA: Tilton Ranch Acquisition	Santa Clara Valley Ope		\$1,000,000
VTA: SR17 Bicycle/Ped Trail & Wildlife Overcrossing (Fund Exchange)	VTA	\$251,000	
North Bay PCA Grant Program	Mada Carat	¢212.000	
Marin Co: Wilson Hill Road Rehab. (for Corte Madera: Paradise Dr MUP)	Marin County	\$312,000	
Marin Co: Wilson Hill Road Rehab	Marin County	\$869,000	
Novato: Nave Dr/Bell Marin Keys Rehabilitation (for Hill Recreation Area Imps.)	Novato	\$104,000	
Novato: Vineyard Rd Improvements (for Hill Recreation Area Imps.)	Novato	\$265,000	
SMART Pathway: Great Redwood Trail – Novato	SMART	\$500,000	
NVTA: Vine Trail - St. Helena to Calistoga	NVTA	\$711,000	
Napa: Vine Trail - Soscol Ave Corridor	Napa	\$650,000	
Napa County: Silverado Trail Rehabilitation - Phase L	Napa County	\$689,000	
Solano County: Suisun Valley Farm-to-Market - Phase 3 Bike Imps	Solano County	\$2,050,000	
Sonoma County: Crocker Bridge Bike/Pedestrian Bridge	Sonoma County	\$1,280,000	
Sonoma County: Joe Rodota Trail Bridge Replacement	Sonoma County	\$770,000	
RIORITY CONSERVATION AREA (PCA)		\$9,976,000	\$6,949,000
AY AREA HOUSING INITIATIVES Bay Area Preservation Pilot (BAPP)	MTC		\$10,000,000
	IVITC		\$10,000,000
Housing Incentive Pool (HIP)		¢19 172 000	¢19 270 000
HIP Rank 1 - San Francisco: MTC Project Selection Pending	TBD	\$18,172,000	\$18,270,00
HIP Rank 2 - Oakland: MTC Project Selection Pending	TBD	\$10,120,000	
HIP Rank 3 - Fremont: MTC Project Selection Pending	TBD	\$4,168,000	
HIP Rank 4 - San Jose: MTC Project Selection Pending	TBD	\$3,716,000	
HIP Rank 5 - Richmond: MTC Project Selection Pending	TBD	\$2,491,000	
HIP Rank 6 - Sunnyvale: MTC Project Selection Pending	TBD	\$1,867,000	
HIP Rank 7 - Mountain View: MTC Project Selection Pending HIP Rank 8 - Santa Clara: MTC Project Selection Pending	TBD TBD	\$1,796,000 \$1,784,000	

MTC Res. No. 4202 Attachment B-1 Adopted: 11/18/15-C Revised: 07/27/16-C 10/26/16-C 12/21/16-C 03/22/17-C 05/24/17-C 06/28/17-C 07/26/17-C 09/27/17-C 10/25/17-C 12/20/17-C 01/24/18-C 02/28/18-C 03/28/18-C 04/25/18-C 05/23/18-C 06/27/18-C 07/25/18-C 09/26/18-C 11/28/18-C 12/19/18-C 02/27/19-C 03/27/19-C 06/26/19-C 09/25/19-C 10/23/19-C 11/20/19-C 02/26/20-C 05/27/20-C 07/22/20-C 11/20/20-C 01/27/21-C 02/24/21-C 04/28/21-C 05/26/21-C 06/23/21-C 07/28/21-C 09/22/21-C 01/26/22-C 03/23/22-C 04/27/22-C 06/22/22-C 09/28/22-C 10/26/22-C 03/22/23-C 04/26/23-C 05/24/23-C 06/28/23-C 07/26/23-C 12/20/23-C 02/28/24-C

OBAG 2 Regional Programs Project List

PROJECT CATEGORY AND TITLE	SPONSOR	Total STP/CMAQ	Other
OBAG 2 REGIONAL PROGRAMS		\$696,968,187	\$132,976,260
HIP Rank 9 - Berkeley: MTC Project Selection Pending	TBD	\$1,611,000	
HIP Rank 10 - American Canyon: MTC Project Selection Pending	TBD	\$1,356,000	
HIP Rank 11 - Redwood City: MTC Project Selection Pending	TBD	\$1,344,000	
HIP Rank 12 - Daly City: MTC Project Selection Pending	TBD	\$1,326,000	
HIP Rank 13 - Santa Rosa: MTC Project Selection Pending	TBD	\$1,314,000	
HIP Rank 14 - San Mateo: MTC Project Selection Pending	TBD	\$975,000	
HIP Rank 15 - Pleasanton: MTC Project Selection Pending	TBD	\$690,000	
Sub-HIP Pilot Program			
Fairfield: Pavement Preservation/Rehabilitation (for One Lake Apts. Linear Park Trail)	Fairfield	\$2,100,000	
Vacaville: Pavement Preservation/Rehabilitation (for Allison PDA Affordable Housing)	Vacaville	\$1,900,000	
Marin County: Marin City Pedestrian Crossing Imps.	Marin County	\$300,000	
NVTA: Imola Park and Ride	NVTA	\$300,000	
Santa Rosa: Downtown Multi-modal and Fiber Improvements	Santa Rosa	\$400,000	
8. BAY AREA HOUSING INITIATIVES		\$57,730,000	\$28,270,000
9. SAFE & SEAMLESS MOBILITY QUICK-STRIKE			
County & Local			
Alameda			
CTA planning & programming (for Youth and Adult Bicycle Promotion & Education)	ACTC	\$160,000	
Alameda County Safe Routes to Schools	ACTC	\$1,500,000	
CTA planning & programming	ACTC	\$354,000	
AC Transit Tempo Quick Build Transit Lane Delineation	AC Transit	\$300,000	
AC Transit Quick Builds Transit Lanes	AC Transit	\$954,000	
Anita Avenue Safe and Accessible Route to School and Transit	Alameda County	\$2,000,000	
BART Fare Collection Equipment (for Oakland East Bay Greenway Segment II)	BART/Oakland	\$2,000,000	\$1,000,000
Fremont Boulevard/Walnut Avenue Protected Intersection	Fremont	\$1,271,000	\$1,000,000
Fremont Boulevard/Grimmer Boulevard Protected Intersection	Fremont LAVTA	\$1,415,000	ć2 000 000
LAVTA Passenger Facilities Enhancements			\$2,000,000
Oakland 14th Street Complete Streets Contra Costa	Oakland		\$1,000,000
	ССТА	¢2.42.000	
CTA planning & programming		\$242,000	¢1.025.000
BART Fare Collection Equipment (for Lafayette Town Center Pathway and BART Bike Stati			\$1,825,000
BART Fare Collection Equipment (for Bicycle, Pedestrian, and ADA Imps. at Pittsburg/Bay		¢2.464.000	\$1,510,000
East Downtown Concord PDA Access & Safe Routes to Transit	Concord	\$2,164,000	
Richmond 13th Street Complete Streets	Richmond	\$2,821,000	
Marin		** ** ***	
CTA planning & programming	TAM	\$141,000	
Marin County Bus Stop Improvements	Marin Transit	\$1,200,000	
SMART Pathway - San Rafael McInnis Pkwy to Smith Ranch Road	SMART	\$1,858,000	
Napa		4	
CTA planning & programming	NVTA	\$162,000	
Napa Valley Safe Routes to School	NVTA	\$100,000	
Napa Valley Forward: SR 29/Rutherford & Oakville Roundabouts	MTC	\$1,000,000	
San Francisco			
CTA planning & programming	SFCTA	\$180,000	
Downtown San Francisco Congestion Pricing Study	SFCTA	\$200,000	
Embarcadero Station Platform Elevator Capacity & Redundancy	BART	\$3,144,302	
San Francisco Folsom Streetscape	SFMTA		\$5,000,000
Safe Routes to School Non-Infrastructure Program	SFMTA	\$2,100,000	
San Mateo			
CTA planning & programming	C/CAG	\$183,000	
Planning and Programming of safe and seamless mobility	C/CAG	\$200,000	
Burlingame City-Wide Pedestrian Safe Routes and Mobility Imps	Burlingame	\$200,000	
San Bruno Transit Corridor Pedestrian Connection Phase 4	San Bruno	\$385,000	
Broadmoor SRTS Pedestrian Safety & Mobility Imps	San Mateo County	\$1,419,000	
El Camino Real Grand Boulevard Initiative Phase III	South San Francisco	\$2,120,000	
East of 101 Transit Expansion Project	South San Francisco	\$49,924	\$430,076
Santa Clara		÷ .5,5±1	+ .00,070
CTA planning & programming	VTA	\$419,000	
Freenon, 0 ~ k. 40. 40. 40. 40. 40. 40. 40. 40. 40. 40		+12,000	

MTC Res. No. 4202 Attachment B-1 Adopted: 11/18/15-C Revised: 07/27/16-C 10/26/16-C 12/21/16-C 03/22/17-C 05/24/17-C 06/28/17-C 07/26/17-C 09/27/17-C 10/25/17-C 12/20/17-C 01/24/18-C 02/28/18-C 03/28/18-C 04/25/18-C 05/23/18-C 06/27/18-C 07/25/18-C 09/26/18-C 11/28/18-C 12/19/18-C 02/27/19-C 03/27/19-C 06/26/19-C 09/25/19-C 10/23/19-C 11/20/19-C 02/26/20-C 05/27/20-C 07/22/20-C 11/20/20-C 01/27/21-C 02/24/21-C 04/28/21-C 05/26/21-C 06/23/21-C 07/28/21-C 09/22/21-C 01/26/22-C 03/23/22-C 04/27/22-C 06/22/22-C 09/28/22-C 10/26/22-C 03/22/23-C 04/26/23-C 05/24/23-C 06/28/23-C 07/26/23-C 12/20/23-C 02/28/24-C

OBAG 2 Regional Programs Project List

PROJECT CATEGORY AND TITLE	SPONSOR	Total STP/CMAQ	Other
OBAG 2 REGIONAL PROGRAMS		\$696,968,187	\$132,976,260
Evaluating on-demand shuttle strategies for improved transit access	VTA	\$200,000	
VTA Electronic Locker Upgrade and Replacement	VTA	\$1,987,000	
Mountain View Stierlin Road Bicycle and Pedestrian Improvements	Mountain View	\$4,007,000	
San Jose Julian Street & McKee Road Vision Zero Complete Streets	San Jose	\$705,000	
San Jose Bascom Avenue Protected Bike Lanes & Complete Street	San Jose	\$690,000	44 005 000
En Movimiento Quick Build Network for East San Jose	San Jose	44.005.000	\$1,325,000
San Jose - Downtown Bikeways	San Jose	\$4,025,000	
Saratoga Blue Hills Elementary Pedestrian Crossing at UPRR	Saratoga	\$1,800,000	¢4,000,000
Sunnyvale Bicycle, Pedestrian and SRTS Safety Improvements	Sunnyvale		\$1,900,000
Solano	CT A	¢110.000	
CTA planning & programming	STA	\$110,000	
STA Mobility Planning	STA STA	\$200,000	
Solano Safe Routes to School Non-Infrastructure Program	-	\$600,000	
Fairfield/Vacaville Hannigan Station Capacity Improvements	Fairfield	\$1,900,000	
Vallejo Springs Rd Pavement Preservation	Vallejo	\$1,800,000	
Sonoma	CCTA	6125.000	
CTA planning & programming	SCTA	\$135,000	
Countywide Active Transportation Plan	SCTA Cototi	\$200,000	¢4.000.000
Cotati Downtown- Civic Center Connectivity and Safety Improvements	Cotati	\$242,000	\$1,008,000
Healdsburg Bike Share	Healdsburg	\$250,000	
Rohnert Park Pedestrian and Bicycle Safety Improvements	Rohnert Park	\$522,000	40.00 000
Santa Rosa Transit Mall Roadbed Rehabilitation	Santa Rosa		\$868,000
Sebastopol SR 116 and Bodega Ave Pedestrian Access and Mobility Enhancements	Sebastopol	\$476,000	
SMART Pathway - Petaluma Payran to Lakeville	SMART	\$806,000	
Regional & Corridor			
Regional Planning			
FasTrak START Pilot Evaluation Study	MTC	\$900,000	
Diridon Station Planning & Studies	MTC	\$1,000,000	
Regional and Corridor			
Bay Bridge Forward: I-580 WB HOV Lane Extension	MTC/ACTC	\$7,000,000	
Napa Valley Forward: SR 29/Rutherford & Oakville Roundabouts	MTC	\$6,000,000	
Redwood City Roosevelt Avenue Quick-Build	Redwood City	\$755,000	
Transit Recovery Blue Ribbon Task Force			
East Bay Integration and Coordination Implementation Planning	CCTA	\$500,000	
Solano Integration and Coordination Implementation Planning	STA	\$500,000	
Accessibility: Clipper for Centralized Program Eligibility Verification	MTC	\$900,000	
Bay Bridge Forward: Preliminary Engineering	MTC	\$1,250,000	
Customer Information: Mapping & Wayfinding	MTC	\$2,791,538	
Unprogrammed Balance	TBD	\$700,000	
9. SAFE & SEAMLESS MOBILITY QUICK-STRIKE		\$71,193,764	\$17,866,076
10. REGIONAL STRATEGIC INVESTMENTS (RSI)			
AC Transit Bus Purchase (for Solano I-80 Express Lanes)	AC Transit	\$4,667,000	
SR 84 Ardenwood Intermodal Bus Facility PA&ED (Fund Exchange)	CCJPA	\$100,000	
CC I-680 NB HOV/Express Lanes Ala Co to Sol Co (Fund Exchange)	CCTA/MTC	\$4,000,000	
GGB Suicide Deterrent System	GGBHTD	\$7,910,000	
Pavement Rehab (for Downtown Novato SMART Station)	Novato	\$617,000	
Old Redwood Highway Multi-Use Pathway	Larkspur	\$1,120,000	
Grand Ave Bridge	San Rafael	\$763,000	
Grand Ave Bike/Ped Imps (for SMART 2nd to Andersen Pathway)	San Rafael	\$1,000,000	
US 101 Marin-Sonoma Narrows	TAM	\$2,000,000	
US 101 Marin-Sonoma Narrows (MSN) B7 (Loan for RM3)	ТАМ	\$61,708,245	\$13,942,852
			JTJ,J42,0JZ
Diridon Station Planning & Studies	MTC	\$1,000,000	
VTA: Highway 17 Bicycle/Pedestrian Trail and Wildlife Overcrossing (Fund Exch.)	VTA	\$249,000	
Broadmoor SRTS Pedestrian Safety & Mobility Imps	San Mateo County	\$184,000	
I-80 Express Lanes in Solano County (Loan for RM3)	STA	\$63,464,510	\$3,255,000
I-80 Express Lanes in Solano County (Toll System)	BAIFA		\$28,454,000
US 101/Marin Sonoma Narrows (MSN) B2 Phase 2 (Fund Exchange)	SCTA	\$15,400,000	
US 101/Marin Sonoma Narrows (MSN) B2 Phase 2 (Fund Exchange)	SCTA	\$15,400,000	

MTC Res. No. 4202 Attachment B-1 Adopted: 11/18/15-C Revised: 07/27/16-C 10/26/16-C 12/21/16-C 03/22/17-C 05/24/17-C 06/28/17-C 07/26/17-C 09/27/17-C 10/25/17-C 12/20/17-C 01/24/18-C 02/28/18-C 03/28/18-C 04/25/18-C 05/23/18-C 06/27/18-C 07/25/18-C 09/26/18-C 11/28/18-C 12/19/18-C 02/27/19-C 03/27/19-C 06/26/19-C 09/25/19-C 10/23/19-C 11/20/19-C 02/26/20-C 05/27/20-C 07/22/20-C 11/20/20-C 01/27/21-C 02/24/21-C 04/28/21-C 05/26/21-C 06/23/21-C 07/28/21-C 09/22/21-C 01/26/22-C 03/23/22-C 04/27/22-C 06/22/22-C 09/28/22-C 10/26/22-C 03/22/3-C 04/26/23-C 05/24/23-C 06/28/23-C 07/26/23-C 12/20/23-C 02/28/24-C

OBAG 2 Regional Programs Project List

PROJECT CATEGORY AND TITLE	SPONSOR	Total STP/CMAQ	Other
OBAG 2 REGIONAL PROGRAMS		\$696,968,187	\$132,976,260
10. REGIONAL STRATEGIC INVESTMENTS (RSI)		\$164,182,755	\$45,651,852
OBAG 2 REGIONAL PROGRAMS	ΤΟΤΑ	L: \$696,968,187	\$132,976,260

J:\SECTION\ALLSTAFF\Resolution\TEMP-RES\MTC\RES-4202_ongoing_OBAG2\[tmp-RES-4202_Attachment-B-1_Feb.xlsx]Feb 2024

MTC Res. No. 4202 Attachment B-2 Adopted: 11/18/15-C Revised: 07/27/16-C 12/21/16-C 04/26/17-C 06/28/17-C 11/15/17-C 12/20/17-C 02/28/18-C 05/23/18-C 06/27/18-C 09/26/18-C 12/19/18-C 01/23/19-C 06/26/19-C 09/25/19-C 11/20/19-C 02/26/20-C 09/23/20-C 07/28/21-C 11/17/21-C 12/15/21-C 02/23/22-C 04/27/22-C 05/25/22-C 10/28/22-C 11/16/22-C 05/24/23-C 06/28/23-C 07/26/23-C 09/27/23-C 12/20/23-C 02/28/24-C

PROJECT CATEGORY AND TITLESPONSORSTP/CMAQOtherOBAG 2 COUNTY PROGRAMS\$376,212,000ALAMEDA COUNTYCMA Planning ActivitiesPlanning ActivitiesPlanning ActivitiesPlanning Activities - SupplementalActorFederal Aid Secondary (FAS)Alameda County: Various Streets & Roads PreservationAlameda County: Various Streets & Roads PreservationAlameda County: Various Streets & Roads PreservationAlameda County SRTS Non-Infrastructure ProgramACTC: Alameda County SRTS Non-Infrastructure ProgramACTC: SRTS Non-Infrastructure Program - SupplementalACTC: SRTS Non-Infrastructure Program - SupplementalACTC: SRTS Non-Infrastructure Program - OBAG 3ACTC: SRTS Non-Infrastructure Program - OBAG 3ACTC CAlameda: Central Ave Complete StreetAlamedaAlameda County: Various Streets and Roads PreservationAlameda County: Various Streets Aransit ImprovementsAlbanySato,000Permont: Complete StreetHaywardSi,651,000Fremont: Complete StreetHaywardSi,650,000Fremont: Complete StreetHaywardSi,650,000Fremont: Complete StreetHayward
ALAMEDA COUNTYCMA Planning ActivitiesPlanning Activities BaseACTC\$5,489,000Planning Activities - SupplementalACTC\$2,800,000Federal Aid Secondary (FAS)Alameda County: Various Streets & Roads PreservationAlameda CountyAlameda County: Various Streets & Roads PreservationAlameda County\$1,779,000Safe Routes To School (SRTS)
CMA Planning ActivitiesPlanning Activities BaseACTC\$5,489,000Planning Activities - SupplementalACTC\$2,800,000Federal Aid Secondary (FAS)Alameda County: Various Streets & Roads PreservationAlameda County\$1,779,000Safe Routes To School (SRTS)ACTC: Alameda County STS Non-Infrastructure ProgramACTC\$5,340,000County ProgramACTC\$2,579,000ACTC: SRTS Non-Infrastructure Program - SupplementalACTC\$1,267,000ACTC: SRTS Non-Infrastructure Program - OBAG 3ACTC\$1,267,000ACTC: SRTS Non-Infrastructure Program - OBAG 3ACTC\$1,267,000Alameda: Central Ave Complete StreetAlameda\$3,487,000Alameda: Central Ave Complete StreetAlameda\$5,018,000Alameda County: Various Streets and Roads PreservationAlameda County\$2,171,000Alameda County: Various Streets and Roads PreservationAlameda County\$2,2171,000Alameda County: Various Streets and Roads PreservationAlameda County\$2,200,000Alameda County: Various Streets and Roads PreservationAlameda County\$2,171,000Albany: San Pablo Ave and Buchanan St Pedestrian ImprovementsAlbany\$340,000Dublin: Dublin Bly RehabilitationDublin\$661,000Fremont: Complete StreetsAransit ImprovementsBerkeleySa,35,000Dublin:\$661,000Fremont: Various Streets and Roads RehabilitationFremont\$2,769,000Hayward: Main St Complete StreetHayward\$88,000Livermore: An
Planning Activities BaseACTC\$5,489,000Planning Activities - SupplementalACTC\$2,800,000Federal Aid Secondary (FAS)
Planning Activities - SupplementalACTC\$2,800,000Federal Aid Secondary (FAS)Alameda County: Various Streets & Roads PreservationAlameda County\$1,779,000Safe Routes To School (SRTS)ACTC: Alameda County SRTS Non-Infrastructure ProgramACTC\$5,340,000County ProgramACTC: SRTS Non-Infrastructure Program - SupplementalACTC\$2,579,000ACTC: SRTS Non-Infrastructure Program - SupplementalACTC\$1,267,000ACTC: SRTS Non-Infrastructure Program - OBAG 3ACTC\$1,267,000Alameda: Central Ave Complete StreetAlameda\$3,487,000Alameda: Grand St Pavement Resurfacing & Safety ImprovementsAlameda\$2,579,000Alameda County: Meekland Ave Corridor Improvement, Phase II (Revised)Alameda County\$9,300,000Alameda County: Various Streets and Roads PreservationAlameda County\$2,171,000Alameda County: Various Streets and Roads PreservationAlameda County\$2,2171,000Albany: San Pablo Ave and Buchanan St Pedestrian ImprovementsAlbany\$340,000Berkeley: Southside Complete Streets & Transit ImprovementsBerkeley\$8,335,000Dublin: Dublin Blvd RehabilitationDublin\$661,000Fremont: Complete Streets Upgrade of Relinquished SR 84 in Centerville PDAFremont\$2,760,000Hayward: Main St Complete StreetHayward\$1,675,000Hayward: Winton Ave Complete StreetHayward\$1,675,000Hayward: Winton Ave Complete StreetHayward\$1,675,000Hayward: Winton Ave Complete StreetHayward\$2,760,000
Federal Aid Secondary (FAS)Alameda County: Various Streets & Roads PreservationAlameda County\$1,779,000Safe Routes To School (SRTS)ACTC: Alameda County SRTS Non-Infrastructure ProgramACTC\$5,340,000County ProgramACTC: SRTS Non-Infrastructure Program - SupplementalACTC\$2,579,000ACTC: SRTS Non-Infrastructure Program - OBAG 3ACTC\$1,267,000Alameda: Central Ave Complete StreetAlameda\$3,487,000Alameda: Grand St Pavement Resurfacing & Safety ImprovementsAlameda\$827,000Alameda County: Meekland Ave Corridor Improvement, Phase II (Revised)Alameda County\$9,300,000Alameda County: Weekland Ave Corridor ImprovementsAlameda County\$9,300,000Alameda County: Various Streets and Roads PreservationAlameda County\$2,171,000Alameda County: Streets and Roads PreservationAlameda County\$2,171,000Alameda County: Various Streets and Roads PreservationAlameda County\$2,171,000Alameda County: Southaide Complete Streets & Transit ImprovementsAlameda County\$340,000Berkeley: Southside Complete Streets & Transit ImprovementsBerkeley\$8,335,000Dublin: Dublin Blvd RehabilitationDublin\$661,000Fremont: Complete Streets Upgrade of Relinquished SR 84 in Centerville PDAFremont\$2,760,000Hayward: Main St Complete StreetHayward\$1,675,000Hayward: Winton Ave Complete StreetHayward\$1,675,000Hayward: Winton Ave Complete StreetHayward\$1,675,000
Alameda County: Various Streets & Roads PreservationAlameda County\$1,779,000Safe Routes To School (SRTS)*********************************
Safe Routes To School (SRTS)ACTC: Alameda County SRTS Non-Infrastructure ProgramACTC\$5,340,000County ProgramACTC: SRTS Non-Infrastructure Program - SupplementalACTC\$2,579,000ACTC: SRTS Non-Infrastructure Program - OBAG 3ACTC\$1,267,000Alameda: Central Ave Complete StreetAlameda\$3,487,000Alameda: Grand St Pavement Resurfacing & Safety ImprovementsAlameda\$827,000Alameda: Clement Ave Complete StreetAlameda\$5,018,000Alameda County: Weekland Ave Corridor Improvement, Phase II (Revised)Alameda County\$9,300,000Alameda County: Various Streets and Roads PreservationAlameda County\$2,171,000Albany: San Pablo Ave and Buchanan St Pedestrian ImprovementsAlbany\$340,000Berkeley: Southside Complete Streets & Transit ImprovementsBerkeley\$8,335,000Dublin: Dublin Blvd RehabilitationFremont\$7,695,000Fremont: Complete Streets upgrade of Relinquished SR 84 in Centerville PDAFremont\$2,760,000Hayward: Main St Complete StreetHayward\$1,675,000Hayward: Winton Ave Complete StreetHayward\$88,000Livermore: Annual Pavement PreservationLivermore\$1,382,000MTC: 1-580 Corridor StudyMTC\$200,000Newark: Thornton Ave Pavement RehabilitationNewark\$592,000Oakland: Lakeside Family StreetsOakland\$4,792,000
ACTC: Alameda County SRTS Non-Infrastructure ProgramACTC\$5,340,000County ProgramACTC: SRTS Non-Infrastructure Program - SupplementalACTC\$2,579,000ACTC: SRTS Non-Infrastructure Program - OBAG 3ACTC\$1,267,000ACTC: SRTS Non-Infrastructure Program - OBAG 3ACTC\$1,267,000Alameda: Central Ave Complete StreetAlameda\$3,487,000Alameda: Grand St Pavement Resurfacing & Safety ImprovementsAlameda\$827,000Alameda: Clement Ave Complete StreetAlameda\$5,018,000Alameda County: Meekland Ave Corridor Improvement, Phase II (Revised)Alameda County\$9,300,000Alameda County: Various Streets and Roads PreservationAlameda County\$2,171,000Albany: San Pablo Ave and Buchanan St Pedestrian ImprovementsAlbany\$340,000Berkeley: Southside Complete Streets & Transit ImprovementsBerkeley\$8,335,000Dublin: Dublin Blvd RehabilitationDublin\$661,000Fremont: Complete Streets Upgrade of Relinquished SR 84 in Centerville PDAFremont\$7,695,000Fremont: Various Streets and Roads RehabilitationFremont\$2,760,000Hayward: Main St Complete StreetHayward\$88,000Livermore: Annual Pavement PreservationLivermore\$1,382,000MTC: 1-580 Corridor StudyMTC\$200,000Newark: Thornton Ave Pavement RehabilitationNewark\$592,000Oakland: Lakeside Family StreetsOakland\$4,792,000
County ProgramACTC: SRTS Non-Infrastructure Program - SupplementalACTC\$2,579,000ACTC: SRTS Non-Infrastructure Program - OBAG 3ACTC\$1,267,000Alameda: Central Ave Complete StreetAlameda\$3,487,000Alameda: Grand St Pavement Resurfacing & Safety ImprovementsAlameda\$5,217,000Alameda: Clement Ave Complete StreetAlameda\$5,018,000Alameda: Clement Ave Complete StreetAlameda\$5,018,000Alameda County: Meekland Ave Corridor Improvement, Phase II (Revised)Alameda County\$9,300,000Alameda County: Various Streets and Roads PreservationAlameda County\$2,171,000Alameda County: Various Streets and Roads PreservationAlameda County\$340,000Berkeley: Southside Complete Streets & Transit ImprovementsBerkeley\$343,335,000Dublin: Dublin Blvd RehabilitationDublin\$661,000Fremont: Complete Streets Upgrade of Relinquished SR 84 in Centerville PDAFremont\$7,695,000Fremont: Various Streets and Roads RehabilitationFremont\$2,760,000Hayward: Main St Complete StreetHayward\$4,675,000Hayward: Winton Ave Complete StreetHayward\$88,000Livermore: Annual Pavement PreservationLivermore\$1,382,000MTC: 1-580 Corridor StudyMTC\$200,000Newark: Thornton Ave Pavement RehabilitationNewark\$592,000Oakland: Lakeside Family StreetsOakland\$4,792,000
ACTC: SRTS Non-Infrastructure Program - SupplementalACTC\$2,579,000ACTC: SRTS Non-Infrastructure Program - OBAG 3ACTC\$1,267,000Alameda: Central Ave Complete StreetAlameda\$3,487,000Alameda: Grand St Pavement Resurfacing & Safety ImprovementsAlameda\$827,000Alameda: Clement Ave Complete StreetAlameda\$5,018,000Alameda County: Meekland Ave Corridor Improvement, Phase II (Revised)Alameda County\$9,300,000Alameda County: Various Streets and Roads PreservationAlameda County\$2,171,000Albany: San Pablo Ave and Buchanan St Pedestrian ImprovementsAlbany\$340,000Berkeley: Southside Complete Streets & Transit ImprovementsBerkeley\$8,335,000Dublin: Dublin Blvd RehabilitationFremont:\$7,695,000Fremont: Complete Streets upgrade of Relinquished SR 84 in Centerville PDAFremont\$2,760,000Hayward: Winton Ave Complete StreetHayward\$88,000Livermore: Annual Pavement PreservationLivermore\$1,877,000MTC: I-S80 Corridor StudyMTC\$20,000Newark: Thornton Ave Pavement RehabilitationNewark\$592,000Oakland: Lakeside Family StreetsOakland\$4,792,000
ACTC: SRTS Non-Infrastructure Program - OBAG 3ACTC\$1,267,000Alameda: Central Ave Complete StreetAlameda\$3,487,000Alameda: Grand St Pavement Resurfacing & Safety ImprovementsAlameda\$827,000Alameda: Clement Ave Complete StreetAlameda\$5,018,000Alameda County: Meekland Ave Corridor Improvement, Phase II (Revised)Alameda County\$9,300,000Alameda County: Various Streets and Roads PreservationAlameda County\$2,171,000Albany: San Pablo Ave and Buchanan St Pedestrian ImprovementsAlbany\$340,000Berkeley: Southside Complete Streets & Transit ImprovementsBerkeley\$8,335,000Dublin: Dublin Blvd RehabilitationDublin\$661,000Fremont: Complete Streets Upgrade of Relinquished SR 84 in Centerville PDAFremont\$7,695,000Hayward: Minton Ave Complete StreetHayward\$1,675,000Hayward: Winton Ave Complete StreetHayward\$88,000Livermore: Annual Pavement PreservationLivermore\$1,382,000MTC: I-580 Corridor StudyMTC\$200,000Newark: Thornton Ave Pavement RehabilitationNewark\$592,000Oakland: Lakeside Family StreetsOakland\$4,792,000
Alameda: Central Ave Complete StreetAlameda\$3,487,000Alameda: Grand St Pavement Resurfacing & Safety ImprovementsAlameda\$827,000Alameda: Clement Ave Complete StreetAlameda\$5,018,000Alameda County: Meekland Ave Corridor Improvement, Phase II (Revised)Alameda County\$9,300,000Alameda County: Various Streets and Roads PreservationAlameda County\$2,171,000Albany: San Pablo Ave and Buchanan St Pedestrian ImprovementsAlbany\$340,000Berkeley: Southside Complete Streets & Transit ImprovementsBerkeley\$8,335,000Dublin: Dublin Blvd RehabilitationDublin\$661,000Fremont: Complete Streets Upgrade of Relinquished SR 84 in Centerville PDAFremont\$7,695,000Fremont: Various Streets and Roads RehabilitationFremont\$2,1760,000Hayward: Main St Complete StreetHayward\$88,000Livermore: Annual Pavement PreservationLivermore\$1,382,000MTC: 1-580 Corridor StudyMTC\$200,000Newark: Thornton Ave Pavement RehabilitationNewark\$592,000Oakland: Lakeside Family StreetsOakland\$4,792,000
Alameda: Grand St Pavement Resurfacing & Safety ImprovementsAlameda\$827,000Alameda: Clement Ave Complete StreetAlameda\$5,018,000Alameda County: Meekland Ave Corridor Improvement, Phase II (Revised)Alameda County\$2,171,000Alameda County: Various Streets and Roads PreservationAlameda County\$2,171,000Albany: San Pablo Ave and Buchanan St Pedestrian ImprovementsAlbany\$340,000Berkeley: Southside Complete Streets & Transit ImprovementsBerkeley\$8,335,000Dublin: Dublin Blvd RehabilitationDublin\$661,000Fremont: Complete Streets Upgrade of Relinquished SR 84 in Centerville PDAFremont\$7,695,000Hayward: Main St Complete StreetHayward\$1,675,000Hayward: Winton Ave Complete StreetHayward\$88,000Livermore: Annual Pavement PreservationLivermore\$1,382,000MTC: I-580 Corridor StudyMTC\$200,000Newark: Thornton Ave Pavement RehabilitationNewark\$592,000Oakland: Lakeside Family StreetsOakland\$4,792,000
Alameda: Clement Ave Complete StreetAlameda\$5,018,000Alameda County: Meekland Ave Corridor Improvement, Phase II (Revised)Alameda County\$9,300,000Alameda County: Various Streets and Roads PreservationAlameda County\$2,171,000Albany: San Pablo Ave and Buchanan St Pedestrian ImprovementsAlbany\$340,000Berkeley: Southside Complete Streets & Transit ImprovementsBerkeley\$8,335,000Dublin: Dublin Blvd RehabilitationDublin\$661,000Fremont: Complete Streets Upgrade of Relinquished SR 84 in Centerville PDAFremont\$7,695,000Fremont: Various Streets and Roads RehabilitationFremont\$2,760,000Hayward: Main St Complete StreetHayward\$1,675,000Hayward: Winton Ave Complete StreetHayward\$88,000Livermore: Annual Pavement PreservationLivermore\$1,382,000MTC: I-580 Corridor StudyMTC\$200,000Newark: Thornton Ave Pavement RehabilitationNewark\$592,000Oakland: Lakeside Family StreetsOakland\$4,792,000
Alameda County: Meekland Ave Corridor Improvement, Phase II (Revised)Alameda County\$2,171,000Alameda County: Various Streets and Roads PreservationAlameda County\$2,171,000Albany: San Pablo Ave and Buchanan St Pedestrian ImprovementsAlbany\$340,000Berkeley: Southside Complete Streets & Transit ImprovementsBerkeley\$8,335,000Dublin: Dublin Blvd RehabilitationDublin\$661,000Fremont: Complete Streets Upgrade of Relinquished SR 84 in Centerville PDAFremont\$7,695,000Fremont: Various Streets and Roads RehabilitationFremont\$2,760,000Hayward: Main St Complete StreetHayward\$1,675,000Hayward: Winton Ave Complete StreetHayward\$88,000Livermore: Annual Pavement PreservationLivermore\$1,382,000MTC: I-580 Corridor StudyMTC\$200,000Newark: Thornton Ave Pavement RehabilitationNewark\$592,000Oakland: Lakeside Family StreetsOakland\$4,792,000
Alameda County: Various Streets and Roads PreservationAlameda County\$2,171,000Albany: San Pablo Ave and Buchanan St Pedestrian ImprovementsAlbany\$340,000Berkeley: Southside Complete Streets & Transit ImprovementsBerkeley\$8,335,000Dublin: Dublin Blvd RehabilitationDublin\$661,000Fremont: Complete Streets Upgrade of Relinquished SR 84 in Centerville PDAFremont\$7,695,000Fremont: Various Streets and Roads RehabilitationFremont\$2,760,000Hayward: Main St Complete StreetHayward\$1,675,000Hayward: Winton Ave Complete StreetHayward\$88,000Livermore: Annual Pavement PreservationLivermore\$1,382,000MTC: I-580 Corridor StudyMTC\$200,000Newark: Thornton Ave Pavement RehabilitationNewark\$592,000Oakland: Lakeside Family StreetsOakland\$4,792,000
Albany: San Pablo Ave and Buchanan St Pedestrian ImprovementsAlbany\$340,000Berkeley: Southside Complete Streets & Transit ImprovementsBerkeley\$8,335,000Dublin: Dublin Blvd RehabilitationDublin\$661,000Fremont: Complete Streets Upgrade of Relinquished SR 84 in Centerville PDAFremont\$7,695,000Fremont: Various Streets and Roads RehabilitationFremont\$2,760,000Hayward: Main St Complete StreetHayward\$1,675,000Hayward: Winton Ave Complete StreetHayward\$88,000Livermore: Annual Pavement PreservationLivermore\$1,382,000MTC: I-580 Corridor StudyMTC\$200,000Newark: Thornton Ave Pavement RehabilitationNewark\$592,000Oakland: Lakeside Family StreetsOakland\$4,792,000
Berkeley: Southside Complete Streets & Transit ImprovementsBerkeley\$8,335,000Dublin: Dublin Blvd RehabilitationDublin\$661,000Fremont: Complete Streets Upgrade of Relinquished SR 84 in Centerville PDAFremont\$7,695,000Fremont: Various Streets and Roads RehabilitationFremont\$2,760,000Hayward: Main St Complete StreetHayward\$1,675,000Hayward: Winton Ave Complete StreetHayward\$88,000Livermore: Annual Pavement PreservationLivermore\$1,382,000MTC: I-580 Corridor StudyMTC\$200,000Newark: Thornton Ave Pavement RehabilitationNewark\$592,000Oakland: Lakeside Family StreetsOakland\$4,792,000
Dublin: Dublin Blvd RehabilitationDublin\$661,000Fremont: Complete Streets Upgrade of Relinquished SR 84 in Centerville PDAFremont\$7,695,000Fremont: Various Streets and Roads RehabilitationFremont\$2,760,000Hayward: Main St Complete StreetHayward\$1,675,000Hayward: Winton Ave Complete StreetHayward\$88,000Livermore: Annual Pavement PreservationLivermore\$1,382,000MTC: I-580 Corridor StudyMTC\$200,000Newark: Thornton Ave Pavement RehabilitationNewark\$592,000Oakland: Lakeside Family StreetsOakland\$4,792,000
Fremont: Complete Streets Upgrade of Relinquished SR 84 in Centerville PDAFremont\$7,695,000Fremont: Various Streets and Roads RehabilitationFremont\$2,760,000Hayward: Main St Complete StreetHayward\$1,675,000Hayward: Winton Ave Complete StreetHayward\$88,000Livermore: Annual Pavement PreservationLivermore\$1,382,000MTC: I-580 Corridor StudyMTC\$200,000Newark: Thornton Ave Pavement RehabilitationNewark\$592,000Oakland: Lakeside Family StreetsOakland\$4,792,000
Fremont: Various Streets and Roads RehabilitationFremont\$2,760,000Hayward: Main St Complete StreetHayward\$1,675,000Hayward: Winton Ave Complete StreetHayward\$88,000Livermore: Annual Pavement PreservationLivermore\$1,382,000MTC: I-580 Corridor StudyMTC\$200,000Newark: Thornton Ave Pavement RehabilitationNewark\$592,000Oakland: Lakeside Family StreetsOakland\$4,792,000
Hayward: Main St Complete StreetHayward\$1,675,000Hayward: Winton Ave Complete StreetHayward\$88,000Livermore: Annual Pavement PreservationLivermore\$1,382,000MTC: I-580 Corridor StudyMTC\$200,000Newark: Thornton Ave Pavement RehabilitationNewark\$592,000Oakland: Lakeside Family StreetsOakland\$4,792,000
Hayward: Winton Ave Complete StreetHayward\$88,000Livermore: Annual Pavement PreservationLivermore\$1,382,000MTC: I-580 Corridor StudyMTC\$200,000Newark: Thornton Ave Pavement RehabilitationNewark\$592,000Oakland: Lakeside Family StreetsOakland\$4,792,000
Livermore: Annual Pavement PreservationLivermore\$1,382,000MTC: I-580 Corridor StudyMTC\$200,000Newark: Thornton Ave Pavement RehabilitationNewark\$592,000Oakland: Lakeside Family StreetsOakland\$4,792,000
MTC: I-580 Corridor StudyMTC\$200,000Newark: Thornton Ave Pavement RehabilitationNewark\$592,000Oakland: Lakeside Family StreetsOakland\$4,792,000
Newark: Thornton Ave Pavement RehabilitationNewark\$592,000Oakland: Lakeside Family StreetsOakland\$4,792,000
Oakland: Lakeside Family StreetsOakland\$4,792,000
Oakland: Citywida Various Streats and Poads Pohabilitation Oakland SA 905 000
Piedmont: Oakland Ave Improvements Piedmont \$168,000
Pleasanton: Hacienda Business Park Pavement Rehabilitation Pleasanton \$1,095,000
San Leandro: Washington Ave Rehabilitation San Leandro \$1,048,000
Union City: Dyer Rd Pavement Rehabilitation Union City \$872,000
ALAMEDA COUNTY TOTAL: \$67,355,000 \$9,300,000
CONTRA COSTA COUNTY
CMA Planning Activities
Planning Activities Base CCTA \$4,342,000
Federal Aid Secondary (FAS)
Contra Costa County: Kirker Pass Rd OverlayContra Costa County\$1,343,000
Safe Routes To School (SRTS)
Antioch: L Street Pathway to TransitAntioch\$1,469,000
Concord: Willow Pass Road Rehab and SRTS Concord \$1,012,000
Contra Costa County: West County Walk & Bike Non-Infrastructure Prog. Contra Costa County \$561,000
Moraga: Moraga Way and Canyon Rd/Camino Pablo Improvements Moraga \$91,000
Pleasant Hill: Pleasant Hill Rd Improvements Pleasant Hill \$67,000
Richmond: Lincoln Elementary Pedestrian Enhancements Richmond \$497,000
San Ramon: San Ramon Valley Street Smarts Non-Infrastructure Program San Ramon \$391,000
County Program
Antioch: Pavement Rehabilitation Antioch \$2,474,000

MTC Res. No. 4202 Attachment B-2 Adopted: 11/18/15-C Revised: 07/27/16-C 12/21/16-C 04/26/17-C 06/28/17-C 11/15/17-C 12/20/17-C 02/28/18-C 05/23/18-C 06/27/18-C 09/26/18-C 12/19/18-C 01/23/19-C 06/26/19-C 09/25/19-C 11/20/19-C 02/26/20-C 09/23/20-C 07/28/21-C 11/17/21-C 12/15/21-C 02/23/22-C 04/27/22-C 05/25/22-C 10/28/22-C 11/16/22-C 05/24/23-C 06/28/23-C 07/26/23-C 09/27/23-C 12/20/23-C 02/28/24-C

PROJECT CATEGORY AND TITLE	SPONSOR	STP/CMAQ	Other
OBAG 2 COUNTY PROGRAMS	or on ook	\$376,212,000	other
Concord: Monument Blvd Class I Path	Concord	\$4,368,000	
Concord: Willow Pass Road Rehab and SRTS	Concord	\$4,183,000	
Contra Costa County: Local Streets and Roads Preservation	Contra Costa County	\$3,847,000	
Danville: Camino Ramon Improvements	Danville	\$1,357,000	
Danville: San Ramon Valley Blvd. Imps. (for: Diablo Road Trail)	San Ramon	\$130,000	
El Cerrito: Carlson Blvd and Central Ave Pavement Rehabilitation	El Cerrito	\$424,000	
El Cerrito: El Cerrito del Norte TOD Complete Streets Imps	El Cerrito	\$4,960,000	
Hercules: Sycamore/Willow Pavement Rehabilitation	Hercules	\$492,000	
Lafayette: Pleasant Hill Rd Pavement Rehabilitation	Lafayette	\$579,000	
Martinez: Downtown Streets Rehabilitation	Martinez	\$846,000	
Moraga: Moraga Way and Canyon Rd/Camino Pablo Improvements	Moraga	\$596,000	
Oakley: Street Repair and Resurfacing	Oakley	\$969,000	
Orinda: Orinda Way Pavement Rehabilitation	Orinda	\$620,000	
Pinole: San Pablo Ave Rehabilitation	Pinole	\$586,000	
Pinole: Safety Improvements at Appian Way and Marlesta Rd	Pinole	\$350,000	
Pittsburg: BART Pedestrian and Bicycle Connectivity Improvements	Pittsburg	\$3,870,000	
Pittsburg: Pavement Improvements	Pittsburg	\$2,410,000	
Pleasant Hill: Pleasant Hill Rd Improvements	Pleasant Hill	\$920,000	
Richmond: ADA Improvements on 7th, Central, Cutting, Giant Hwy	Richmond	\$2,205,000	
San Pablo: Giant Rd Pavement Rehabilitation	San Pablo	\$618,000	
San Ramon: Alcosta Blvd Pavement Rehabilitation	San Ramon	\$1,175,000	
San Ramon: Iron Horse Bike and Pedestrian Overcrossings	San Ramon	\$4,840,000	
Walnut Creek: Ygnacio Valley Rd Rehabilitation	Walnut Creek	\$2,608,000	
CONTRA COSTA COUNTY	TOTAL:	\$56,136,000	
MARIN COUNTY			
CMA Planning Activities			
Planning Activities Base	ТАМ	\$3,822,000	
Federal Aid Secondary (FAS)			
County of Marin receives FAS funding directly from Caltrans			
Safe Routes To School (SRTS)			
Corte Madera: Paradise Dr Multi-Use Path (San Clement Dr to Seawolf Passage)	Corte Madera	\$595,000	
San Anselmo: San Anselmo Bike Spine	San Anselmo	\$269,000	
County Program			
GGBHTD: San Rafael Bettini Transit Center	GGBHTD	\$1,250,000	
Novato: Nave Dr and Bel Marin Keys Blvd Preservation (for Novato Downtown SI	V Novato	\$1,450,000	
San Anselmo: Sir Francis Drake Blvd Pavement Rehab and Crossing Imps	San Anselmo	\$1,134,000	
San Rafael: Francisco Blvd East Sidewalk Improvements	San Rafael	\$2,100,000	
Sausalito: US 101/Bridgeway/Gate 6 Bicycle Improvements	Sausalito	\$250,000	
MARIN COUNTY	TOTAL:	\$10,870,000	
NAPA COUNTY			
CMA Planning Activities			
Planning Activities Base	NVTA	\$3,822,000	
Federal Aid Secondary (FAS)		<i>\$0,011,000</i>	
County of Napa receives FAS funding directly from Caltrans			
Safe Routes To School (SRTS)			
NVTA: Napa County SRTS Non-Infrastructure Program	NVTA	\$122,000	
NVTA: Vine Trail Calistoga to St. Helena	NVTA	\$393,000	
County Program		<i>4555,000</i>	
NVTA: Vine Transit Bus Maintenance Facility	NVTA	\$2,000,000	
NVTA: Vine Trail Calistoga to St. Helena	NVTA	\$1,813,000	
	INV I A	\$1,012,000	

MTC Res. No. 4202 Attachment B-2 Adopted: 11/18/15-C Revised: 07/27/16-C 12/21/16-C 04/26/17-C 06/28/17-C 11/15/17-C 12/20/17-C 02/28/18-C 05/23/18-C 06/27/18-C 09/26/18-C 12/19/18-C 01/23/19-C 06/26/19-C 09/25/19-C 11/20/19-C 02/26/20-C 09/23/20-C 07/28/21-C 11/17/21-C 12/15/21-C 02/23/22-C 04/27/22-C 05/25/22-C 10/28/22-C 11/16/22-C 05/24/23-C 06/28/23-C 07/26/23-C 09/27/23-C 12/20/23-C 02/28/24-C

PROJECT CATEGORY AND TITLE	SPONSOR	STP/CMAQ	Other
OBAG 2 COUNTY PROGRAMS		\$376,212,000	
NAPA COUNTY	TOTAL:	\$8,150,000	
SAN FRANCISCO COUNTY			
CMA Planning Activities			
Planning Activities Base	SFCTA	\$3,997,000	
Planning Activities - Supplemental	SFCTA	\$1,900,000	
Federal Aid Secondary (FAS)			
County of San Francisco is entirely urban and therefore does not receive FAS fu	Inding		
Safe Routes To School (SRTS)			
SFMTA: San Francisco SRTS Non-Infrastructure Program	SFMTA	\$1,797,000	
County Program			
BART: Embarcadero Station New Northside Platform Elevator and Faregates	BART	\$2,000,000	
Caltrain: Peninsula Corridor Electrification	Caltrain	\$11,188,000	
SFMTA: Geary Bus Rapid Transit Phase 1	SFMTA	\$6,939,000	
SFMTA: San Fransisco SRTS Non-Infrastructure Program - Supplemental	SFMTA	\$1,016,000	
SFMTA: Central Subway	SFMTA	\$15,980,000	
SFDPW: Better Market Street	SFDPW	\$3,366,000	
SAN FRANCISCO COUNTY	TOTAL:	\$48,183,000	
SAN MATEO COUNTY			
CMA Planning Activities			
Planning Activities Base	C/CAG	\$3,822,000	
Planning Activities - Supplemental	C/CAG	\$1,512,000	
Federal Aid Secondary (FAS)	cjend	<i>J1,J12,000</i>	
County of San Mateo receives FAS funding directly from Caltrans			
Safe Routes To School (SRTS)			
C/CAG: San Mateo SRTS Non-Infrastructure Program	CCAG/COE	\$2,394,000	
County Program	2010/202	92,334,000	
Atherton: James Ave Rehabilitation	Atherton	\$251,000	
Belmont: Various Streets Pavement Rehabilitation	Belmont	\$467,000	
Belmont: Ralston Ave Corridor Bike/Ped Improvements	Belmont	\$1,000,000	
Brisbane: Crocker Trail Commuter Connectivity Upgrades	Brisbane	\$885,000	
Brisbane: Tunnel Ave Rehabilitation	Brisbane	\$137,000	
Burlingame: Various Streets Resurfacing	Burlingame	\$571,000	
Burlingame: Broadway PDA Lighting Improvements	Burlingame	\$720,000	
Burlingame: Hoover School Area Sidewalk Improvements	Burlingame	\$700,000	
C/CAG: San Mateo SRTS Non-Infrastructure Program - Supplemental	CCAG/COE	\$223,000	
Colma: Mission Rd Bike/Ped Improvements	Colma	\$625,000	
Daly City: Various Streets Pavement Resurfacing and Slurry Seal Daly City: Southgate Ave and School Street Safety Imps.	Daly City	\$1,310,000	
· · · · · · · · · · · · · · · · · · ·	Daly City	\$450,000	
East Palo Alto: Various Streets Resurfacing	East Palo Alto	\$416,000	
Foster City: Various Streets Pavement Rehabilitation	Foster City	\$441,000	
Half Moon Bay: Poplar Street Complete Streets	Half Moon Bay	\$1,202,000	
Hillborough: Various Streets Resurfacing	Hillsborough	\$408,000	
Menlo Park: Santa Cruz and Middle Avenues Rehabilitation	Menlo Park	\$647,000	
Millbrae: Various Streets Pavement Rehabilitation	Millbrae	\$387,000	
Millbrae: Park Blvd, San Anselmo Ave, & Santa Teresa Way Imps.	Millbrae	\$347,000	
Pacifica: Citywide Curb Ramp Replacements	Pacifica	\$400,000	
Pacifica: Various Streets Pavement Rehabilitation	Pacifica	\$671,000	
Pacifica: Palmetto Sidewalk Improvements	Pacifica	\$330,000	
Pacifica: Sharp Park Priority Development Area Pedestrian Imps	Pacifica	\$1,000,000	
Portola Valley: Various Streets Resurfacing	Portola Valley	\$201,000	
Redwood City: Twin Dolphin Parkway Overlay	Redwood City	\$1,266,000	
San Bruno: Huntington Transit Corridor Bicycle/Pedestrian and Related Imps	San Bruno	\$914,000	
San Bruno: Various Streets Pavement Rehabilitation	San Bruno	\$673,000	
San Carlos: Cedar and Brittan Ave Pavement Rehabilitation	San Carlos	\$575,000	
San Carlos: Ped Enhancements Arroyo/Cedar and Hemlock/Orange	San Carlos	\$500,000	
San Mateo: Various Streets Pavement Rehabilitation	San Mateo	\$1,593,000	
San Mateo: Laurie Meadows Ped/Bike Safety Improvements	San Mateo	\$987,000	

MTC Res. No. 4202 Attachment B-2 Adopted: 11/18/15-C Revised: 07/27/16-C 12/21/16-C 04/26/17-C 06/28/17-C 11/15/17-C 12/20/17-C 02/28/18-C 05/23/18-C 06/27/18-C 09/26/18-C 12/19/18-C 01/23/19-C 06/26/19-C 09/25/19-C 11/20/19-C 02/26/20-C 09/23/20-C 07/28/21-C 11/17/21-C 12/15/21-C 02/23/22-C 04/27/22-C 05/25/22-C 10/28/22-C 11/16/22-C 05/24/23-C 06/28/23-C 07/26/23-C 09/27/23-C 12/20/23-C 02/28/24-C

PROJECT CATEGORY AND TITLE	SPONSOR	STP/CMAQ	Other	
OBAG 2 COUNTY PROGRAMS		\$376,212,000		
San Mateo County: Canada Rd and Edgewood Rd Resurfacing	San Mateo County	\$892,000		
San Mateo County: Countywide Pavement Maintenance	San Mateo County	\$1,072,000		
South San Francisco: Various Streets Pavement Rehabilitation	South San Francisco	\$1,027,000		
South San Francisco: Grand Boulevard Initiative Complete Street Imps	South San Francisco	\$1,000,000		
Woodside: Various Streets Pavement Rehabilitation	Woodside	\$242,000		
Woodside: Woodside Pathway Phase 3	Woodside	\$136,000		
Unprogrammed balance	TBD	\$151,000		
SAN MATEO COUNTY	TOTAL:	\$32,545,000		
SANTA CLARA COUNTY				
CMA Planning Activities				
Planning Activities Base	VTA	\$6,078,000		
Planning Activities - Supplemental	VTA	\$4,822,000		
Federal Aid Secondary (FAS)		.,,,		
Santa Clara County: Uvas Rd Rehabilitation	Santa Clara County	\$1,701,000		
Safe Routes To School (SRTS)		1 / - /		
Campbell: Eden Ave Sidewalk Improvements	Campbell	\$555,000		
Cupertino: McClellan Rd Separated Bike Lane	Cupertino	\$1,000,000		
Los Gatos: Los Gatos Creek Trail to Highway 9 Trailhead Connection	Los Gatos	\$1,258,000		
San Jose: Mount Pleasant Schools Area Pedestrian & Bicycle Safety Imps.	San Jose	\$1,000,000		
Santa Clara: Santa Clara Schools Access Improvements	Santa Clara	\$1,146,000		
Sunnyvale: Homestead Rd at Homestead High School Ped & Bike Imps.	Sunnyvale	\$1,000,000		
Sunnyvale: Pedestrian and Bicyclist Infrastructure Improvements	Sunnyvale	\$919,000		
County Program	· ·			
Campbell: Campbell PDA Enhancements	Campbell	\$550,000		
Campbell: Winchester Boulevard Overlay	Campbell	\$554,000		
Campbell: Harriet Ave Sidewalk Project	Campbell	\$447,328		
Cupertino: Pavement Management Program	Cupertino	\$769,000		
Cupertino: Stevens Creek Boulevard Class IV Bike Lanes	Cupertino	\$807,000		
Gilroy: Downtown Monterey St Rehabilitation	Gilroy	\$1,028,000		
Los Altos: Fremont Ave Asphalt Concrete Overlay	Los Altos	\$336,000		
Los Gatos: Los Gatos Creek Trail to Highway 9 Trailhead Connection	Los Gatos	\$5,278,000		
Los Gatos: Shannon Rd Complete Streets	Los Gatos	\$940,100		
Milpitas: Various Streets Resurfacing	Milpitas	\$1,609,000		
Morgan Hill: East Dunne Ave Pavement Rehabilitation	Morgan Hill	\$857,000		
Mountain View: Shoreline Boulevard Pathway Improvements	Mountain View	\$1,996,000		
Mountain View: West Middlefield Road Improvements	Mountain View	\$1,136,000		
Palo Alto: Adobe Creek/Highway 101 Bicycle Pedestrian Bridge	Palo Alto	\$4,350,000		
Palo Alto: North Ventura Coordinated Area Plan	Palo Alto	\$638,000		
Palo Alto: Various Streets Resurfacing	Palo Alto	\$1,009,000		
San Jose: Downtown San Jose Mobility, Streetscape, and Public Life Plan	San Jose	\$813,000		
San Jose: East Side Alum Rock (east of 680) Urban Village Plan	San Jose	\$400,000		
San Jose: Julian & St. James Livable Streets Couplet Conversion	San Jose	\$2,067,572		
San Jose: McKee Road Vision Zero Priority Safety Corridor Improvements	San Jose	\$8,623,000		

MTC Res. No. 4202 Attachment B-2 Adopted: 11/18/15-C Revised: 07/27/16-C 12/21/16-C 04/26/17-C 06/28/17-C 11/15/17-C 12/20/17-C 02/28/18-C 05/23/18-C 06/27/18-C 09/26/18-C 12/19/18-C 01/23/19-C 06/26/19-C 09/25/19-C 11/20/19-C 02/26/20-C 09/23/20-C 07/28/21-C 11/17/21-C 12/15/21-C 02/23/22-C 04/27/22-C 05/25/22-C 10/28/22-C 11/16/22-C 05/24/23-C 06/28/23-C 07/26/23-C 09/27/23-C 12/20/23-C 02/28/24-C

PROJECT CATEGORY AND TITLE	SPONSOR	STP/CMAQ	Other
OBAG 2 COUNTY PROGRAMS		\$376,212,000	
San Jose: Various Streets Pavement Rehabilitation	San Jose	\$14,597,000	
San Jose: Tully Road Vision Zero Priority Safety Corridor Improvements	San Jose	\$8,599,000	
San Jose: West San Carlos Urban Village Streetscape Improvements	San Jose	\$3,582,000	
Santa Clara: Streets & Roads Preservation	Santa Clara	\$2,356,000	
Santa Clara County: Capitol Expressway Rehabilitation	Santa Clara County	\$5,000,000	
Santa Clara County: Circulation and Mobility Element	Santa Clara County	\$450,000	
Santa Clara County: McKean Rd Pavement Rehabilitiation	Santa Clara County	\$1,151,000	
Saratoga: Citywide Master Plan for Bicycle and Sidewalks	Saratoga	\$443,000	
Saratoga: Prospect Rd Complete Streets	Saratoga	\$1,075,000	
Saratoga: Saratoga Village Crosswalks & Sidewalks Rehabilitation	Saratoga	\$338,000	
Sunnyvale: Bernardo Avenue Bicycle Underpass - EIR	Sunnyvale	\$500,000	
Sunnyvale: East Sunnyvale Area Sense of Place Improvements	Sunnyvale	\$1,701,000	
Sunnyvale: Fair Oaks Avenue Bikeway - Phase 2	Sunnyvale	\$782,000	
Sunnyvale: Java Drive Road Diet & Bike Lanes	Sunnyvale	\$500,000	
Sunnyvale: Lawrence Station Area Sidewalks & Bike Facilities	Sunnyvale	\$500,000	
Sunnyvale: Peery Park Sense of Place Improvements	Sunnyvale	\$2,686,000	
Sunnyvale: Traffic Signal Upgrades	Sunnyvale	\$2,566,000	
VTA/Milpitas: Montague Exwy Pedestrian Overcrossing at Milpitas BART	VTA/Milpitas	\$3,560,000	
SANTA CLARA COUNTY	TOTAL:	\$104,073,000	
SOLANO COUNTY		1 - 77	
CMA Planning Activities			
Planning Activities Base	STA	\$3,822,000	
Planning Activities - Supplemental	STA	\$3,039,000	
Federal Aid Secondary (FAS)		<i><i><i>ϕ</i></i>(<i>𝔅</i>)<i>𝔅</i>(<i>𝔅</i>)<i>𝔅</i>(<i>𝔅</i>)</i>	
Solano County: County Roads Paving	Solano County	\$506,000	
Solano County: Farm to Market Phase 2 Imps	Solano County	\$1,000,000	
Safe Routes To School (SRTS)		<i><i><i>ϕ</i>₂)000)000</i></i>	
Fairfield: Grange Middle School SRTS Imps	Fairfield	\$260,000	
STA: Countywide SRTS Non-Infrastructure Program	STA	\$1,209,000	
County Program	507	<i><i><i>ϕ</i>1,203,000</i></i>	
Fairfield: East Tabor Tolenas SR2S Sidewalk Gap Closure	Fairfield	\$2,731,000	
Fairfield: Cadenasso Dr Repaving	Fairfield	\$1,394,000	
Suisun City: Railroad Ave Repaving	Suisun City	\$491,000	
STA: Vacaville Jepson Parkway Phase 1B Bike Path	STA	\$3,064,000	
STA: Solano Mobility Call Center	STA	\$1,537,000	
Vacaville: Local Streets Overlay	Vacaville	\$1,193,000	
Vacaville: Bike/Ped Trail Imps at Fruitvale Rd, Briarwood Dr, Arlene Dr	Vacaville	\$250,000	
Vallejo: Sacramento St Rehabilitation	Vallejo	\$681,000	
SOLANO COUNTY	TOTAL:	\$21,177,000	
SONOMA COUNTY		+,,,	
CMA Planning Activities			
Planning Activities Base	SCTA	\$3,822,000	
Planning Activities - Supplemental	SCTA	\$1,178,000	
Federal Aid Secondary (FAS)		Ş1,178,000	
Sonoma County: River Road Pavement Rehabilitation	Sonoma County	\$3,264,000	
Safe Routes To School (SRTS)		<i>⊋</i> 3,∠04,000	
SCTA: Sonoma County Safe Routes To School (SRTS)	SCTA	\$1,655,000	
	3CTA	\$1,000,000	
County Program Cotati: E. Cotati Avenue Street Rehabilitation	Cotati	\$675,000	
	Colali	٥/٦,000	

MTC Res. No. 4202 Attachment B-2 Adopted: 11/18/15-C Revised: 07/27/16-C 12/21/16-C 04/26/17-C 06/28/17-C 11/15/17-C 12/20/17-C 02/28/18-C 05/23/18-C 06/27/18-C 09/26/18-C 12/19/18-C 01/23/19-C 06/26/19-C 09/25/19-C 11/20/19-C 02/26/20-C 09/23/20-C 07/28/21-C 11/17/21-C 12/15/21-C 02/23/22-C 04/27/22-C 05/25/22-C 10/28/22-C 11/16/22-C 05/24/23-C 06/28/23-C 07/26/23-C 09/27/23-C 12/20/23-C 02/28/24-C

PROJECT CATEGORY AND TITLE	SPONSOR	STP/CMAQ	Other
OBAG 2 COUNTY PROGRAMS		\$376,212,000	
Healdsburg: Healdsburg Avenue Road Diet	Healdsburg	\$600,000	
Petaluma: Petaluma Boulevard South Road Diet	Petaluma	\$2,916,000	
SMART: Petaluma SMART Pathway	SMART	\$400,000	
Rohnert Park: Various Streets Rehabilitation	Rohnert Park	\$1,035,000	
Santa Rosa: US 101 Bicycle and Pedestrian Bridge Overcrossing	Santa Rosa	\$1,418,000	
Santa Rosa: Various Streets Rehabilitation	Santa Rosa	\$1,655,000	
Sebastopol: Bodega Avenue Bike Lanes and Pavement Rehabilitation	Sebastopol	\$1,195,000	
Sonoma (City) : New Fryer Creek Bicycle and Pedestrian Bridge	Sonoma (City)	\$501,000	
Sonoma County: Various County Roads Rehabilitation	Sonoma County	\$2,600,000	
Sonoma County: New Crocker Bridge Bike and Pedestrian Passage	Sonoma County	\$1,809,000	
Windsor: Windsor River Road at Windsor Road Intersection Imps	Windsor	\$3,000,000	
SONOMA COUNTY	TOTAL:	\$27,723,000	
OBAG 2 COUNTY PROGRAMS	TOTAL:	\$376,212,000	\$9,300,000

Date: January 26, 2022 W.I.: 1512 Referred by: PAC Revised: 02/23/22-C 03/23/22-C 06/22/22-C 09/28/22-C 10/26/22-C 11/16/22-C 01/25/23-C 02/22/23-C 03/22/23-C 04/26/23-C 05/24/23-C 06/28/23-C 07/26/23-C 09/27/23-C 10/25/23-C 11/15/23-C 12/20/23-C 02/28/24-C

ABSTRACT

Resolution No. 4505, Revised

Adoption of the project selection and programming policies for the third round of the One Bay Area Grant program (OBAG 3). The project selection and programming policies contain the project categories that are to be funded with various fund sources, including federal surface transportation act funding assigned to MTC for programming, to implement the Regional Transportation Plan (*Plan Bay Area 2050*) and to be included in the federal Transportation Improvement Program (TIP) for the OBAG 3 funding delivery period.

The resolution includes the following attachments:

Attachment A	—	OBAG 3 Project Selection and Programming Policies
Attachment B	_	OBAG 3 Project Lists

With the adoption of the project selection and programming policies, Attachments B-1 and B-2 program \$8,300,000 to Regional Planning Activities, \$37,200,000 for OBAG 3 Program and Project Implementation, and \$4,000,000 for Program and Project Implementation for transit transformation activities within the Planning and Program Implementation Regional Program; and \$35,157,000 for CTA Planning Activities within the Planning and Program Implementation County & Local Program.

On February 23, 2022, Attachment B-1 was revised to program \$30,000,000 in OBAG 3 Regional Multimodal Systems Operations and Performance Program funds to the Clipper C2 Capital project as part of an alternative funding plan for the project's Regional Measure 3 (RM3) funds.

On March 23, 2022, Appendix A-1 was added to incorporate guidelines for the County and Local Program call for projects.

On June 22, 2022, Attachments A, B-1, B-2, and Appendix A-1 were revised to further define program categories and program \$80,800,000 million to various projects within the Regional Program, including \$31,600,000 for Transit Transformation Action Plan programs and \$7 million for future SamTrans projects as part of a Caltrain right-of-way (ROW) repayment arrangement; program \$11,762,000 for ongoing Safe Routes to School Non-Infrastructure programs within the County & Local Program; add \$7,000,000 in additional anticipated revenues to the Regional Program; and clarify language related to local policy requirements and project eligibilities within the County & Local Program.

On September 28, 2022, Attachments B-1 and B-2 were revised to program \$14,000,000 to 511 Traveler Information Services within the Regional Travel Demand Management (TDM) Program, \$1,280,000 in the Regional Vision Zero/Safety Program for Local Roadway Safety Plan Development, \$2,500,000 for Bay Trail Planning, Delivery, and Technical Assistance projects within the Regional Active Transportation Plan Implementation Program, and \$86,900,000 to various projects within the Multimodal Systems Program; assign \$7,000,000 in Multimodal Systems Program funds previously committed to SamTrans as part of MTC's Caltrain Right-of-Way repayment to SamTrans' Preventative Maintenance project; and add \$620,000 in County & Local Program funds to San Mateo C/CAG's Safe Routes to School Non-Infrastructure Program project.

On October 26, 2022, Attachments B-1 and B-2 were revised to program \$43,800,000 within the Climate Initiatives Program, \$25,000,000 within the Growth Framework Implementation program, \$18,166,000 in County & Local Program for CTA Planning Activities, and \$7,613,000 in County & Local Program funds to Alameda County Transportation Commission's Safe Routes to School Non-Infrastructure Program.

On November 16, 2022, Attachment B-1 was revised to program \$6,000,000 from the Regional Active Transportation Plan Implementation balance to two Bay Skyway projects: \$1,900,000 to MTC's West Oakland Link and \$4,100,000 to SFCTA's Yerba Buena Island Multi-Use Path.

On January 11, 2023, Attachments B-1 and B-2 and Appendix A were revised to program \$301,682,000 in County & Local Program funds to various projects throughout the region, and \$300,000 to MTC's Active Transportation Technical Assistance Program within the Regional Complete Streets and Community Choice Program; and to clarify programming policy requirements for OBAG 3 projects involved in local fund exchanges.

On February 22, 2023, Attachment B-1 was revised to direct \$20,000,000 within the Climate Initiatives program to MTC for Bay Wheels Bikeshare E-Bike Expansion; and revise the name of MTC's Regional Carpool Program to Regional Carpool/Vanpool Program to reflect the full scope of the program.

On March 22, 2023, Attachments A, B-1, and B-2 were revised to change the fund source of \$15,940,000 programmed to MTC's Bay Wheels Bikeshare E-Bike Expansion from STP/CMAQ to non-federal funds in the MTC exchange program; reprogram \$1,600,000 in Regional Commuter Benefits Program funds from MTC to the Bay Area Air Quality Management District; program \$1,000,000 to Napa Valley Transportation Authority's State Route 29 American Canyon Operational and Multimodal Improvements project; program \$1.2 million within the Regional Forward Programs to MTC's Bay Bridge Forward I-80/Powel Interchange Transit Access project; revise County & Local Program awards for Alameda County's Mission Boulevard Phase III Corridor Improvements and Lafayette's School Street Class I Multiuse Facility from \$9,657,000 to \$4,950,000 and \$3,435,000 to \$750,000, respectively; add \$8,000,000 in additional anticipated revenues to the County & Local Program and \$1 million to the Regional Program; and program \$15,392,000 in available capacity to various projects on the County & Local Program contingency list.

On April 26, 2023, Attachment A was revised to clarify the County & Local Program programming requirements.

On May 24, 2023, Attachments B-1 and B-2 were revised to reprogram \$750,000 in Regional Program funds from MTC's Bay Trail Project Delivery to MTC's Bay Trail Implementation, reprogram \$23,800,000 to various projects and programs within the Climate Initiatives Program, reprogram \$21,540 in County & Local Program funds from BART's Elevator Modernization Phase 1.3 project to MTC's Regional Carpool/Vanpool project, and revise the sponsor for Priority Development Area (PDA) Planning projects in both the County & Local and Regional Programs to MTC.

On June 28, 2023, Attachment B-1 was revised to program \$17,000,000 in Regional Growth Framework Implementation funds to various Priority Development Area (PDA) Planning and Priority Production Area (PPA) Pilot projects; and program \$2,844,000 in Regional Climate Initiatives funds to various Mobility Hub Planning and Parking Program Planning projects. ABSTRACT MTC Resolution No. 4505, Revised Page 4

On July 26, 2023, Attachments B-1 and B-2 were revised to reflect the fund source change from STP to Coronavirus Response and Relief Supplemental Appropriations Act (CRRSAA) funding for \$16,727,000 as follows: \$14,677,000 for MTC's CTA Planning Activities Supplemental project within the County & Local Program; and \$1,650,000 for MTC's Community-Based Transportation Plans and \$400,000 for MTC's Local Roadway Safety Plan Development project within the Regional Complete Streets and Community Choice program.

On September 27, 2023, Attachment B-1 was revised to program \$4,700,000 in Regional Active Transportation Plan Implementation balances to MTC's Active Transportation Technical Assistance Program, add MTC as the project sponsor for \$15,000,000 in Transportation Electrification planning projects, and revise the project names for two of MTC's PDA Planning Grants in Fairfield and Suisun City to indicate that the Solano Transportation Authority will be facilitating project delivery.

On October 25, 2023, Attachment B-1 was revised to program \$1,500,000 to MTC for Engagement and Capacity Building for Community-Based Transportation Plans (CBTP's) and the Community Action Resource and Empowerment (CARE) Program, and \$600,000 to MTC for Bay Wheels Bikeshare E-Bike Expansion station siting, marketing, and incentives; and to reflect fund sources and fund source changes (in accordance with MTC Resolution No. 3989) for MTC's Engagement and Capacity Building for CBTP's and CARE program, various projects within the Priority Production Area (PPA) Pilot Program, and MTC's Bay Wheels Bikeshare E-Bike Expansion project.

On November 15, 2023, Attachment B-1 was revised to program \$6,600,000 to MTC for Mapping & Wayfinding; program \$1,500,000 to MTC for PCA Program Implementation and reflect the fund source change from STP/CMAQ to non-federal MTC exchange funds (as programmed in MTC Resolution No. 3989, Revised); reflect the fund source change for \$300,000 of MTC's Active Transportation Technical Assistance project from STP/CMAQ to non-federal Planning, Programming, and Monitoring (PPM) funds; and distribute the funds previously programmed to MTC for Connected Bay Area/Incident Management to MTC's component projects, Connected Bay Area (\$24,400,000) and Incident Management (\$4,000,000).

On December 20, 2023, Attachments A, B-1, and B-2, and Appendix A-1 were revised to update the Housing Element compliance requirements for the County & Local Program; reprogram \$4,850,000 in Regional and County & Local funds from SFCTA's Yerba Buena Island MultiABSTRACT MTC Resolution No. 4505, Revised Page 5

Use Path to SFMTA for Light Rail Vehicles as part of a local fund exchange and revise the project names to reflect related roadway improvement supporting the multi-use path; reprogram \$2,200,000 in County & Local Program funds from BART's Elevator Modernization Phase 1.3 project to MTC's Regional Carpool/Vanpool project; and program \$2,110,000 in Regional Program funds to Active Transportation Technical Assistance Program projects, including changing the fund source of \$560,000 from STP/CMAQ to non-federal MTC exchange funds.

On February 28, 2024, Attachments B-1 and B-2 were revised to add \$9,300,000 in Regional Climate Initiatives funds to the Mobility Hubs Capital Grants unprogrammed balance, reflect the \$8,500,000 in Regional Priority Conservation Area (PCA) Grant Program funds available for the PCA Call for Projects, Phase I, and program \$1,000,000 in Regional Adaptive Ramp Metering funds to MTC for Adaptive Ramp Metering on State Route 237 in Santa Clara County.

Further discussion of the project selection criteria and programming policy is contained in memorandums to the Programming and Allocations Committee dated January 12, 2022, February 9, 2022, March 9, 2022, June 8, 2022, September 14, 2022, October 12, 2022, November 9, 2022, January 11, 2023, February 8, 2023, March 8, 2023, April 12, 2023, and May 10, 2023; the Planning Committee dated June 9, 2023; the Programming and Allocations Committee dated June 14, 2023, July 12, 2023, September 13, 2023, October 11, 2023, November 8, 2023; the Planning Committee dated December 8, 2023; and the Programming and Allocations Committee dated December 13, 2023 and February 14, 2024.

Date: January 26, 2022 W.I.: 1512 Referred by: PAC

RE: One Bay Area Grant Program (OBAG 3) Project Selection and Programming Policies

METROPOLITAN TRANSPORTATION COMMISSION RESOLUTION NO. 4505

WHEREAS, the Metropolitan Transportation Commission (MTC) is the Regional Transportation Planning Agency (RTPA) for the San Francisco Bay Area pursuant to Government Code Section 66500 *et seq.*; and

WHEREAS, MTC is the designated Metropolitan Planning Organization (MPO) for the nine-county San Francisco Bay Area region and is required to prepare and endorse a Transportation Improvement Program (TIP) which includes federal funds; and

WHEREAS, MTC, as the RTPA/MPO for the San Francisco Bay Area, is assigned programming and project selection responsibilities for certain state and federal funds; and

WHEREAS, state and federal funds assigned for RTPA/MPO programming discretion are subject to availability and must be used within prescribed funding deadlines; and

WHEREAS, the California Department of Transportation (Caltrans) Obligation Authority (OA) Management Policy allows RTPAs and MPOs to exchange regional Surface Transportation Block Grant Program (STP), Congestion Mitigation and Air Quality Improvement Program (CMAQ), and other federal funds assigned to the RTPA or MPO with Caltrans and other regions, when a region or Caltrans-managed local program has excess or insufficient apportionment available to deliver its annual federal program; and

WHEREAS, Title 23 CFR § 630, Subpart G, allows the advancement of federal-aid projects and expenditure of eligible costs prior to the obligation of funds (referred to as "Advance Construction" or "AC") with reimbursement of eligible expenditures permitted following conversion of the AC to a regular obligation; and

WHEREAS, MTC, in cooperation with transit operators, Caltrans, the Bay Area Air Quality Management District (BAAQMD), Bay Area County Transportation Agencies (CTAs), counties, cities, and interested stakeholders, has developed policies and procedures to be used in the selection of projects to be funded with various funding including regional federal funds as set forth in Attachments A and B of this Resolution, incorporated herein as though set forth at length; and

WHEREAS, using the policies set forth in Attachment A of this Resolution, MTC, in cooperation with the Bay Area Partnership and interested stakeholders, will develop a program of projects to be funded with these funds for inclusion in the federal TIP, as set forth in Attachment B of this Resolution, incorporated herein as though set forth at length; and

WHEREAS the federal TIP and subsequent TIP revisions and updates are subject to public review and comment; now therefore be it

<u>RESOLVED</u> that MTC approves the "Project Selection and Programming Policies" for projects to be funded in the OBAG 3 program as set forth in Attachments A and B of this Resolution; and be it further

<u>RESOLVED</u> that the funds assigned to MTC as the RTPA/MPO for programming and project selection shall be pooled and distributed on a regional basis for implementation of project selection criteria, policies, procedures, and programming, consistent with implementation of the Regional Transportation Plan (RTP); and be it further

<u>RESOLVED</u> that the projects will be included in the federal TIP subject to final federal approval and requirements; and be it further

<u>RESOLVED</u> that the Executive Director or designee may make technical adjustments and other non-substantial revisions, including changes to project sponsor, updates to fund sources and distributions to reflect final funding criteria and availability; and be it further

<u>RESOLVED</u> that the Executive Director or designee is authorized to revise Attachment B as necessary to reflect the programming of projects as the projects are selected, revised, and included in the federal TIP; and be it further

<u>RESOLVED</u> that the Executive Director or designee is authorized to execute Advance Construction (AC) Authorizations with Caltrans and/or the Federal Highway Administration (FHWA) for federal projects sponsored or implemented by the Metropolitan Transportation Commission; and be it further MTC Resolution No. 4505 Page 3

<u>RESOLVED</u> that the Executive Director or designee is authorized to execute agreements and Letters/Memorandums of Understanding with Caltrans and other MPOs and RTPAs for the exchange of regional Surface Transportation Block Grant Program (STP), Congestion Mitigation and Air Quality Improvement Program (CMAQ) and other federal funds assigned to MTC for programming discretion, consistent with Caltrans' Obligation Authority (OA) Management Policy; and be it further

<u>RESOLVED</u> that the Executive Director or designee shall make available a copy of this resolution, and attachments as may be required and appropriate.

METROPOLITAN TRANSPORTATION COMMISSION

Alfredo Pedroza, Chair

The above resolution was entered into by the Metropolitan Transportation Commission at the regular meeting of the Commission held in San Francisco, California and at other remote locations on January 26, 2022

Attachment B-1 MTC Resolution No. 4505 OBAG 3 Regional Programs FY 2022-23 through FY 2025-26 February 2023

DBAG 3 Regional Programs Project List		Do Not	Print		
ROJECT CATEGORY AND TITLE	SPONSOR	STP	CMAQ	Total STP/CMAQ	Total Other
DBAG 3 REGIONAL PROGRAMS		\$202,700,000	\$171,500,000	\$390,250,000	\$75,400,00
. PLANNING AND PROGRAM IMPLEMENTATION		STP	CMAQ		
lanning and Program Implementation					
Regional Planning Activities	MTC	\$8,300,000		\$8,300,000	
Program and Project Implementation	MTC	\$37,200,000		\$37,200,000	
Program and Project Implementation - Transit Transformation	MTC	\$4,000,000		\$4,000,000	
. PLANNING AND PROGRAM IMPLEMENTATION		\$49,500,000		\$49,500,000	
. GROWTH FRAMEWORK IMPLEMENTATION		STP	CMAQ		
rowth Framework Implementation					
PDA Planning and Technical Assistance Grants					
PDA Planning and Technical Assistance Grants - Balance	MTC	\$8,000,000		\$8,000,000	
Alameda County: San Lorenzo Village Specific Plan	MTC	\$600,000		\$600,000	
Benicia: Eastern Gateway Infrastructure Master Plan	MTC	\$312,000		\$312,000	
Campbell: Hamilton Avenue Precise Plan	MTC	\$400,000		\$400,000	
Cotati: Santero Way Specific Plan Update	MTC	\$415,000		\$415,000	
Fairfield/STA: Solano Rail Hub Residential Cluster	MTC	\$200,000		\$200,000	
Millbrae: El Camino Real Streetscape Plan Implementation	MTC	\$200,000		\$200,000	
Millbrae: MSASP Amend - Integrated Multi-Modal Transit Stn	MTC	\$600,000		\$600,000	
Milpitas: Innovation District Parks and Trails Master Plan	MTC	\$200,000		\$200,000	
Milpitas: Milpitas Main Street Sense of Place Plan	MTC	\$600,000		\$600,000	
Moraga: Moraga Center Specific Plan	MTC	\$600,000		\$600,000	
Moraga: Moraga Center Specific Plan Amendments	MTC	\$88,000		\$88,000	
Orinda: Path for Affordable Housing TOD at Orinda BART	MTC	\$200,000		\$200,000	
Petaluma: Corona Road SMART Station PDA Specific Plan	MTC	\$1,150,000		\$1,150,000	
San Carlos: Downtown Together - Downtown Specific Plan	MTC	\$300,000		\$300,000	
San Francisco: Well-Resourced PDAs Zoning Plan	MTC	\$1,035,000		\$1,035,000	
San Leandro: Bay Fair TOD Specific Plan Amendment	MTC	\$600,000		\$600,000	
San Leandro: Bay Fair TOD Sub-Area 1 Precise Plan	MTC	\$1,200,000		\$1,200,000	
Santa Rosa: South Santa Rosa Specific Plan	MTC	\$1,200,000		\$1,200,000	
Sebastopol: Workforce Housing Zoning	MTC	\$250,000		\$250,000	
Sonoma County: Airport Area Specific Plan Update	MTC	\$800,000		\$800,000	
Suisun City/STA: PDA Project Implementation	MTC	\$200,000		\$200,000	
Vacaville: Allison Policy Plan	MTC	\$1,200,000		\$1,200,000	
Vallejo: Downtown Amend and Streetscape Impl	MTC	\$1,200,000		\$1,200,000	
Vallejo: Waterfront Amendment	MTC	\$1,200,000		\$1,200,000	
Priority Production Area (PPA) Pilot Program					
Benicia: Port of Benicia - Infras. & Facility Modernization Plan	MTC				\$750,00
CC County: N Waterfront PPAs Technical Assistance Project	MTC				\$500,00
East Bay Econ Dev Alliance: Next Gen EB Indust Bldgs/Dists	MTC				\$500,00
STA: Aligning Middle Wage Jobs with Housing in Solano County	MTC				\$500,00
. GROWTH FRAMEWORK IMPLEMENTATION		\$22,750,000		\$22,750,000	\$2,250,00
. CLIMATE, CONSERVATION, AND RESILIENCE		STP	CMAQ		

Climate Initiatives

Mobility Hubs Capital Grants - Balance (Revised)	<u>TBD</u>		<u>\$9,600,000</u>	<u>\$9,600,000</u>	<u>\$10,610</u>
Dublin/Pleasanton Access and Station Area Improvements (Added v	ia BART				\$3,000,
Martinez Amtrak Station Shared Mobility Hub (Added via 4540)	CCTA				\$3,000
San Fernando Street Small-Scale Mobility Hubs (Added via 4540)	San Jose				\$1,140
Contra Costa College (CCC) Mobility Hub (Added via 4540)	San Pablo				\$2,950
Mobility Hubs Planning Grants - Balance	MTC	\$804,000		\$804,000	
ECCTA: Antioch Park n Ride Mobility Hub Plan	MTC	\$400,000		\$400,000	
SFMTA: Southeastern SF Mobility Hub Plan	MTC	\$396,000		\$396,000	
TAM: Marin County Mobility Hub Plan	MTC	\$400,000		\$400,000	
Mobility Hubs and Parking Management Technical Assistance	MTC	\$500,000		\$500,000	
Electric Bikeshare					
Electric Bikeshare: Bay Wheels Bikeshare E-bike Expansion	MTC		\$3,460,000	\$3,460,000	\$15,940
Bikeshare Station Siting - Oakland	MTC				\$150
Bikeshare Station Siting - Berkeley, Emeryville, San Francisco, San Jo	se MTC				\$150
Marketing for Bikeshare E-bike Expansion Launch	MTC				\$150
Membership Incentives for Bikeshare E-bike Expansion Launch	MTC				\$150
Transportation Electrification					
Charging Infrastructure: Regional Technical Assistance Program	TBD				\$20,000
Charging Infrastructure: Transit Station Public Charging Program					
Electric Vehicle Charging at BART Stations (Added via 4505)	BART				\$5,900
Richmond Ferry Terminal Charging Infrastructure (Added via 4505)	WETA				\$3,750
Suisun City EV Charging Station Installation (Added via 4505)	Suisun City				\$350
Local Public Fleet Electrification: Planning Assistance	MTC	\$10,000,000		\$10,000,000	
Planning & Program Strategy: Local Action Planning	MTC	\$4,500,000		\$4,500,000	
Planning & Program Strategy: Regional Program Strategy	MTC	\$500,000		\$500,000	

Attachment B-1 MTC Resolution No. 4505 OBAG 3 Regional Programs FY 2022-23 through FY 2025-26 February 2023

-

Do Not Print

OBAG 3 Regional Programs Project List		Do Not			
OBAG 3 Regional Programs Project List PROJECT CATEGORY AND TITLE	SPONSOR	STP	CMAQ	Total STP/CMAQ	Total Other
DBAG 3 REGIONAL PROGRAMS	SPONSOR	\$202,700,000	\$171,500,000	\$390,250,000	\$75,400,000
Parking Management Capital	TBD	\$202,700,000	\$4,000,000	\$4,000,000	<i>\$13,400,00</i>
Parking Management Planning - Balance	MTC	\$352,000	\$ 1,000,000	\$352,000	
Concord: Downtown Parking Technology Solutions Study	MTC	\$80,000		\$80,000	
Lafayette: Downtown Lafayette Parking Mgmt Program	MTC	\$170,000		\$170,000	
Menlo Park: Menlo Park Citywide Strategic Parking Plan	MTC	\$125,000		\$125,000	
Napa: Park Napa Plan	MTC	\$315,000		\$315,000	
Petaluma: Downtown Area Parking Management Plan	MTC	\$100,000		\$100,000	
San Mateo: Citywide Parking Requirement Update	MTC	\$200,000		\$200,000	
Santa Rosa: Downtown Parking, Curb Mgmt & Access Plan	MTC	\$207,000		\$207,000	
Sausalito: Sausalito Downtown Parking Study	MTC	\$106,000		\$106,000	
Vallejo: Downtown/Waterfront Parking Mgmt Eval/Action Plan	MTC	\$150,000		\$150,000	
Walnut Creek: Downtown Curbside Management Plan	MTC	\$195,000		\$195,000	
Regional Transportation Demand Management (TDM)					
Commuter Benefits Program	MTC	\$100,000	\$8,300,000	\$8,400,000	
Commuter Benefits Program - Air District	BAAQMD		\$1,600,000	\$1,600,000	
Regional Carpool/Vanpool Program	MTC		\$3,400,000	\$3,400,000	
Bike to Work & Spare the Air Youth	MTC		\$4,800,000	\$4,800,000	
511 Traveler Information Services	MTC		\$14,000,000	\$14,000,000	
Regional TDM Balance	MTC		\$4,000,000	\$4,000,000	
Priority Conservation Area (PCA) Grant Program					
PCA Program Implementation	MTC				\$1,500,00
PCA Call for Projects - Phase I (Added)	<u>TBD</u>	<u>\$8,500,000</u>		<u>\$8,500,000</u>	
PCA Grant Program Balance (Revised)	TBD	<u>\$8,000,000</u>		<u>\$8,000,000</u>	
3. CLIMATE, CONSERVATION, AND RESILIENCE		\$36,100,000	\$53,160,000	\$89,260,000	\$68,740,00
4. COMPLETE STREETS AND COMMUNITY CHOICE		STP	CMAQ		
Healthy, Safe, and Sustainable Streets		511	chiriq		
Regional Vision Zero/Safety Program					
Local Roadway Safety Plan Development & TA Balance	MTC	\$2,720,000		\$2,720,000	
CCTA: Local Roadway Safety Plan Development	MTC	\$630,000		\$630,000	
NVTA: Local Roadway Safety Plan Development	MTC	\$250,000		\$250,000	
C/CAG: Local Roadway Safety Plan Development	MTC	\$250,000		\$250,000	\$400,00
Bay Area Vision Zero Data System	MTC	\$2,000,000		\$2,000,000	9400,00
Regional Safety Program Coordination and Outreach	MTC	\$2,000,000		\$2,000,000	
Regional Pavement & Asset Management Program	WITC	\$2,000,000		\$2,000,000	
Pavement Technical Assistance Program (PTAP)	MTC	\$10,000,000		\$10,000,000	
Pavement Management Program (PMP)	MTC	\$3,000,000		\$3,000,000	
Regional Active Transportation Plan (AT Plan) Implementation	WITC	\$5,000,000		\$3,000,000	
Active Transportation Technical Assistance Program					
Active Transportation Program (ATP) Application Assistance	MTC				\$300,00
Active Transportation Workshops	MTC	\$1,000,000		\$1,000,000	\$300,00
El Cerrito: BART to Bay Trail Connector	MTC	\$1,000,000		\$1,000,000	\$40,00
El Cerrito: South El Cerrito Safe Routes to School	MTC				\$40,00
Mountain View: Evelyn Avenue Bikeway, Franklin to Bernardo	MTC				\$40,00
Napa Valley Vine Trail Coalition: NVVT Gap Closure North to S Napa County	MTC				\$40,00
Oakland: Doolittle Drive Bay Trail Gap Closure	MTC				\$40,00
Orinda: Wilder/Downtown Class 1 Multi-use Path Development Project					\$40,00
Petaluma: Lakeville Corridor Multi-Modal Improvements Study	MTC				\$40,00
Pleasant Hill: Monument Boulevard Active Transportation Corridor	MTC				\$40,00
SCTA/Rohnert Park: Hwy 101 Bike/Ped Overcrossing at Copeland Creek (Revised via 3989)	MTC				\$40,00
San Bruno: San Bruno Avenue Complete Streets Project	MTC				\$40,00
San Mateo County: Midcoast Multimodal Parallel Trail Gap Closure	MTC				\$40,00
Santa Clara: De La Cruz Blvd, Lick Mill Blvd, and Scott Blvd Bike Projects	MTC				\$40,00
Union City: UC Blvd. Bay Trail Connect/ Ala Creek Trail to Dry Creek Park	MTC				\$40,00
Vallejo: Mare Island Causeway Complete Street	MTC				\$40,00
Quick Build Delineators to Complete 11 Class IV Bikeways	San Jose		\$200,000	\$200,000	<u>2</u> 4 0,00
Deployment of Quick Build Low-Stress Bicycle Facilities	Santa Rosa		\$200,000	\$200,000	
Active Transportation Technical Assistance Program Balance	MTC		\$2,740,000	\$2,740,000	
Bay Trail Planning	MTC	\$1,500,000	<i>\$2,140,000</i>	\$1,500,000	
Bay Trail Implementation		JI,300,000		\$750,000	
		\$750 000			
· · ·	MTC	\$750,000 \$250,000			
Bay Trail Technical Assistance	MTC MTC	\$750,000 \$250,000	\$1 900 000	\$250,000	
Bay Trail Technical Assistance Bay Skyway: West Oakland Link	MTC MTC MTC		\$1,900,000	\$250,000 \$1,900,000	
Bay Trail Technical Assistance Bay Skyway: West Oakland Link SFMTA Light Rail Vehicles (for YBI MUP and Related Roadway Imps)	MTC MTC MTC SFMTA		\$4,100,000	\$250,000 \$1,900,000 \$4,100,000	
Bay Trail Technical Assistance Bay Skyway: West Oakland Link SFMTA Light Rail Vehicles (for YBI MUP and Related Roadway Imps) Regional AT Plan Implementation Balance	MTC MTC MTC			\$250,000 \$1,900,000	
Bay Trail Technical Assistance Bay Skyway: West Oakland Link SFMTA Light Rail Vehicles (for YBI MUP and Related Roadway Imps) Regional AT Plan Implementation Balance Community Choice	MTC MTC MTC SFMTA		\$4,100,000	\$250,000 \$1,900,000 \$4,100,000	
Bay Trail Technical Assistance Bay Skyway: West Oakland Link SFMTA Light Rail Vehicles (for YBI MUP and Related Roadway Imps) Regional AT Plan Implementation Balance Community Choice Community-Based Transportation Plans (CBTPs)	MTC MTC SFMTA TBD	\$250,000	\$4,100,000	\$250,000 \$1,900,000 \$4,100,000 \$1,500,000	
Bay Trail Technical Assistance Bay Skyway: West Oakland Link SFMTA Light Rail Vehicles (for YBI MUP and Related Roadway Imps) Regional AT Plan Implementation Balance Community Choice Community-Based Transportation Plans (CBTPs) ACTC: Community-Based Transportation Plans	MTC MTC SFMTA TBD MTC	\$250,000	\$4,100,000	\$250,000 \$1,900,000 \$4,100,000 \$1,500,000 \$600,000	
Bay Trail Technical Assistance Bay Skyway: West Oakland Link SFMTA Light Rail Vehicles (for YBI MUP and Related Roadway Imps) Regional AT Plan Implementation Balance Community Choice Community-Based Transportation Plans (CBTPs) ACTC: Community-Based Transportation Plans CCTA: Community-Based Transportation Plans	MTC MTC SFMTA TBD MTC MTC MTC	\$250,000 \$600,000 \$450,000	\$4,100,000	\$250,000 \$1,900,000 \$4,100,000 \$1,500,000 \$600,000 \$450,000	
Bay Trail Technical Assistance Bay Skyway: West Oakland Link SFMTA Light Rail Vehicles (for YBI MUP and Related Roadway Imps) Regional AT Plan Implementation Balance Community Choice Community-Based Transportation Plans (CBTPs) ACTC: Community-Based Transportation Plans	MTC MTC SFMTA TBD MTC	\$250,000	\$4,100,000	\$250,000 \$1,900,000 \$4,100,000 \$1,500,000 \$600,000	

Attachment B-1 MTC Resolution No. 4505 OBAG 3 Regional Programs FY 2022-23 through FY 2025-26 February 2023

Do Not Print

		DO NOT	Print		
OBAG 3 Regional Programs Project List					
PROJECT CATEGORY AND TITLE	SPONSOR	STP	CMAQ	Total STP/CMAQ	Total Other
DBAG 3 REGIONAL PROGRAMS		\$202,700,000	\$171,500,000	\$390,250,000	\$75,400,000
C/CAG: Community-Based Transportation Plans	MTC				\$245,00
VTA: Community-Based Transportation Plans	MTC				\$600,00
STA: Community-Based Transportation Plans	MTC				\$190,00
SCTA: Community-Based Transportation Plans	MTC				\$245,00
Community Action Resource and Empowerment (CARE) Program					
Engagement, TA, Capacity Building for CBTPs and CARE	MTC				\$1,500,00
CARE Unprogrammed Balance	TBD	\$5,500,000	\$8,000,000	\$13,500,000	
I. COMPLETE STREETS AND COMMUNITY CHOICE		\$30,950,000	\$18,640,000	\$49,590,000	\$4,410,00
5. MULTIMODAL SYSTEMS OPERATIONS AND PERFORMANCE		STP	CMAQ		
ransit Transformation Action Plan					
Transit Priority - Highway Investments	MTC	\$3,000,000	\$10,000,000	\$13,000,000	
Transit Priority - Arterial Investments	TBD		\$15,000,000	\$15,000,000	
Mapping & Wayfinding	TBD		\$10,200,000	\$10,200,000	
Multimodal Systems Programs					
Clipper C2 Capital (Loan for RM3)	MTC	\$15,000,000	\$15,000,000	\$30,000,000	
Forward Programs	MTC	\$10,000,000	\$11,800,000	\$21,800,000	
Bay Bridge Forward I-80/Powell I/C Transit Access	MTC		\$1,200,000	\$1,200,000	
Resilient SR 37	MTC	\$5,000,000	\$5,000,000	\$10,000,000	
Design Alternative Assessments/Corridor Studies	MTC	\$4,000,000		\$4,000,000	
Adaptive Ramp Metering Implementation - Balance (Revised)	MTC		<u>\$3,000,000</u>	<u>\$3,000,000</u>	
Adaptive Ramp Metering on SR 237 in Santa Clara County (Added)	MTC		<u>\$1,000,000</u>	<u>\$1,000,000</u>	
Optimized Freeway Corridor Operations	MTC		\$6,000,000	\$6,000,000	
Multimodal Arterial Operations	MTC		\$6,500,000	\$6,500,000	
Shared Connected/Automated Vehicles and Technology	MTC	\$1,000,000		\$1,000,000	
Regional ITS Architecture	MTC	\$2,000,000		\$2,000,000	
Express Lanes Studies and Pilots (Non-Infrastructure)	MTC	\$2,000,000		\$2,000,000	
Connected Bay Area	MTC	\$13,400,000	\$11,000,000	\$24,400,000	
Incident Management	MTC		\$4,000,000	\$4,000,000	
SR 29 American Canyon Operational and Multimodal Imps	NVTA	\$1,000,000		\$1,000,000	
SamTrans Preventative Maintenance (for SamTrans ROW Repayment)	SamTrans	\$7,000,000		\$7,000,000	
5. MULTIMODAL SYSTEMS OPERATIONS AND PERFORMANCE		\$63,400,000	\$99,700,000	\$163,100,000	
NON-FEDERAL ADJUSTMENT				\$16,050,000	
DBAG 3 REGIONAL PROGRAMS	TOTAL:	\$202,700,000	\$171,500,000	\$390,250,000	\$75,400,00

J:\SECTION\ALLSTAFF\Resolution\TEMP-RES\MTC\RES-4505_ongoing_OBAG3\[tmp-RES-4505_Attachment-B-1_Feb.xlsx]Feb 2024

Date: October 26, 2022 W.I.: 1512 Referred by: PAC Revised: 05/24/23-C 06/28/23-C 02/28/24-C

ABSTRACT

Resolution No. 4540, Revised

This resolution establishes the project selection and programming policies for the federal Carbon Reduction Program (CRP) assigned to MTC for programming through the Infrastructure Investment and Jobs Act (IIJA)/Bipartisan Infrastructure Law (BIL). In coordination with the One Bay Area Grant (OBAG 3) program (MTC Resolution No. 4505, Revised), this resolution directs CRP funds to advance the carbon reduction strategies identified in *Plan Bay Area 2050*.

The resolution includes the following attachments:

Attachment A- CRP Project Selection and Programming PoliciesAttachment B- CRP Project List

With the adoption of the project selection and programming policies, Attachment B programs \$40,000,000 to MTC for Electric Vehicles and Infrastructure program and \$20,000,000 to MTC for the Mobility Hubs program.

On May 24, 2023, Attachment B was revised to reprogram \$10,000,000 from MTC's Electric Vehicles and Infrastructure program to MTC's Mobility Hubs program.

On June 28, 2023, Attachment B was revised to program \$10,089,000 in Mobility Hubs funds to various projects.

On February 28, 2024, Attachment B was revised to further define the Electric Vehicles and Infrastructure category to include \$20,000,000 for Charging Infrastructure: Regional Technical Assistance Program, remove \$9,300,000 in Climate Initiatives funds from the Mobility Hubs Capital Grants unprogrammed balance, program \$9,300,000 to Alameda County's Meekland Ave Corridor Improvement, Phase II project, and program \$10,000,000 in Electric Vehicles and Infrastructure funds to various Transit Station Public Charging Program projects.

Further discussion of the project selection criteria and programming policy is contained in memorandums to the Programming and Allocations Committee dated October 12, 2022 and May

ABSTRACT MTC Resolution No. 4540, Revised Page 2

10, 2023; the Planning Committee dated June 9, 2023; and the Programming and Allocations Committee dated June 14, 2023 and February 14, 2024.

Date: October 12, 2022 W.I.: 1512 Referred by: PAC

RE: Carbon Reduction Program (CRP) Project Selection and Programming Policies

METROPOLITAN TRANSPORTATION COMMISSION RESOLUTION NO. 4540

WHEREAS, the Metropolitan Transportation Commission (MTC) is the Regional Transportation Planning Agency (RTPA) for the San Francisco Bay Area pursuant to Government Code Section 66500 *et seq.*; and

WHEREAS, MTC is the designated Metropolitan Planning Organization (MPO) for the nine-county San Francisco Bay Area region and is required to prepare and endorse a Transportation Improvement Program (TIP) which includes federal funds; and

WHEREAS, MTC, as the RTPA/MPO for the San Francisco Bay Area, is assigned programming and project selection responsibilities for certain state and federal funds; and

WHEREAS, state and federal funds assigned for RTPA/MPO programming discretion are subject to availability and must be used within prescribed funding deadlines; and

WHEREAS, Title 23 CFR § 630, Subpart G, allows the advancement of federal-aid projects and expenditure of eligible costs prior to the obligation of funds (referred to as "Advance Construction" or "AC") with reimbursement of eligible expenditures permitted following conversion of the AC to a regular obligation; and

WHEREAS, MTC, in cooperation with Caltrans, transit operators, the Bay Area Air Quality Management District (BAAQMD), Bay Area County Transportation Agencies (CTAs), counties, cities, and interested stakeholders, has developed policies and procedures to be used in the selection of projects to be funded with various funding including regional federal funds as set forth in Attachments A and B of this Resolution, incorporated herein as though set forth at length; and

WHEREAS, using the policies set forth in Attachment A of this Resolution, MTC, in cooperation with the Bay Area Partnership and interested stakeholders, will develop a program

MTC Resolution No. 4540 Page 2

of projects to be funded with these funds for inclusion in the federal TIP, as set forth in Attachment B of this Resolution, incorporated herein as though set forth at length; and

WHEREAS the federal TIP and subsequent TIP revisions and updates are subject to public review and comment; now therefore be it

<u>RESOLVED</u> that MTC approves the "Project Selection and Programming Policies" for projects to be funded through the CRP program as set forth in Attachments A and B of this Resolution; and be it further

<u>RESOLVED</u> that the funds assigned to MTC as the RTPA/MPO for programming and project selection shall be pooled and distributed on a regional basis for implementation of project selection criteria, policies, procedures, and programming, consistent with implementation of the Regional Transportation Plan (RTP); and be it further

<u>RESOLVED</u> that the projects will be included in the federal TIP subject to final federal approval and requirements; and be it further

<u>RESOLVED</u> that the Executive Director or designee may make technical adjustments and other non-substantial revisions, including changes to project sponsor, updates to fund sources and distributions to reflect final funding criteria and availability; and be it further

<u>RESOLVED</u> that the Executive Director or designee is authorized to revise Attachment B as necessary to reflect the programming of projects as the projects are selected, revised, and included in the federal TIP; and be it further

<u>RESOLVED</u> that the Executive Director or designee is authorized to execute Advance Construction (AC) Authorizations with Caltrans and/or the Federal Highway Administration (FHWA) for federal projects sponsored or implemented by the Metropolitan Transportation Commission; and be it further

<u>RESOLVED</u> that the Executive Director or designee shall make available a copy of this resolution, and attachments as may be required and appropriate.

MTC Resolution No. 4540 Page 2

METROPOLITAN TRANSPORTATION COMMISSION

Alfredo Pedroza, Chair

The above resolution was entered into by the Metropolitan Transportation Commission at the regular meeting of the Commission held in San Francisco, California and at other remote locations on October 26, 2022.

PROJECT CATEGORY AND TITLE	SPONSOR	CRP	Other
CARBON REDUCTION PROGRAM	SIGNSON	CM	other
Mobility Hubs			
Mobility Hubs Capital - Balance (Revised)	TBD	\$10,610,000	\$9,600,000
Dublin/Pleasanton Access and Station Area Improvements	BART	\$3,000,000	<u>+-//</u>
Martinez Amtrak Station Shared Mobility Hub	ССТА	\$3,000,000	
San Fernando Street Small-Scale Mobility Hubs	San Jose	\$1,140,000	
Contra Costa College (CCC) Mobility Hub	San Pablo	\$2,950,000	
Mobility Hubs Planning	MTC	+_,	\$2,000,000
Mobility Hubs Technical Assistance	MTC		\$500,000
Electric Vehicles and Infrastructure			<i></i>
Charging Infrastructure: Regional Technical Assistance Program (Added)	TBD	\$20,000,000	
Charging Infrastructure: Transit Station Public Charging Program			
Electric Vehicle Charging at BART Stations (Added)	BART	\$5,900,000	
Richmond Ferry Terminal Charging Infrastructure (Added)	WETA	\$3,750,000	
Suisun City EV Charging Station Installation (Added)	Suisun City	\$350,000	
Local Public Fleet Electrification: Planning Assistance (Revised via 4505)	MTC		\$10,000,000
Planning & Program Strategy: Local Action Planning (Revised via 4505)	MTC		\$4,500,000
Planning & Program Strategy: Regional Program Strategy (Revised via 4505)	MTC		\$500,000
CLIMATE INITIATIVES		\$50,700,000	\$27,100,000
MISCELLANEOUS/OTHER			
Meekland Ave Corridor Improvement, Phase II (Added)	Alameda County	<u>\$9,300,000</u>	
MISCELLANEOUS/OTHER		\$9,300,000	
CARBON REDUCTION PROGRAM		\$60,000,000	\$27,100,000
IVSECTIONI ALL STAEE Posedution TEMP RESIMTC RES-4540 ongoing CPD [tmp_RES_454	10 Attachmont R Eab via	wlEab 2024	

J:\SECTION\ALLSTAFF\Resolution\TEMP-RES\MTC\RES-4540_ongoing_CRP\[tmp-RES-4540_Attachment-B_Feb.xlsx]Feb 2024



Metropolitan Transportation Commission

Legislation Details (With Text)

File #:	24-0140	Version:	1	Name:	
Туре:	Report			Status:	Commission Consent
File created:	1/4/2024			In control:	Programming and Allocations Committee
On agenda:	2/14/2024			Final action:	
Title:					d 4632. Allocation of \$7.6 million in Regional Measure Isportation Agency and Bay Area Toll Authority.
Sponsors:					
Indexes:					
Code sections:					
Attachments:					15 Revised 4631 4632 RM3 Allocations.pdf
	<u>6e_24-0140_</u> A	Attachment_/	<u> Ca</u>	apital_Expenditu	re_Plan_Tracker.pdf
	<u>6e_24-0140_</u>	Attachment_E	3_RI	M3_February 20	24_Project_Summaries.pdf
	<u>6e_24-0140_N</u>	<u>/ITC_Resolu</u>	tion	No_4615_Revis	ed.pdf
	<u>6e 24-0140 N</u>	ATC Resolution	tion	No 4631 Revis	ed.pdf
	6e 24-0140 N	ATC Resolu	tion	No 4632.pdf	
	2e 24-0140 S	Summary Sh	neet	Resolutions 46	15 Revised 4631 4632 RM3 Allocations.pdf
	2e 24-0140 A	Attachment A	A Ca	apital Expenditu	re Plan Tracker.pdf
	2e 24-0140 A	Attachment	B RI	M3 February 20	24 Project Summaries.pdf
				No 4615 Revis	
				No 4631 Revis	
	<u>2e 24-0140 N</u>				
Date	Ver. Action By	,		Act	ion Result

Subject:

MTC Resolution Nos. 4615, Revised, 4631, and 4632. Allocation of \$7.6 million in Regional Measure 3 capital funds to San Francisco Municipal Transportation Agency and Bay Area Toll Authority.

Presenter:

Julieth Ortiz

Recommended Action:

Commission Approval

Attachments: List any attachments.

Metropolitan Transportation Commission

Programming and Allocations Committee

February 14, 2024

Agenda Item 2e - 24-0140

MTC Resolution Nos. 4615, Revised, 4631, and 4632. Allocation of \$7.6 million in Regional Measure 3 (RM3) capital funds to San Francisco Municipal Transportation Agency (SFMTA) and Bay Area Toll Authority (BATA)

Subject:

Recommended allocation of \$7.6 million in RM3 capital funds to San Francisco Municipal Transportation Agency and Bay Area Toll Authority.

Background:

Bay Area voters approved Regional Measure 3 (RM3) on June 5, 2018, and on December 19, 2018, the Bay Area Toll Authority (BATA) adopted a toll schedule phasing in the resulting toll increase. BATA implemented the first and second dollars of the toll increase on January 1, 2019, and January 1, 2022, respectively.

MTC Resolution No. 4404, Revised, establishes policies and procedures to guide the delivery of capital projects funded by RM3. The overall RM3 capital expenditure program in statute is listed in Attachment A, including Commission-programmed subprojects, Letters of No Prejudice (LONPs), and allocations. To date, the RM3 Capital Program has made a total of \$904.8 million dollars in allocations.

February RM3 Allocation Recommendation

Staff recommends approval of \$7.58 million in RM3 allocations to four projects. The table below shows the recommended projects for allocation this month; summaries of each request are included in Attachment B, and further detail is found in each allocating resolution.

Project Sponsor	RM3 Proj. #/ MTC Res. No.	Project Title	LONP Amount (\$millions)	Allocation Request Amount (\$millions)
SFMTA	#10.4 4615	Kirkland Electrification	\$-	\$3.80
SFMTA	#10.5 4615	Battery Electric Bus procurement	\$-	\$2.38
BATA	#25.2 4631	I-580 Richmond Parkway Interchange Operational Improvements	\$-	\$0.95

BATA	#25.3 4632	Cutting Boulevard Transit Improvements	\$-	\$0.45
		Total	\$-	\$7.58

Issues:

None.

Recommendations:

Refer MTC Resolution Nos. 4615, Revised, 4631, and 4632 to the Commission for approval.

Attachments:

- Attachment A: RM3 Capital Expenditure Plan Tracker
- Attachment B: RM3 Allocation Project Summaries
- MTC Resolution No. 4615, Revised
 Attachments A D
- MTC Resolution No. 4631, Revised
 Attachments A D
- MTC Resolution No. 4632, Revised
 Attachments A D

And Fremie

Andrew B. Fremier

Regional Measure 3 Capital Expenditure Plan (with Current-Month Proposed Allocations in **Bold**)

Project	Project Title ^{1,2}	Funding	Project Sponsor/	LONP Issued	³ Allocated	Allocating	Most Recent
No.		Amount (\$M)	Implementing Agency ^{1,2}	(\$M)	Amount ⁴ (\$M)	Resolution	Allocation Date ⁴
1	BART Expansion Cars	\$ 500	0 BART				
2	Bay Area Corridor Express Lanes	\$ 300					
	I-80 Express Lanes in Solano County		STA	\$ 70.	4 \$ 70.4	4591	6/26/2023
	I-80 Express Lanes in Solano County (Toll System)	\$85	BAIFA	\$ 31.		4592	6/26/2023
2.3	I-680 Southbound Express Lanes in Alameda County	\$ 80	ACTC	\$ 80.	0 \$ 80.0	4597	7/26/2023
2.4	US 101 Express Lanes: I-380 to Santa Clara County Line	\$ 75	SMCTA				
2.X	Reserve	\$ 60	ACTC				
3	Goods Movement and Mitigation	\$ 160	MTC/ACTC				
3.1	GoPort 7th St Grade Separation East	\$ 55	ACTC	\$ 55.	0 \$ 55.0	4598	7/26/2023
3.2	Railroad Safety Enhancement Program	\$ 25	ACTC				
3.3	Neighborhood and Railroad Safety Improvements Near the Port of Oakland	\$ 55	City of Oakland				
3.X	Remaining GoPort projects	\$ 25					
4	San Francisco Bay Trail / Safe Routes to Transit	\$ 150	МТС				
5	Ferry Enhancement Program	\$ 300	WETA				
5.1	Mission Bay Ferry Landing	\$ 25	WETA	\$ 25.	0 \$ 0.7	4614	11/15/2023
6	BART to San Jose Phase 2	\$ 375	VTA				
7	Sonoma-Marin Area Rail Transit (SMART)	\$ 40	SMART	\$ 5	0		
8	Capitol Corridor	\$ 90	ССЈРА				
9	Caltrain Downtown Extension	\$ 325	TJPA		\$ 100.7	4612	11/15/2023
10	Muni Fleet Expansion & Facilities	\$ 140	SFMTA				
10.1	Potrero Modernization Project		SFMTA		\$ 3.5		12/20/2023
10.2	Light Rail Vehicle (LRV) Procurement		SFMTA		\$ 6.5		1/24/2023
10.3	40'/60' hybrid buses		SFMTA		\$ 27.0		1/24/2023
10.4	Kirkland Electrification		SFMTA		\$ 3.8		2/28/2024
10.5	Battery Electric Bus procurement		SFMTA		\$ 2.38		2/28/2024
11	Core Capacity Transit Improvements	\$ 140	MTC/ACTC/AC Transit				
12	AC Transit Rapid Bus Corridor Improvements	\$ 100	AC Transit/ACTC				
12.1	Telegraph Rapid		AC Transit		\$ 2.7	4613	11/15/2023

Project	Project Title ^{1,2}	Funding	Project Sponsor/	LONP Issued ³		Allocated		Allocating	Most Recent	
No.		Amount (\$M)	Implementing Agency ^{1,2}	(\$M)		Amo	unt ⁴ (\$M)	Resolution	Allocation Date ⁴	
12.2	Quick Build Transit Priority Projects		AC Transit			\$	1.5	4613	12/20/2023	
13	Transbay Rail Crossing	\$ 50	BART							
14	Tri-Valley Transit Access Improvements	\$ 100	MTC /tbd							
15	Eastridge to BART Regional Connector	\$ 130	VTA			\$	130.0	4596	7/26/2023	
16	San Jose Diridon Station	\$ 100	VTA	\$	30.0	\$	30.0	4608		
17	Dumbarton Corridor Improvements	\$ 130	BATA/ACTC/ SMCTD/SMCTA							
18	Highway 101/ State Route 92 Interchange	\$ 50	C/CAG/ SMCTA							
18.1	101/92 Area Improvements Project		SMCTA	\$	0.025					
18.2	101/92 Direct Connector Project		SMCTA	\$	2.0	\$	2.0	4599	7/26/2023	
19	Contra Costa I-680/SR-4 Interchange Improvements	\$ 210	ССТА							
19.1	I-680/SR-4 Interchange Improvement Phase 1 and 2A	\$ 8	ССТА	\$	8.0	\$	13.0	4586	6/26/2023	
20	Highway 101-Marin/Sonoma Narrows	\$ 120	TAM/SCTA							
20.1	Marin Segment	\$ 88	TAM	\$	88.0	\$	88.0	4593	6/26/2023	
	Solano County I-80/I-680/SR-12 Interchange Project	\$ 150	STA	\$	18.6					
21.1	Solano County I-80/I-680/SR-12 Interchange Project (Package 2)		STA			\$	3.7	4594	12/20/2023	
21.2	Solano County I-80/I-680/SR-12 Interchange Project (Package 5)		STA			\$	10.0	4594	12/20/2023	
22	Interstate 80 Westbound Truck Scales	\$ 105	STA	\$	5.3	\$	30.7	4595	6/26/2023	
23	State Route 37 Improvements	\$ 100	TAM/NVTA/STA/SCTA							
23.1	SR 37 and Fairgrounds Drive Interchange	\$ 15	STA			\$	15.0	4602	7/26/2023	
	Interim Segment B - PAED & PS&E	\$ 20	SCTA	\$	-	\$	6.0	4607	10/25/2023	
	Hwy 37/121 Improvements - PAED	\$ 4	SCTA							
	Segments A1 & A2 Levee Study	3								
23.5	Segment A & B Improvements	\$ 58	SCTA/TAM							
24	San Rafael Transit Center	\$ 30	GGBHTD							
25	Richmond-San Rafael Bridge Access Improvements	\$ 210	BATA/CCTA/TAM							
25.1	US-101/I-580 Direct Connector	\$ 135	TAM	\$	5.6	Ś	7.8	4606	10/25/2023	

Project No.	Project Title ^{1,2}	Fund Amoun	•	Project Sponsor/ Implementing Agency ^{1,2}	LONP (\$M)	Issued ³	Allocated Amount ⁴ (\$M)		Allocating Resolution	Most Recent Allocation Date ⁴
25.2	I-580 Richmond Parkway Interchange Operational Improvements	\$	7	BATA/CCTA			\$	0.95	4631	2/28/2024
25.3	Cutting Boulevard Transit Improvements	\$	3	BATA			\$	0.45	4632	2/28/2024
26	North Bay Transit Improvements	\$	100	MTC						
26.1	Vine Transit Maintenance Facility	\$	20	NVTA	\$	20.0	\$	20.0	4584	6/26/2023
26.2	Solano Rail Hub	\$	2	STA			\$	2.0	4584	7/26/2023
26.3	County Connection Bus Replacements	\$	5	СССТА			\$	5.0	4584	9/27/2023
26.X	Solano Projects TBD	\$	18	STA						
26.X	Contra Costa Projects TBD	\$	15	ССТА						
26.X	Sonoma Projects TBD	\$	20	SCTA						
26.X	Marin Projects TBD	\$	20	TAM						
27	State Route 29	\$	20	NVTA	\$	20.0	\$	20.0	4583	6/26/2023
28	Next-Generation Clipper Transit Fare Payment System	\$	50	МТС	\$	30.0	\$	50.0	4609	11/15/2023
29	I-680/I-880/Route 262 Freeway Connector	\$	15	ACTC	\$	10.0	\$	10.0	4601	7/26/2023
30	I-680/SR 84 Interchange Reconstruction Project	\$	85	ACTC	\$	85.0	\$	85.0	4600	7/26/2023
31	I-80 Transit Improvements	\$	25	ССТА						
32	Byron Highway Vasco Road Airport Connector	\$	10	ССТА						
33	Vasco Road Safety Improvements	\$	15	ССТА						
34	East Contra Costa County Transit Intermodal Center	\$	15	ССТА						
34.1	Mokelumne Trail Bicycle/Pedestrian Overcrossing of SR-4	\$	14	ССТА	\$	13.0	\$	14.0	4585	1/24/2024
35	I-680 Transit Improvements	\$	10	ССТА						
35.1	Martinez Amtrak & Walnut Creek BART Shared Mobility Hubs									
35.X	I-680 Bus on Shoulder									
35.X	Bollinger Canyon Road Shared Mobility Hub									
Total		\$	4,450		\$	602.1	Ś	912.4		

Regional Measure 3 Capital Expenditure Plan (with Current-Month Proposed Allocations in **Bold**)

Regional Measure 3 Capital Expenditure Plan (with Current-Month Proposed Allocations in **Bold**)

Project	Project Title ^{1,2}	Funding	Project Sponsor/	LONP Issued ³	Allocated	Allocating	Most Recent
No.		Amount (\$M)	Implementing Agency ^{1,2}	(\$M)	Amount ⁴ (\$M)	Resolution	Allocation Date ⁴

<u>Notes</u>

1 For full legislated project description and project sponsor language, please refer to California Streets and Highways Code Section 30914.7, https://leginfo.legislature.ca.gov/faces/codes_displaySection.xhtml?lawCode=SHC§ionNum=30914.7.

Sub-projects are indicated with shading. Sub-project designation has been made under MTC Res. No. 4411 for MTC/BATA/BAIFA sponsored programmatic categories, and/or under MTC Res. No. 4412 for LONPs, and/or in allocating resolutions. Project 23 subprojects are as agreed upon by SR 37 Policy Committee, which includes representatives from the four project sponsor county transportation authorities.

3 LONPs have been issued under MTC Res. No. 4412

4 Inclusive of current month requests, which are indicated in **bold font**.

February 2024 Recommended RM3 Allocation – Project Summaries

MUNI Fleet Expansion and Facilities Projects

RM3 provides \$140 million in toll funds to RM3 Project 10, MUNI Fleet Expansion and Facilities. This RM3 programmatic category funds replacement and expansion of the San Francisco Municipal Transportation Agency's MUNI vehicle fleet and associated facilities. Two allocations under this category are proposed this month:

SFMTA – Kirkland Yard Electrification Project (3.8 million)

The Kirkland Yard Electrification Project (Project 10.4) proposes to upgrade Kirkland Yard to store, maintain, and charge 111 40' Battery Electric Buses (BEBs) at the existing bus facility. Kirkland Yard currently stores, maintains, fuels, and services 88 40' hybrid buses. The project site is in the Fisherman's Wharf area of San Francisco. The BEB facility would be built in one phase to provide unencumbered site access to expedite construction. The proposed project would increase the capacity of the Kirkland yard facility from an estimated 88 to approximately 111 buses and transition from storing, maintaining, fueling, and servicing diesel hybrids to a BEB-only facility. To accommodate these extra buses, the existing Operations Building and trailer would be demolished and replaced with new office trailers on the west side of the site. A new electric vehicle (EV) charging system using overhead inverted pantograph chargers would be installed. The \$3.8 million in RM3 funds will fully pay for the proposed project's environmental phase (\$1.4M) and early Design stage costs (\$2.4M). The Design stage funding will support the development of a Request for Qualifications/Proposals to implement an alternate project delivery method that will use a progressive design build (PDB) construction contract. The selected PDB firm will provide the final design and construct the Kirkland Yard Facility for the SFMTA.

SFMTA – Battery Electric Bus Procurement Project (\$2.38 million)

With this project (Project 10.5), SFMTA will purchase six 60' and twelve 40' battery electric buses (BEBs), along with all required accessories, and deploy the vehicles in revenue service as replacements for eighteen 40' hybrid buses. The BEBs shall be

procured from multiple manufacturers through statewide procurement contracts or as options through existing procurement contracts, as authorized under Federal Transit Administration statutes and regulations. Vehicles are anticipated to be procured from two manufacturers: Gillig and New Flyer. The SFMTA would like to evaluate Gillig's 40' BEBs, as these were not available during the time of the 40' battery bus pilot program. The other vehicles in the procurement will be provided by New Flyer as it has demonstrated the best overall performance in the battery bus pilot program. The total project cost is estimated at \$44,116,000. The project scope does not include the required charging infrastructure needed to accommodate the eighteen BEBs. The \$2.38 million in RM3 funds will support the project's design phase, estimated at \$3,085,000, so that RM3 funds will be paying for 77.2% of design costs. The BEB procurement design phase will need to address working with multiple vendors, two types of 40' BEBs (one from New Flyer, one from Gillig) and 60' BEBs from New Flyer. As with most technology-driven projects, the design phase will carry into the procurement phase of the project.

Richmond-San Rafael Bridge Access Improvements Projects

RM3 provides \$210 million in toll funds to RM3 Project 25, the Richmond-San Rafael Bridge Access Improvements project. Two allocations under this project are proposed this month:

BATA – I-580 Richmond Parkway Interchange Operational Improvements (\$0.95 million)

RM3 provides \$210 million in toll funds to RM3 Project 25, the Richmond-San Rafael Bridge Access Improvements project. The Bay Area Toll Authority (BATA) is the project sponsor for RM3 Project 25.2, I-580 Richmond Parkway Interchange Operational Improvements in Contra Costa County. The Richmond Parkway Improvement project is part of a suite of near-term strategies to improve travel options across the bridge corridor in Contra Costa County. The I-580 Richmond Parkway Interchange Operational Improvements project will identify and implement infrastructure improvements on Richmond Parkway in the City of Richmond to address traffic congestion as local and regional traffic attempt to access westbound I-580. The project will begin the environmental phase in June 2024 and is on track to be completed by September 2024. BATA requests allocation of \$0.95 million in environmental funds to complete the environmental phase.

BATA – Cutting Boulevard Transit Improvements (\$0.45 million)

The Bay Area Toll Authority (BATA) is the project sponsor for RM3 Project 25.3, Cutting Boulevard Transit Improvements in Contra Costa County. The Cutting Boulevard Transit Improvements project is part of a suite of near-term strategies to improve travel options across the bridge corridor in Contra Costa County. The Cutting Boulevard Transit Improvements project will improve transit access and operations in the corridor by implementing Transit Signal Priority (TSP) and bus stop improvements along Cutting Boulevard in the City of Richmond for the Golden Gate Transit Route 580, which serves travel across the Richmond-San Rafael Bridge.

The project will begin the environmental phase upon receiving the allocation and is on track to be completed by July 2024. BATA requests allocation of \$0.45 million in environmental funds to complete the environmental phase.

Date: December 20, 2023 W.I.: 1255 Referred by: PAC Revised: 1/24/24-C; 2/28/24-C

ABSTRACT

Resolution No. 4615, Revised

This resolution approves the allocation of Regional Measure 3 funds for Muni Fleet Expansion & Facilities Program, sponsored by San Francisco Municipal Transportation Agency.

This Resolution includes the following attachments:

Attachment A – Allocation Summary Attachment B – Conditions of Allocation Attachment C – Project and Subproject Details, Funding Plan, and Schedule) Attachment D – RM3 Cash Flow Plan

This resolution allocates \$3.5 million in RM3 funds to the San Francisco Municipal Transportation Agency (SFMTA) for the construction phase of the Potrero Modernization Project.

This resolution was revised on January 24, 2024, to allocate \$33.5 million in RM3 funds to SFMTA for the construction phase of the Light Rail Vehicle (LRV) Procurement project (\$6.5 million) and 40'/60' hybrid buses project (\$27 million).

This resolution was revised on February 28, 2024 to allocate \$6.2 million in RM3 funds to SFMTA for the environmental and early design phases for the Kirkland Yard Electrification Project (\$3.8 million), and for the design phase for the Battery Electric Bus Procurement Project (\$2.38 million).

Further discussion of this action is contained in the Programming and Allocations Summary Sheet dated December 13, 2023, January 10, 2024 and February 14, 2024.

Date: December 20, 2023 W.I.: 1255 Referred by: PAC

RE: <u>Approval of Allocation of Regional Measure 3 Funds for Muni Fleet Expansion &</u> <u>Facilities Program.</u>

METROPOLITAN TRANSPORTATION COMMISSION RESOLUTION NO. 4615

WHEREAS, the Metropolitan Transportation Commission (MTC) is the regional transportation planning agency for the San Francisco Bay Area pursuant to Government Code Section 66500 *et seq.*; and

WHEREAS, Streets and Highways Code Sections 30950 *et seq.* created the Bay Area Toll Authority ("BATA") which is a public instrumentality governed by the same board as that governing MTC; and

WHEREAS, on June 5, 2018, a special election was held in the City and County of San Francisco, and the Counties of Alameda, Contra Costa, Marin, Napa, San Mateo, Santa Clara, Solano, and Sonoma (individually, each a "County" and, collectively, the "Counties") to approve a toll increase of three dollars (\$3.00) phased in over time, including a one dollar (\$1.00) toll increase on January 1, 2019, a one dollar (\$1.00) toll increase on January 1, 2022, and a one dollar (\$1.00) toll increase on January 1, 2025, for vehicles traveling on the state-owned bridges located in the San Francisco Bay Area ("Regional Measure 3"); and

WHEREAS, on September 26, 2018, BATA adopted Resolution No. 126 accepting certified statements from the Registrar of Voters of the City and County of San Francisco and each of the Counties and observing that a majority of all voters voting on Regional Measure 3 ("RM3") at such special election voted affirmatively for RM3; and

WHEREAS, RM3 establishes the RM3 Expenditure Plan and identifies specific capital projects and programs and operating programs eligible to receive RM3 funding as identified in Sections 30914.7(a) and (c) of the California Streets and Highways Code; and

WHEREAS, BATA shall fund the projects of the RM3 Expenditure Plan by bonding or transfers to MTC; and

ABSTRACT MTC Resolution No. 4615 Page 2

WHEREAS, MTC adopted RM3 Policies and Procedures for the implementation of the RM3 Expenditure Plan, specifying the allocation criteria and project compliance requirements for RM3 funding (MTC Resolution No. 4404, Revised); and

WHEREAS, the Muni Fleet Expansion & Facilities Program is identified as capital project number 5 under the RM3 expenditure plan and is eligible to receive RM3 funding as identified in Streets and Highways Code Sections 30914.7(a); and

WHEREAS, the San Francisco Municipal Transportation Agency (SFMTA) is the project sponsors for the Program; and

WHEREAS, SFMTA has submitted a request for the allocation of RM3 funds for the Potrero Modernization Project; and

WHEREAS, SFMTA has submitted an initial Project Report (IPR), as required pursuant to Streets and Highways Code Section 30914.7(d); and

WHEREAS, Attachment A to this resolution, attached hereto and incorporated herein as though set forth at length, lists the project and phase for which the SFMTA is requesting RM3 funding and the amount recommended for allocation by MTC staff; and

WHEREAS, Attachment B to this resolution, attached hereto and incorporated herein as though set forth at length, lists the required project specific conditions which must be met prior to execution of the allocation and any reimbursement of RM3 funds; and

WHEREAS, Attachment C to this resolution, attached hereto and incorporated herein as though set forth at length, includes MTC staff's review of SFMTA's IPR for each project; and

WHEREAS, Attachment D attached hereto and incorporated herein as though set forth at length, lists the cash flow of RM3 funds and complementary funding for the deliverable RM3 project segment or product; and

WHEREAS, the claimants to which funds are allocated under this resolution have certified that the projects and purposes listed and recorded in Attachment A are in compliance ABSTRACT MTC Resolution No. 4615 Page 3

with the requirements of the California Environmental Quality Act (Public Resources Code Section 21000 et seq.), and with the State Environmental Impact Report Guidelines (14 California Code of Regulations Section 15000 et seq.); now, therefore, be it

<u>RESOLVED</u>, that MTC approves MTC staff's review of SFMTA's IPR for each project as set forth in Attachment C; and, be it further

<u>RESOLVED</u>, that MTC approves the allocation and reimbursement of RM3 funds in accordance with the amount, reimbursement schedule, and allocation expiration dates for the phases and activities as set forth in Attachment A; and, be it further

<u>RESOLVED</u>, that the allocation and reimbursement of RM3 funds as set forth in Attachment A are conditioned upon SFMTA complying with the provisions of the RM3 Policies and Procedures as set forth at length in MTC Resolution No. 4404, Revised; and, be it further

<u>RESOLVED</u>, that the allocation and reimbursement of RM3 funds are further conditioned upon the project specific conditions set forth in attachment B; and, be it further

<u>RESOLVED</u>, that the allocation and reimbursement of RM3 funds as set forth in Attachment A are conditioned upon the availability and expenditure of any complementary funding as set forth in Attachment D; and, be it further

<u>RESOLVED</u>, that a certified copy of this resolution shall be forwarded to the project sponsor.

ABSTRACT MTC Resolution No. 4615 Page 4

METROPOLITAN TRANSPORTATION COMMISSION

Alfredo Pedroza, Chair

The above resolution was entered into by the Metropolitan Transportation Commission at a duly called and noticed meeting held in San Francisco, California and at other remote locations, on December 20, 2023.

February 28, 2024 Attachment A-4 MTC Resolution No. 4615, Revised Page 1 of 10



Regional Measure 3

Allocation of Funds Allocation Summary

RM3 Project Number	10.4
Project Title	Kirkland Bus Yard Electrification
Project Sponsor	San Francisco Municipal Transportation Agency

Activities to be funded with Allocation #1:

This allocation will fully pay for the proposed project's environmental phase (\$1,415,000) and early Design stage costs (\$2,400,000). The Design stage funding will support the development of a Request for Qualifications/Proposals to implement an alternate project delivery method that will use a progressive design build (PDB) construction contract. The selected PDB firm will provide the final design and construct the Kirkland Yard Facility for the SFMTA.

Allocation	Approval		Reimbursement	Expiration		Allocation
Instruction No.	Date	Phase	Year	Date		Amount
24461504	28-Feb-24	ENV/PSE	FY 2023-24	30-Jun-25		3,815,000
			Cumulative Total - A	llocation 1	\$	3,815,000
			Cumulative Total - P	roiect 10 4	Ś	3,815,000



Regional Measure 3 Allocation of Funds

Attachment B-4 MTC Resolution No. 4615, Revised Page 2 of 10

February 28, 2024

Conditions of Allocation

RM3 Project Number	10.4
Project Title	Kirkland Bus Yard Electrification
Project Sponsor	San Francisco Municipal Transportation Agency

The allocation and reimbursement of RM3 funds for the above project are conditioned upon the following:

Conditions	Conditions of Allocation #1					
This allocat	tion is contingent upon completion of the following:					
1	l None.					



Regional Measure 3

Allocation of Funds

IPR Review (Project and Subproject Details, Funding Plan, and Schedule)

RM3 Project Number	10.4						
Project Title	Kirkland Bus Yard Electrification						
Lead Sponsor(s)	Other Sponsor(s)	Implementing Agency					
San Francisco Municipal Transportation Agency		SFMTA					
(SFMTA)							
Legislated Project Description		RM3 Legislated Funding (in \$1,000s)					
(10) MUNI Fleet Expansion and Facilities. Fund replac	ement and expansion of the San Francisco	\$140,000					
Municipal Transportation Agency's MUNI vehicle flee	t and associated facilities. The project sponsor is						
the San Francisco Municipal Transportation Agency. (Dne hundred forty million dollars						
(\$140,000,000).							
Spansor Dragramming and Allocation Dequast Action	•						
Sponsor Programming and Allocation Request Action							
Approval of the Initial Project Report and Allocation F	Request by the SFMTA Board of Directors on Janu	ary 16th, 2024.					
Detailed Project/Subproject Description							
The Kirkland Yard Electrification Project proposes to ι	Ingrade Kirkland Yard to store maintain and cha	rge 111 40' Battery Electric Buses (BEBs) at th					
existing bus facility. The proposed project would incre							
and transition from storing, maintaining, fueling, and		-					
Operations Building and trailer would be demolished	•						
charging system using overhead inverted pantograph	-	switch gears, and charging cabinets would be					
installed on new raised concrete islands between bus							

February 28, 2024 Attachment C-4 MTC Resolution No. 4615, Revised Page 4 of 10

Regional Measure 3

Allocation of Funds

IPR Review (Project and Subproject Details, Funding Plan, and Schedule)

RM3 Project Number	10.4
Project Title	Kirkland Bus Yard Electrification
Project Sponsor	San Francisco Municipal Transportation Agency

	Project Funding Plan			Project Sched	ule
Phase	Funding Source	Committed? (Yes/No)	Amount (\$1,000s)	Start	End
ENV	RM3	Yes	\$ 1,415		
			\$ 1,415	12/1/2022	3/1/2025
PSE	RM3	Yes	\$ 5,094		
	SB1 SGR	Yes	\$ 669		
	Ргор К	Yes	\$ 1,073		
	Prop L	No	\$ 5,496		
			\$ 12,332	10/1/2023	7/1/2025
ROW					
				N/A	N/A
CON	RM3	Yes	\$ 17,393		
	Low Carb Fuel Standard Fund	Yes	\$ 503		
	FTA 5307	No	\$ 31,561		
	FTA Low/No (Construction)	No	\$ 12,500		
	Developer Fees	Yes	\$ 688		
	General Fund Prop B Transit	Yes	\$ 15,396		
	SB1 SGR	Yes	\$ 17,327		
	SFMTA Capital Funds	No	\$ 44,437		
			\$ 139,805	12/1/2025	8/1/2027
	Capital Funding Total		\$ 153,552		

February 28, 2024 Attachment D-4 MTC Resolution No. 4615, Revised Page 5 of 10



Regional Measure 3

Allocation of Funds

Cash Flow Plan

RM3 Project Number	10.4
Project Title	Kirkland Bus Yard Electrification
Project Sponsor	San Francisco Municipal Transportation Agency

Cash Flow Plan for RM3 Deliverable Segment(s) - Funding by planned year of expenditure

											l	uture	To	tal Amount
Funding Source	Phase	1	Prior	2	2022-23	2	2023-24	2024-25	:	2025-26	со	mmitted	(\$ ⁻	thousands)
RM-3	ENV					\$	400	\$ 1,015					\$	1,415
													\$	-
													\$	-
ENV Subtotal				\$	-	\$	400	\$ 1,015	\$	-	\$	-	\$	1,415
RM 3	PSE					\$	1,200	\$ 1,200	\$	2,694			\$	5,094
SB1 SGR	PSE			\$	100	\$	80	\$ 489					\$	669
Prop K	PSE			\$	8	\$	800	\$ 265					\$	1,073
Prop L	PSE							\$ 1,266	\$	4,230			\$	5,496
PSE Subtotal		\$	-	\$	108	\$	2,080	\$ 3,220	\$	6,924	\$	-	\$	12,332
ROW Subtotal	-												\$	-
RM-3	CON								\$	9,393	\$	8,000	\$	17,393
Low Carbon Fuel Stand	CON										\$	503	\$	503
FTA 5307	CON								\$	15,249	\$	16,312	\$	31,561
FTA Low/No	CON										\$	12,500	\$	12,500
Developer Fees	CON								\$	688	\$	-	\$	688
General Fund Prop B T	CON								\$	6,135	\$	9,261	\$	15,396
SB1 SGR	CON								\$	5,841	\$	11,486	\$	17,327
SFMTA Capital Fund	CON								\$	38,687	\$	5,750	\$	44,437
													\$	-
													\$	-
CON Subtotal		\$	-	\$	-	\$	-	\$ -	\$	75,993	\$	63,812	\$	139,805
RM 3 Funding Subtota	1	\$	-	\$	-	\$	1,600	\$ 2,215	\$	12,087	\$	8,000	\$	23,902
Capital Funding Total		\$	-	\$	108	\$	2,480	\$ 4,235	\$	82,917	\$	63,812	\$	153,552

February 28, 2024 Attachment A-5 MTC Resolution No. 4615, Revised Page 6 of 10



Regional Measure 3

Allocation of Funds Allocation Summary

RM3 Project Number	10.5
Project Title	Battery Electric Bus Procurement
Project Sponsor	San Francisco Municipal Transportation Agency

Activities to be funded with Allocation #1:

This allocation will support the project's design phase, estimated at total cost of \$3,085,000, so that RM3 funds will be paying for 77.2% of design costs. The BEB procurement design phase will need to address working with multiple vendors, two types of 40' BEBs (one from New Flyer, one from Gillig) and 60' BEBs from New Flyer. As with most technology-driven projects, the design phase will carry into the procurement phase of the project

Allocation	Approval		Reimbursement	Expiration		Allocation
Instruction No.	Date	Phase	Year	Date		Amount
24461505	28-Feb-24	PSE	FY 2023-24	30-Jun-26		2,381,00
			Cumulative Total - A	location 1	\$	2,381,000
			Cumulative Total - Pr	oiect 10 5	Ś	2,381,000



Regional Measure 3 Allocation of Funds

Conditions of Allocation

RM3 Project Number	10.5
Project Title	Battery Electric Bus Procurement
Project Sponsor	San Francisco Municipal Transportation Agency

The allocation and reimbursement of RM3 funds for the above project are conditioned upon the following:

Conditions of Allocation #1 This allocation is contingent upon completion of the following:	

February 28, 2024 Attachment C-5 MTC Resolution No. 4615, Revised Page 8 of 10



Regional Measure 3

Allocation of Funds

IPR Review (Project and Subproject Details, Funding Plan, and Schedule)

RM3 Project Number	10.5						
Project Title	Battery Electric Bus Procurement						
Lead Sponsor(s)	Other Sponsor(s)	Implementing Agency					
San Francisco Municipal Transportation Agency		SFMTA					
(SFMTA)							
Legislated Project Description		RM3 Legislated Funding (in \$1,000s)					
(10) MUNI Fleet Expansion and Facilities. Fund replac Municipal Transportation Agency's MUNI vehicle flee the San Francisco Municipal Transportation Agency. C (\$140,000,000).	t and associated facilities. The project sponsor is	\$140,000					
Sponsor Programming and Allocation Request Action	1						
Approval of the Initial Project Report and Allocation R	equest by the SFMTA Board of Directors on Janu	ary 16th, 2024.					
Detailed Project/Subproject Description							
SFMTA will purchase six 60' and twelve 40' battery ele service as replacements for eighteen 40' hybrid buses contracts or as options through existing procurement Vehicles are anticipated to be procured from two man were not available during the time of the 40' battery has demonstrated the best overall performance in the	The BEBs shall be procured from multiple many contracts, as authorized under Federal Transit A nufacturers: Gillig and New Flyer. The SFMTA wo bus pilot program. The other vehicles in the proc	ufacturers through statewide procurement dministration statutes and regulations. uld like to evaluate Gillig's 40' BEBs, as these urement will be provided by New Flyer as it					

February 28, 2024 Attachment C-5 MTC Resolution No. 4615, Revised Page 9 of 10

Regional Measure 3

Allocation of Funds

IPR Review (Project and Subproject Details, Funding Plan, and Schedule)

RM3 Project Number	10.5
Project Title	Battery Electric Bus Procurement
Project Sponsor	San Francisco Municipal Transportation Agency
Project Funding Plan	Project Schodule

	Project Funding Plan			Project Sched	ule
Phase	Funding Source	Committed? (Yes/No)	Amount (\$1,000s)	Start	End
ENV					
			\$-	1/1/2023	6/1/2024
PSE	RM 3	Yes	\$ 2,381		
	Transportation Sustainability Fee	Yes	\$ 388		
	Low Carbon Fuel Standards (LCFS)	Yes	\$ 316		
			\$ 3,085	6/1/2024	9/1/2025
ROW					
				N/A	N/A
CON	RM 3	Yes	\$ 12,374		
	FTA - TCP	No	\$ 18,657		
	Prop L	Yes	\$ 10,000		
			\$ 41,031	3/1/2026	6/31/2027
	Capital Funding Total		\$ 44,116		



Regional Measure 3

February 28, 2024 Attachment D-5 MTC Resolution No. 4615, Revised Page 10 of 10

Allocation of Funds

Cash Flow Plan

RM3 Project Number	10.5
Project Title	Battery Electric Bus Procurement
Project Sponsor	San Francisco Municipal Transportation Agency

Cash Flow Plan for RM3 Deliverable Segment(s) - Funding by planned year of expenditure

									F	uture	Tot	al Amount
Funding Source	Phase	Р	rior	2	022-23	2023-24	2024-25	2025-26	COI	nmitted	(\$ t	housands)
	ENV										\$	-
											\$	-
											\$	-
ENV Subtotal				\$	-	\$ -	\$ -	\$ -	\$	-	\$	-
RM 3	PSE					\$ 800	\$ 1,566	\$15			\$	2,381
Transportation Sustain	PSE			\$	388						\$	388
Low Carbon Fuel Stand	PSE			\$	12	\$ 304					\$	316
											\$	-
PSE Subtotal		\$	-	\$	400	\$ 1,104	\$ 1,566	\$ 15	\$	-	\$	3,085
ROW Subtotal											\$	-
RM 3	CON							\$ 6,740	\$	5,634	\$	12,374
Prop L	CON							\$ 4,000	\$	6,000	\$	10,000
FTA TCP	CON						\$ 8,000	\$ 10,657			\$	18,657
CON Subtotal		\$	-	\$	-	\$ -	\$ 8,000	\$ 21,397	\$	11,634	\$	41,031
RM 3 Funding Subtota]	\$	-	\$	-	\$ 800	\$ 1,566	\$ 6,755	\$	5,634	\$	14,755
Capital Funding Total		\$	-	\$	400	\$ 1,104	\$ 9,566	\$ 21,412	\$	11,634	\$	44,116

Date: February 28, 2024 W.I.: 1255 Referred by: PAC

ABSTRACT

Resolution No. 4631

This resolution approves the allocation of Regional Measure 3 funds for I-580 Richmond Parkway Interchange Operational Improvements project in Contra Costa County, sponsored by the Bay Area Toll Authority (BATA).

This Resolution includes the following attachments:

Attachment A – Allocation Summary and Conditions of Allocation Attachment B – Project and Subproject Details Attachment C – Project Funding Plan and Schedule Attachment D – RM3 Deliverable Segment/Product Cash Flow Plan

This resolution allocates \$0.95 million in RM3 funds to the environmental phase for the I-580 Richmond Parkway Interchange Operational Improvements project in Contra Costa County.

Further discussion of this action is contained in the Programming and Allocations Summary Sheet dated February 14, 2024.

Date: February 28, 2024 W.I.: 1255 Referred by: PAC

RE: <u>Approval of Allocation of Regional Measure 3 Funds for I-580 Richmond Parkway</u> <u>Interchange Operational Improvements project in Contra Costa County.</u>

METROPOLITAN TRANSPORTATION COMMISSION RESOLUTION NO. 4631

WHEREAS, the Metropolitan Transportation Commission (MTC) is the regional transportation planning agency for the San Francisco Bay Area pursuant to Government Code Section 66500 *et seq.*; and

WHEREAS, Streets and Highways Code Sections 30950 *et seq.* created the Bay Area Toll Authority ("BATA") which is a public instrumentality governed by the same board as that governing MTC; and

WHEREAS, on June 5, 2018, a special election was held in the City and County of San Francisco, and the Counties of Alameda, Contra Costa, Marin, Napa, San Mateo, Santa Clara, Solano, and Sonoma (individually, each a "County" and, collectively, the "Counties") to approve a toll increase of three dollars (\$3.00) phased in over time, including a one dollar (\$1.00) toll increase on January 1, 2019, a one dollar (\$1.00) toll increase on January 1, 2022, and a one dollar (\$1.00) toll increase on January 1, 2025, for vehicles traveling on the state-owned bridges located in the San Francisco Bay Area ("Regional Measure 3"); and

WHEREAS, on September 26, 2018, BATA adopted Resolution No. 126 accepting certified statements from the Registrar of Voters of the City and County of San Francisco and each of the Counties and observing that a majority of all voters voting on Regional Measure 3 ("RM3") at such special election voted affirmatively for RM3; and

WHEREAS, RM3 establishes the RM3 Expenditure Plan and identifies specific capital projects and programs and operating programs eligible to receive RM3 funding as identified in Sections 30914.7(a) and (c) of the California Streets and Highways Code; and

WHEREAS, BATA shall fund the projects of the RM3 Expenditure Plan by bonding or transfers to MTC; and

WHEREAS, MTC adopted RM3 Policies and Procedures for the implementation of the RM3 Expenditure Plan, specifying the allocation criteria and project compliance requirements for RM3 funding (MTC Resolution No. 4404); and

WHEREAS, the I-580 Richmond Parkway Interchange Operational Improvements project in Contra Costa County (PROJECT) is part of the programmatic category of projects identified within capital project number 25 under the RM3 expenditure plan and is eligible to receive RM3 funding as identified in Streets and Highways Code Sections 30914.7(a); and

WHEREAS, the BATA (SPONSOR) is the project sponsor for the PROJECT; and

WHEREAS, SPONSOR has submitted a request for the allocation of RM3 funds for the PROJECT; and

WHEREAS, SPONSOR has submitted an initial Project Report (IPR), as required pursuant to Streets and Highways Code Section 30914.7(d); and

WHEREAS, Attachment A to this resolution, attached hereto and incorporated herein as though set forth at length, lists the project and phase for which the SPONSOR is requesting RM3 funding and the amount recommended for allocation by MTC staff; and

WHEREAS, Attachment B to this resolution, attached hereto and incorporated herein as though set forth at length, lists the required project specific conditions which must be met prior to execution of the allocation and any reimbursement of RM3 funds; and

WHEREAS, Attachment C to this resolution, attached hereto and incorporated herein as though set forth at length, includes MTC staff's review of SPONSOR's IPR for this project; and

WHEREAS, Attachment D attached hereto and incorporated herein as though set forth at length, lists the cash flow of RM3 funds and complementary funding for the deliverable RM3 project segment or product; and

WHEREAS, the claimants to which funds are allocated under this resolution have certified that the projects and purposes listed and recorded in Attachment A are in compliance MTC Resolution No. 4631 Page 3

with the requirements of the California Environmental Quality Act (Public Resources Code Section 21000 et seq.), and with the State Environmental Impact Report Guidelines (14 California Code of Regulations Section 15000 et seq.); now, therefore, be it

<u>RESOLVED</u>, that MTC approves MTC staff's review of SPONSOR's IPR for this project as set forth in Attachment C; and, be it further

<u>RESOLVED</u>, that MTC approves the allocation and reimbursement of RM3 funds in accordance with the amount, reimbursement schedule, and allocation expiration dates for the phases and activities as set forth in Attachment A; and, be it further

<u>RESOLVED</u>, that the allocation and reimbursement of RM3 funds as set forth in Attachment A are conditioned upon SPONSOR complying with the provisions of the RM3 Policies and Procedures as set forth at length in MTC Resolution No. 4404, Revised; and, be it further

<u>RESOLVED</u>, that the allocation and reimbursement of RM3 funds are further conditioned upon the project specific conditions set forth in attachment B; and, be it further

<u>RESOLVED</u>, that the allocation and reimbursement of RM3 funds as set forth in Attachment A are conditioned upon the availability and expenditure of any complementary funding as set forth in Attachment D; and, be it further

<u>RESOLVED</u>, that a certified copy of this resolution shall be forwarded to the project sponsor.

MTC Resolution No. 4631 Page 4

METROPOLITAN TRANSPORTATION COMMISSION

Alfredo Pedroza, Chair

The above resolution was entered into by the Metropolitan Transportation Commission at a duly called and noticed meeting held in San Francisco, California and at other remote locations, on February 28, 2024.

February 28, 2024 Attachment A MTC Resolution No. 4631 Page 1 of 5



Regional Measure 3

Allocation of Funds

Allocation Summary

RM3 Project Number	25.2
Project Title	I-580 Richmond Parkway Interchange Operational Improvements Project
Project Sponsor	Bay Area Toll Authority

This allocation will fu Project in Contra Cos		al phase of the I-5	80 Richmond Parkway I	nterchange Opera	itional In	nprovement
Funding Information	:					
Allocation	Approval		Reimbursement	Expiration	A	llocation
Instruction No.	Date	Phase	Year	Date		Amount
24463101	28-Feb-24	PA&ED	FY 2023-24	30-Jun-26	\$	950,00
			Cumulative Total - A		ć	950,00

Cumulative Total - Project 25.2 \$ 950,000



Regional Measure 3 Allocation of Funds Conditions of Allocation

RM3 Project Number	25.2
Project Title	I-580 Richmond Parkway Interchange Operational Improvements
Project Sponsor	Bay Area Toll Authority

The allocation and reimbursement of RM3 funds for the above project are conditioned upon the following:

Conditions	of Allocation #1
1	None.
2	

February 28, 2024 Attachment C MTC Resolution No. 4631 Page 3 of 5



Regional Measure 3

Allocation of Funds

IPR Review (Project and Subproject Details, Funding Plan, and Schedule)

RM3 Project Number	25.2				
Project Title	I-580 Richmond Parkway Interchange Operational Improvements Project				
Lead Sponsor(s)	Other Sponsor(s)	Implementing Agency			
Bay Area Toll Authority	ССТА	ВАТА			
Legislated Project Description		RM3 Legislated Funding (in \$1,000s)			
(25) Fund eastbound and westbound improvements in including a direct connector from northbound Highway access and operational improvements in the vicinity of County, and Richmond Parkway interchange improvem hundred thirty-five million dollars (\$135,000,000) shall northbound Highway 101 to eastbound Interstate 580 i (\$75,000,000) shall be dedicated to the projects in Cont dollars (\$135,000,000).	\$75,000				
Sponsor Programming and Allocation Request Action					
BATA approved the allocation resolution, Resolution No	o. 24-0057, on January 24, 2024.				
Detailed Project/Subproject Description					
The purpose of the proposed project is to identify and i address traffic congestion as local and regional traffic a		ond Parkway in the City of Richmond to			

February 28, 2024 Attachment C MTC Resolution No. 4631 Page 4 of 5

Regional Measure 3

Allocation of Funds

IPR Review (Project and Subproject Details, Funding Plan, and Schedule)

RM3 Project Number	25.2
Project Title	I-580 Richmond Parkway Interchange Operational Improvements Project
Project Sponsor	Bay Area Toll Authority

	Project Funding Plan				Project Sched	ule
Phase	Funding Source	Committed? (Yes/No)	Total Amoun (\$1,000s)	t	Start	End
ENV	RM3	Yes	\$	950		
	ENV Subtotal		\$	950	Jun-24	Sep-24
PSE	RM3	Yes	\$	550		
	PSE Subtotal		\$	550	Sep-24	May-25
ROW						
	ROW Subtotal		\$	-		
CON	RM3	Yes	\$	5,500		
	CON Subtotal		\$	5,500	Jun-25	Jun-26
	Capital Funding Total		\$	7,000		



Regional Measure 3

February 28, 2024 Attachment D MTC Resolution No. 4631 Page 5 of 5

Allocation of Funds

Cash Flow Plan

RM3 Project Number	25.2
Project Title	I-580 Richmond Parkway Interchange Operational Improvements Project
Project Sponsor	Bay Area Toll Authority

Cash Flow Plan for RM3 Deliverable Segment(s) - Funding by planned year of expenditure

										Fu	ture	٦	otal Amount
Funding Source	Phase	Prior	2022-23	20	23-24	2	024-25	:	2025-26	com	mitted	(\$ thousands)
RM 3	PA&ED			\$	950							\$	950
												\$	-
												\$	-
ENV Subtotal		\$-	\$-	\$	950	\$	-	\$	-	\$	-	\$	950
RM3	PSE					\$	550					\$	550
												\$	-
												\$	-
PSE Subtotal		\$-	\$-	\$	-	\$	550	\$	-	\$	-	\$	550
												\$	-
												\$	-
												\$	-
ROW Subtotal		\$-	\$-	\$	-	\$	-	\$	-	\$	-	\$	-
RM3	CON					\$	1,300	\$	4,200			\$	5,500
												\$	-
												\$	-
												\$	-
												\$	-
												\$	-
CON Subtotal		\$-	\$-	\$	-	\$	1,300	\$	4,200	\$	-	\$	5,500
RM 3 Funding Su	ubtotal	\$-	\$-	\$	950	\$	1,850	\$	4,200	\$	-	\$	7,000
Capital Funding	Total	\$-	\$-	\$	950	\$	1,850	\$	4,200	\$	-	\$	7,000

Date: February 28, 2024 W.I.: 1255 Referred by: PAC

ABSTRACT

Resolution No. 4632

This resolution approves the allocation of Regional Measure 3 funds for Cutting Boulevard Transit Improvements project in Contra Costa County, sponsored by the Bay Area Toll Authority (BATA).

This Resolution includes the following attachments:

Attachment A – Allocation Summary and Conditions of Allocation Attachment B – Project and Subproject Details Attachment C – Project Funding Plan and Schedule Attachment D – RM3 Deliverable Segment/Product Cash Flow Plan

This resolution allocates \$0.450 million in RM3 funds to the environmental phase for the Cutting Boulevard Transit Improvements project in Contra Costa County.

Further discussion of this action is contained in the Programming and Allocations Summary Sheet dated February 14, 2024.

Date: February 28, 2024 W.I.: 1255 Referred by: PAC

RE: <u>Approval of Allocation of Regional Measure 3 Funds for Cutting Boulevard Transit</u> <u>Improvements project in Contra Costa County.</u>

METROPOLITAN TRANSPORTATION COMMISSION RESOLUTION NO. 4632

WHEREAS, the Metropolitan Transportation Commission (MTC) is the regional transportation planning agency for the San Francisco Bay Area pursuant to Government Code Section 66500 *et seq.*; and

WHEREAS, Streets and Highways Code Sections 30950 *et seq.* created the Bay Area Toll Authority ("BATA") which is a public instrumentality governed by the same board as that governing MTC; and

WHEREAS, on June 5, 2018, a special election was held in the City and County of San Francisco, and the Counties of Alameda, Contra Costa, Marin, Napa, San Mateo, Santa Clara, Solano, and Sonoma (individually, each a "County" and, collectively, the "Counties") to approve a toll increase of three dollars (\$3.00) phased in over time, including a one dollar (\$1.00) toll increase on January 1, 2019, a one dollar (\$1.00) toll increase on January 1, 2022, and a one dollar (\$1.00) toll increase on January 1, 2025, for vehicles traveling on the state-owned bridges located in the San Francisco Bay Area ("Regional Measure 3"); and

WHEREAS, on September 26, 2018, BATA adopted Resolution No. 126 accepting certified statements from the Registrar of Voters of the City and County of San Francisco and each of the Counties and observing that a majority of all voters voting on Regional Measure 3 ("RM3") at such special election voted affirmatively for RM3; and

WHEREAS, RM3 establishes the RM3 Expenditure Plan and identifies specific capital projects and programs and operating programs eligible to receive RM3 funding as identified in Sections 30914.7(a) and (c) of the California Streets and Highways Code; and

WHEREAS, BATA shall fund the projects of the RM3 Expenditure Plan by bonding or transfers to MTC; and

WHEREAS, MTC adopted RM3 Policies and Procedures for the implementation of the RM3 Expenditure Plan, specifying the allocation criteria and project compliance requirements for RM3 funding (MTC Resolution No. 4404); and

WHEREAS, the Cutting Boulevard Transit Improvements project in Contra Costa County (PROJECT) is part of the programmatic category of projects identified within capital project number 25 under the RM3 expenditure plan and is eligible to receive RM3 funding as identified in Streets and Highways Code Sections 30914.7(a); and

WHEREAS, the BATA (SPONSOR) is the project sponsor for the PROJECT; and

WHEREAS, SPONSOR has submitted a request for the allocation of RM3 funds for the PROJECT; and

WHEREAS, SPONSOR has submitted an initial Project Report (IPR), as required pursuant to Streets and Highways Code Section 30914.7(d); and

WHEREAS, Attachment A to this resolution, attached hereto and incorporated herein as though set forth at length, lists the project and phase for which the SPONSOR is requesting RM3 funding and the amount recommended for allocation by MTC staff; and

WHEREAS, Attachment B to this resolution, attached hereto and incorporated herein as though set forth at length, lists the required project specific conditions which must be met prior to execution of the allocation and any reimbursement of RM3 funds; and

WHEREAS, Attachment C to this resolution, attached hereto and incorporated herein as though set forth at length, includes MTC staff's review of SPONSOR's IPR for this project; and

WHEREAS, Attachment D attached hereto and incorporated herein as though set forth at length, lists the cash flow of RM3 funds and complementary funding for the deliverable RM3 project segment or product; and

WHEREAS, the claimants to which funds are allocated under this resolution have certified that the projects and purposes listed and recorded in Attachment A are in compliance MTC Resolution No. 4632 Page 3

with the requirements of the California Environmental Quality Act (Public Resources Code Section 21000 et seq.), and with the State Environmental Impact Report Guidelines (14 California Code of Regulations Section 15000 et seq.); now, therefore, be it

<u>RESOLVED</u>, that MTC approves MTC staff's review of SPONSOR's IPR for this project as set forth in Attachment C; and, be it further

<u>RESOLVED</u>, that MTC approves the allocation and reimbursement of RM3 funds in accordance with the amount, reimbursement schedule, and allocation expiration dates for the phases and activities as set forth in Attachment A; and, be it further

<u>RESOLVED</u>, that the allocation and reimbursement of RM3 funds as set forth in Attachment A are conditioned upon SPONSOR complying with the provisions of the RM3 Policies and Procedures as set forth at length in MTC Resolution No. 4404, Revised; and, be it further

<u>RESOLVED</u>, that the allocation and reimbursement of RM3 funds are further conditioned upon the project specific conditions set forth in attachment B; and, be it further

<u>RESOLVED</u>, that the allocation and reimbursement of RM3 funds as set forth in Attachment A are conditioned upon the availability and expenditure of any complementary funding as set forth in Attachment D; and, be it further

<u>RESOLVED</u>, that a certified copy of this resolution shall be forwarded to the project sponsor.

MTC Resolution No. 4632 Page 4

METROPOLITAN TRANSPORTATION COMMISSION

Alfredo Pedroza, Chair

The above resolution was entered into by the Metropolitan Transportation Commission at a duly called and noticed meeting held in San Francisco, California and at other remote locations, on February 28, 2024.

February 28, 2024 Attachment A MTC Resolution No. 4632 Page 1 of 5



Regional Measure 3

Allocation of Funds

Allocation Summary

RM3 Project Number	25.3
Project Title	Cutting Boulevard Transit Improvements Project
Project Sponsor	Bay Area Toll Authority

This allocation will fu County.	ind the environment	al phase of the Cu	tting Boulevard Transit	Improvements Pro	oject in (Contra Costa
Funding Information	:					
Allocation	Approval		Reimbursement	Expiration	A	Allocation
Instruction No.	Date	Phase	Year	Date		Amount
24463201	28-Feb-24	PA&ED	FY 2023-24	30-Jun-26	\$	450,00
			Cumulative Total - A	llocation 1	ć	450,00

Cumulative Total - Project 25.3 \$ 450,000



Regional Measure 3 Allocation of Funds Conditions of Allocation

RM3 Project Number	25.3
Project Title	Cutting Boulevard Transit Improvements Project
Project Sponsor	Bay Area Toll Authority

The allocation and reimbursement of RM3 funds for the above project are conditioned upon the following:

Conditions of Allocation #1							
1	None.						
2							

February 28, 2024 Attachment C MTC Resolution No. 4632 Page 3 of 5



Regional Measure 3

Allocation of Funds

IPR Review (Project and Subproject Details, Funding Plan, and Schedule)

RM3 Project Number	M3 Project Number 25.3						
Project Title	Cutting Boulevard Transit Improvements Project						
Lead Sponsor(s)	Other Sponsor(s)	Implementing Agency					
Bay Area Toll Authority	ССТА	ВАТА					
Legislated Project Description	•	RM3 Legislated Funding (in \$1,000s)					
(25) Fund eastbound and westbound improvements in t including a direct connector from northbound Highway 3 access and operational improvements in the vicinity of t County, and Richmond Parkway interchange improvement hundred thirty-five million dollars (\$135,000,000) shall to northbound Highway 101 to eastbound Interstate 580 in (\$75,000,000) shall be dedicated to the projects in Contr dollars (\$135,000,000).	\$75,000						
Sponsor Programming and Allocation Request Action							
BATA approved the allocation resolution, Resolution No	. 24-0057, on January 24, 2024.						
Detailed Project/Subproject Description							
The purpose of the proposed project is to improve trans stop improvements along Cutting Boulevard in the City of San Rafael Bridge. The TSP will benefit both Golden Gate and other related upgrades to support TSP along Cutting	of Richmond for the Golden Gate Transit Route 58 e Transit and AC Transit service along Cutting Bou	30, which serves travel across the Richmond- levard. The project will include signal controll					

February 28, 2024 Attachment C MTC Resolution No. 4632 Page 4 of 5

Regional Measure 3

Allocation of Funds

IPR Review (Project and Subproject Details, Funding Plan, and Schedule)

RM3 Project Number	25.3
Project Title	Cutting Boulevard Transit Improvements Project
Project Sponsor	Bay Area Toll Authority

	Project Funding Plan		Project Schedule				
Phase	Funding Source	Committed? (Yes/No)	Total Amount (\$1,000s)		Start	End	
ENV	RM3	Yes	\$	450			
	ENV Subtotal		\$	450	Apr-24	Jul-24	
PSE	RM3	Yes	\$	150			
	PSE Subtotal		\$	150	Jul-24	Aug-24	
ROW							
	ROW Subtotal		\$	-			
CON	RM3	Yes	\$ 2	2,400			
	CON Subtotal		\$ 2	,400	Com 24		
	Capital Funding Total			3,000	Sep-24	Aug-25	



Regional Measure 3

February 28, 2024 Attachment D MTC Resolution No. 4632 Page 5 of 5

Allocation of Funds

Cash Flow Plan

RM3 Project Number	25.3				
Project Title	Cutting Boulevard Transit Improvements Project				
Project Sponsor	Bay Area Toll Authority				

Cash Flow Plan for RM3 Deliverable Segment(s) - Funding by planned year of expenditure

											Fu	iture	٦	Total Amount
Funding Source	Phase	Prior	202	22-23	20)23-24	2	024-25	2	2025-26	com	mitted	((\$ thousands)
RM 3	PA&ED				\$	450							\$	450
													\$	-
													\$	-
ENV Subtotal		\$-	\$	-	\$	450	\$	-	\$	-	\$	-	\$	450
RM3	PSE						\$	150					\$	150
													\$	-
													\$	-
PSE Subtotal		\$-	\$	-	\$	-	\$	150	\$	-	\$	-	\$	150
													\$	-
													\$	-
													\$	-
ROW Subtotal		\$-	\$	-	\$	-	\$	-	\$	-	\$	-	\$	-
RM3	CON								\$	2,400			\$	2,400
													\$	-
													\$	-
													\$	-
													\$	-
													\$	-
CON Subtotal		\$-	\$	-	\$	-	\$	-	\$	2,400	\$	-	\$	2,400
RM 3 Funding Su	ubtotal	\$-	\$	-	\$	450	\$	150	\$	2,400	\$	-	\$	3,000
Capital Funding	Total	\$-	\$	-	\$	450	\$	150	\$	2,400	\$	-	\$	3,000



Metropolitan Transportation Commission

Legislation Details (With Text)

File #:	24-0142	Version:	1	Name:	
Туре:	Resolution			Status:	Commission Consent
File created:	1/4/2024			In control:	Programming and Allocations Committee
On agenda:	2/14/2024			Final action:	
Title:	MTC Resolutio 2023-27.	on No. 4545,	Re	vised. 2023 Trar	sportation Improvement Program (TIP) Amendment
Sponsors:					
Indexes:					
Code sections:					
Attachments:	<u>6f_24-0142_S</u>	ummary_Sh	eet_	<u>Update_to_Con</u>	nmission.pdf
	<u>6f_24-0142_U</u>	pdated_Atta	<u>chm</u>	ent_1_TIP_Ame	endment_2023-27.pdf
	<u>6f_24-0142_U</u>	pdated_MT	2_Re	esolution_4545.	<u>odf</u>
	<u>6f_24-0142_P</u>	AC_Summa	ry S	heet_MTC_Res	o_4545_TIP.pdf
	<u>2f_24-0142_S</u>	ummary She	et R	<u>les 4545_2023-</u>	27_TIP_Revision_Summary.pdf
	<u>2f 24-0142</u> A	ttachment_A		2023-27 Rev	ision Summary MTC Resolution No 4545.pdf
	<u>2f_24-0142_N</u>	ITC_Resolut	ion_	No_4545_Revis	ed.pdf
Date	Ver. Action By	1		Ac	tion Result

Subject:

MTC Resolution No. 4545, Revised. 2023 Transportation Improvement Program (TIP) Amendment 2023-27.

Presenter:

John Saelee

Recommended Action:

Commission Approval

Attachments: List any attachments.

Metropolitan Transportation Commission

February 28, 2024

Agenda Item 6f - 24-0142

Programming and Allocations Committee – Update to Commission MTC Resolution No. 4545, Revised

Subject:

This memorandum summarizes changes that were made to the materials associated with Amendment 2023-27 to the 2023 Transportation Improvement Program (TIP).

Background:

At the Programming and Allocation Committee (PAC) on February 14, 2024, staff proposed a revision to the 2023 TIP, TIP Revision 2023-27, with the request that the Committee forward the revision to the Commission for approval. Subsequent to the Committee meeting, staff received a request from Alameda County Transportation Commission (ACTC) to include the I-80 Gilman Interchange Improvements to this revision to expedite ACTC's delivery of their State Transportation Improvement Program (STIP) funded project by adding \$3.7 million in STIP supplemental funds, \$2 million in repurposed federal earmark funds, and other state and local funds. The inclusion of this project results in an \$8.4 million increase to the net funding changes in this amendment.

Summaries of the TIP amendment, updated to include the I-80 Gilman Interchange Improvements project, are attached to this item and are posted online at: https://mtc.ca.gov/funding/transportation-improvement-program/2023-tip/2023-tip/2023-tip-revisions.

Recommendations:

Approve MTC Resolution 4545, Revised.

Attachments:

- Updated Attachment 1: TIP Amendment 2023-27, Summary Report of Amended Projects
- Updated MTC Resolution No. 4545, Revised
- February 14, 2024 Programming and Allocations Committee agenda item 2f

Chang Fremier

Andrew B. Fremier

TIP Revision Summary 2023-27

ATTACHMENT 1

TIP ID	Sponsor	Project Name	Description of Change	Funding Change (\$)	Funding Change (%)
System: Lo	ocal Road				
ALA230224	Alameda County	Lower San Lorenzo Creekway Trail	Amend a new project into the TIP with \$17.2M in ATP, \$1.2M in RTP-LRP, \$2.6M in Local Private Developer fees, and \$3M in Local funds	\$23,934,994	~%
ALA230225	Alameda (City)	Parking Pricing And Curb Management Strategies	Amend a new project into the TIP with \$742K in CMAQ and \$186K in Local General funds	\$927,702	~%
SF-230208	Port of San Francisco	POSF-MTC Parking Management Pilot	Amend a new project into the TIP to add \$200K in CMAQ funds and \$26K in Local funds	\$225,912	~%
SF-230209	San Francisco Municipal Transport Agency (SFMTA)	Pay or Permit Parking Program Expansion	Amend a new project into the TIP with \$1.5M in STP and \$194K in Local funds	\$1,687,564	~%
SF-230210	San Francisco Municipal Transport Agency (SFMTA)	Howard Streetscape Improvement Project	Amend a new project into the TIP with \$5M Local, \$2.5M in Local Sales tax, \$18.2 in local development fees and \$23M in Other Federal (FY22 RAISE grant award)	\$48,744,000	~%
VAR230207	Bay Area Rapid Transit District (BART)	Electric Vehicle Charging at BART Stations	Amend a new project into the TIP with \$5.9M in CRP and \$894K in Local funds	\$6,793,969	~%
System: Sta	ate Highway				
ALA050079	Alameda County Transportation Commission (ACTC)	I-80 Gilman Interchange Improvements	Update the funding plan to add \$2M in Repurposed Earmark, \$3.7M in STIP, \$3.9M in Other State Local (G-12 Award), \$1.6M in Local Sales tax, \$750K in Local, and \$364K in TFCA funds	\$8,423,025	10.4%
NAP190007	Metropolitan Transportation Commission (MTC)	Napa Valley Forward: Safety and Operational Impv	Update the funding plan to reprogram \$750K from CON to ROW phase	\$0	0.0%
System: Tra	ansit				
CC-210016	Western Contra Costa Transit Authority (WestCAT)	WestCAT Purchase Intercity Buses	Update the project name, activities, and description to reflect the updated project activities.	\$0	0.0%
MRN230211	Marin County Transit District	MCTD- Onboard Technology	Amend a new project into the TIP with \$1M in 5307 and \$250K in Local Sales tax funds	\$1,250,000	~%
REG230202	Metropolitan Transportation Commission (MTC)	Regional Mapping and Wayfinding	Update the funding plan to add \$6.6M in CMAQ, \$2.4M in STA, \$1.4M in 5307, \$1.8M in Other State, and \$17.3M in RTP-LRP	\$29,494,322	819.3%
SF-230204	San Francisco Municipal Transport Agency (SFMTA)	SFMTA Facility Development Battery Electric Bus	Update the funding plan to add \$30.1M in 5339 Discretionary (FTA Low-No) and \$7.5M in Local General funds	\$37,660,473	19.5%
VAR230208	Metropolitan Transportation Commission (MTC)	GL: Bus Accelerated Infrastructure Delivery	Amend a new group listing into the TIP with \$15M in CMAQ and \$15M in Local funds	\$30,000,000	~%
				¢100.141.041	

Total Funding Change: \$189,141,961

			TIP Revision Summary			
	Federal	State	Regional	Local	Total	2023 TIP Only
Current:	\$68,211,822	\$4,152,000	\$0	\$222,095,124	\$294,458,946	\$23,680,678
Proposed:	\$176,579,166	\$8,370,462	\$364,000	\$298,287,279	\$483,600,907	\$172,255,620
Delta:	\$108,367,344	\$4,218,462	\$364,000	\$76,192,155	\$189,141,961	\$148,574,942

Date: September 28, 2022 W.I.: 1512 Referred by: PAC Revised: 12/21/22-C 02/22/23-C 03/22/23-C 04/26/23-C 05/24/23-C 06/28/23-C 07/26/23-C 09/27/23-C 11/15/23-C 12/20/23-C 01/24/24-C 02/28/24-C

<u>ABSTRACT</u>

Resolution No. 4545, Revised

This resolution adopts the 2023 Transportation Improvement Program (TIP) for the San Francisco Bay Area. Supporting documents as listed in Attachment A.

Subsequent revisions are listed below and described further in Attachment B to this resolution.

Further discussion of the 2023 TIP adoption and subsequent revisions is contained in the Programming & Allocations Committee summary sheets dated September 14, 2022, December, 14, 2022, February 8, 2023, March 8, 2023, April 12, 2023, May 10, 2023, June 14, 2023, July 12, 2023, September 13, 2023, November 8, 2023, December 13, 2023, January 10, 2024, and February 28, 2024.

Revision		# of	Net Funding	MTC Approval	Final Approval
#	Revision Type	Projects	Change (\$)	Date	Date
2023-01	Admin. Mod.	64	\$436,237,661	1/10/2023	1/10/2023
2023-02	Amendment	35	\$86,051,248	12/21/2022	1/27/2023
2023-03	Admin. Mod	4	\$26,192,990	2/10/2023	2/10/2023
2023-04	Admin. Mod	3	\$2,673,000	3/16/2023	3/16/2023
2023-05	Amendment	7	\$10,070,346	2/22/2023	4/28/2023
2023-06	Admin. Mod	18	\$117,200	4/21/2023	4/21/2023
2023-07	Amendment	3	\$56,362,031	3/22/2023	5/12/2023
2023-08	Amendment	6	\$186,954,363	4/26/2023	5/26/2023
2023-09	Admin. Mod	37	\$93,772,479	5/12/2023	5/12/2023
2023-10	Amendment	65	\$2,437,902,270	5/24/2023	6/9/2023
2023-11	Admin. Mod	12	\$0	5/31/2023	5/31/2023
2023-12	Admin. Mod	15	\$37,038,153	6/8/2023	6/8/2023
2023-13	Amendment	12	\$193,306,700	6//28/2023	7/21/2023
2023-14	Admin. Mod	10	\$14,370,797	7/12/2023	7/12/2023
2023-15	Amendment	23	\$385,376,995	7/26/2023	8/20/2023

2023 TIP Revisions

ABSTRACT MTC Resolution No. 4475, Revised Page 2

Absolute I	Funding Change		\$5,264,148,407		
Net Fundi	ng Change	512	<u>\$5,264,148,407</u>		
2023-27	Amendment	13	<u>\$189,141,961</u>	2/28/2024	Pending
2023-26	Admin Mod	Pending	Pending	Pending	Pending
2023-25	Amendment	23	\$301,748,385	1/24/2024	Pending
2023-24	Admin Mod	16	\$61,294,909	1/11/2024	1/11/2024
2023-23	Amendment	10	\$30,600,070	12/20/2023	Pending
2023-22	Admin Mod	54	-(\$14,865,719)	12/8/2023	12/8/2023
2023-21	Amendment	13	\$199,175,087	11/15/2023	1/5/2024
2023-20	Admin Mod	6	-(\$25,940,418)	11/6/2023	11/6/2023
2023-19	Admin. Mod	10	\$160,037,964	10/12/2023	10/12/2023
2023-18	Amendment	28	\$216,840,460	9/27/2023	10/13/2023
2023-17	Admin. Mod	12	\$13,460,752	8/30/2023	8/30/2023
2023-16	Admin. Mod	13	\$166,228,723	8/3/2023	8/3/2023

Re: Adoption of the 2023 Transportation Improvement Program (TIP)

METROPOLITAN TRANSPORTATION COMMISSION RESOLUTION NO. 4545

WHEREAS, the Metropolitan Transportation Commission (MTC) is the regional transportation planning agency for the San Francisco Bay Area pursuant to California Government Code Section 66500 et seq.; and

WHEREAS, MTC is the federally designated Metropolitan Planning Organization (MPO), pursuant to Section 134(d) of Title 23 of the United States Code (USC) for the nine-county San Francisco Bay Area region (the region); and

WHEREAS, Title 23 Code of Federal Regulations Part 450 (23 CFR §450) requires the region to carry out a continuing, cooperative and comprehensive transportation planning process as a condition to the receipt of federal assistance to develop and update at least every four years, a Transportation Improvement Program (TIP) consisting of a comprehensive listing of transportation projects that receive federal funds or that are subject to a federally required action, or that are regionally significant; and

WHEREAS, Section 65074 of the California Government Code requires all state MPOs to update their TIPs concurrently every even year; and

WHEREAS, the TIP must be consistent with the Regional Transportation Plan (RTP) adopted pursuant to Government Code Section 66508, the State Implementation Plan (SIP) as required by the federal Clean Air Act (42 U.S.C. Section 7401 <u>et seq.</u>); and the San Francisco Bay Area Transportation Air Quality Conformity Protocol (MTC Resolution 3757, Revised), which establish the Air Quality Conformity Procedures for MTC's TIP and RTP; and

WHEREAS, federal regulations (23 CFR §450.326(k)) require that the TIP be financially constrained, by year, to reasonable estimates of available federal and state transportation funds; and

WHEREAS, federal regulations (23 CFR §450.326) require that the TIP be designed such that once implemented, it makes progress toward achieving the performance targets established under §450.306(d) and that the TIP shall include, to the maximum extent practicable, a description of the anticipated effect of the TIP toward achieving the performance targets identified in the metropolitan transportation plan, linking investment priorities to those performance targets; and

WHEREAS, federal regulations (23 CFR §450.316) require that the MPO develop and use a documented public participation plan that defines a process for providing citizens, affected public agencies and interested parties with reasonable opportunities to be involved in the metropolitan transportation planning process; and

WHEREAS, federal regulations (23 CFR §450.332(a)) allow MTC to move projects between years in the first four years of the TIP without a TIP amendment, if Expedited Project Selection Procedures (EPSP) are adopted to ensure such shifts are consistent with the required year by year financial constraints; and

WHEREAS, MTC, the State, and public transportation operators within the region have developed and implemented EPSP for the federal TIP as required by Federal Regulations (23 CFR 450.332(a)) and Section 134 of Title 23 United States Code (USC §134), as outlined in Attachment A to this Resolution, and MTC Resolution 3606, Revised; and

WHEREAS, MTC has found in MTC Resolution No. 4544 that the 2023 TIP, as set forth in this resolution, conforms to the applicable provisions of the SIP for the San Francisco Bay Area; and

WHEREAS, the San Francisco Bay Area air basin was designated by U.S. Environmental Protection Agency as nonattainment for the fine particulate matter (PM2.5) standard in December 2009, and MTC must demonstrate conformance to this standard through an interim emissions test until a PM2.5 SIP is approved by the federal Environmental Protection Agency (U.S. EPA); now, therefore be it

<u>RESOLVED</u>, that MTC adopts the 2023 TIP, attached hereto as Attachment A and incorporated herein as though set forth at length; and be it further

MTC Resolution No. 4545 Page 3

<u>RESOLVED</u>, that MTC has developed the 2023 TIP in cooperation with the Bay Area County Transportation Agencies, transit operators, the Bay Area Air Quality Management District (BAAQMD), the California Department of Transportation (Caltrans), and other partner agencies and interested stakeholders, and in consultation with the Federal Highway Administration (FHWA), Federal Transit Administration (FTA), and U.S. EPA; and, be it further

<u>RESOLVED</u>, that the 2023 TIP was developed in accordance with the region's Public Participation Plan and consultation process (MTC Resolution No. 4174, Revised) as required by Federal Regulations (23 CFR §450.316); and, be it further

<u>RESOLVED</u>, that the projects and programs included in the 2023 TIP, attached hereto as Attachment A to this resolution, and incorporated herein as though set forth at length, are consistent with the RTP; and, be it further

<u>RESOLVED</u>, that the 2023 TIP is financially constrained, by year, to reasonable estimates of available federal, state, and local transportation funds; and, be it further

<u>RESOLVED</u>, that the 2023 TIP makes progress toward achieving the performance targets established under §450.306(d); and, be it further

<u>RESOLVED</u>, that MTC approves the EPSP developed by MTC, the State, and public transportation operators within the region for the federal TIP as required by federal regulations (23 CFR 450.332(a)) and Section 134 of Title 23 United States Code (USC §134), as outlined in Attachment A to this Resolution, and MTC Resolution 3606, Revised; and, be it further

<u>RESOLVED</u>, that MTC will support, where appropriate, efforts by project sponsors to obtain letters of no prejudice or full funding agreements from FTA for projects contained in the transit element of the TIP; and, be it further

<u>RESOLVED</u>, that the public participation process conducted for the 2023 TIP satisfies the public involvement requirements of the FTA annual Program of Projects; and, be it further

<u>RESOLVED</u>, that the adoption of the TIP shall not constitute MTC's review or approval of those projects included in the TIP pursuant to Government Code Sections 66518 and 66520, or provisions in federal regulations (49 CFR Part 17) regarding Intergovernmental Review of Federal Programs; and, be it further

<u>RESOLVED</u>, that MTC's review of projects contained in the TIP was accomplished in accordance with procedures and guidelines set forth in the San Francisco Bay Area Transportation Air Quality Conformity Protocol (MTC Resolution 3757, Revised); and, be it further

<u>RESOLVED</u>, that MTC finds that the 2023 TIP conforms to the applicable provisions of the State Implementation Plan (SIP) and the applicable transportation conformity budgets in the SIP approved for the national 8-hour ozone standard and to the emissions test for the national fine particulate matter standard (MTC Resolution No. 4544); and, be it further

<u>RESOLVED</u>, that the projects and programs included in the 2023 TIP do not interfere with the timely implementation of the traffic control measures (TCMs) contained in the SIP; and, be it further

<u>RESOLVED</u>, that MTC finds all regionally significant capacity-increasing projects included in the 2023 TIP are consistent with Plan Bay Area 2050 (the Regional Transportation Plan including the Sustainable Communities Strategy for the San Francisco Bay Area) and, be it further

<u>RESOLVED</u>, that revisions to the 2023 TIP as set forth in Attachment B to this resolution and incorporated herein as though set forth at length, shall be made in accordance with rules and procedures established in the public participation plan and in MTC Resolution No. 4545, and that MTC's review of projects revised in the TIP shall be accomplished in accordance with procedures and guidelines set forth in the San Francisco Bay Area Transportation Air Quality Conformity Protocol (MTC Resolution 3757, Revised) and as otherwise adopted by MTC; and, be it further

<u>RESOLVED</u>, that staff have the authority to make technical corrections, and the Executive Director and Deputy Executive Directors have signature authority to approve administrative modifications for the TIP and Federal Statewide Transportation Improvement Program (FSTIP) under delegated authority by Caltrans, and to forward all required TIP amendments once approved by MTC to the appropriate state and federal agencies for review and approval; and, be it further MTC Resolution No. 4545 Page 5

<u>RESOLVED</u>, that a copy of this resolution shall be made available upon request to FHWA, the FTA, U.S. EPA, Caltrans, the Association of Bay Area Governments (ABAG), and to such other agencies and local officials as may be appropriate.

METROPOLITAN TRANSPORTATION COMMISSION

Alfredo Pedroza, Chair

The above resolution was entered into by the Metropolitan Transportation Commission at a regular meeting of the Commission held in San Francisco, California, on September 28, 2022.

Date: September 28, 2022 W.I.: 1512 Referred by: PAC

Attachment A Resolution No. 4545 Page 1 of 1

2023 Transportation Improvement Program

The 2023 Transportation Improvement Program (TIP) for the San Francisco Bay Area, adopted September 28, 2022, is comprised of the following, incorporated herein as though set forth at length:

- A Guide to the 2023 TIP for the San Francisco Bay Area
- TIP Overview
- Expedited Project Selection Process
- TIP Revision Procedures
- Financial Capacity Assessments
- County Summaries
- Project Listings
- Appendices
- 2023 TIP Investment Analysis
- 2023 TIP Federal Performance Report

Date: September 28, 2022 W.I.: 1512 Referred by: PAC Revised: 12/21/22-C 02/22/23-C 03/22/23-C 04/26/23-C 05/24/23-C 06/28/23-C 07/26/23-C 09/27/23-C 11/15/23-C 12/20/23-C 01/24/24-C 02/28/24-C

Attachment B Resolution No. 4545 Page 1 of 12

Revisions to the 2023 Transportation Improvement Program

Revisions to the 2023 Transportation Improvement Program (TIP) will be included as they are approved.

Revision 2023-01 is an administrative modification that revises 64 projects with a net funding increase of approximately \$436 million. The revision was approved into the Federal-Statewide TIP by the Deputy Executive Director on January 10, 2023. Among other changes, this revision:

- Updates the funding plan of the Transit Preventive Maintenance group listing to program \$7 million in Surface Transportation Block Grant (STP) funding and updates thirty-three projects to include changes in Surface Transportation Block Grant Program/Congestion Mitigation and Air Quality Improvement Program (CMAQ) funding that reflect planned obligations, actual obligations, and programming decisions;
- Updates the funding plans of nine individually listed projects to reflect the latest programming decisions in the Transit Capital Priorities (TCP) Program;
- Updates the funding plan of the Napa Valley Transportation Authority's Rolling Stock Replacement project to reflect the award of \$6.3 million in Federal Transit Administration (FTA) discretionary funding;
- Updates the funding plans and back-up listings of six State Highway Operation and Protection Program (SHOPP) funded group listings to reflect the latest information from Caltrans;
- Updates the funding plan and back-up listing of the Local Highway Bridge Program (HBP) to reflect the latest programming changes;
- Carries over six individual listed FTA funded projects and one FTA funded group listing from the 2021 TIP with no change in the scope, schedule, or funding;
- Updates the funding plans of two projects to reflect programming changes in the Active Transportation Program (ATP) and State Transportation Improvement Program (STIP); and
- Updates the funding plan of the SR 37 Interim Project Sears Point to Mare Island project to reflect the programming of the National Highway Performance Program (NHPP) and STP funds.

The administrative modification is financially constrained by year and MTC relies on the State's programming capacity in the amount of \$346 million in SHOPP funds, \$112.5 million in HBP funds, \$1.6 million in Proposition 1B funds, \$7 million in ATP funds, \$3 million in RIP-COVID21 funds, \$9 million in Road Repair and Accountability Act (SB1) funds, \$27,100 in

Attachment B MTC Resolution No. 4545 Page 2 of 12

repurposed earmark funds, \$460,000 in Community Project Funding/Congressionally Directed Spending (CPFCDS), \$17 million in NHPP funds, \$8.5 million in FTA-COVID relief funds and \$22 million in FTA discretionary funding. MTC's 2023 TIP, as revised with Revision No. 2023-01, remains in conformity with the applicable State Implementation Plan (SIP) for air quality and the revision does not interfere with the timely implementation of the Transportation Control Measures contained in the SIP.

Revision 2023-02 is an amendment that revises 35 projects with a net funding increase of approximately \$86 million. The revision was referred by the Programming and Allocations Committee on December 14, 2022, and approved by the MTC Commission on December 21, 2022. Caltrans approval was received on January 9, 2023, and final federal approval was received on January 27, 2023. Among other changes, this revision:

- Amends three new Surface Transportation Block Grant Program/Congestion Mitigation and Air Quality Improvement Program (STP/CMAQ) funded projects into the TIP, carry's forward one existing STP funded project from the 2021 TIP, and updates the funding plans of 21 STP/CMAQ funded projects to reflect recent obligations and programming decisions;
- Amends one new project into the TIP and updates the funding plan of one existing project to reflect changes in the Transit Capital Priorities Program; and
- Adds three new projects to reflect awards of Community Project Funding grants, repurposed earmark funds, and other federal programs.

Changes made with this revision do not affect the air quality conformity finding or conflict with the financial constraint requirements.

Revision 2023-03 is an administrative modification that revises four projects with a net funding increase of approximately \$26 million. The revision was approved into the Federal-Statewide TIP by the Deputy Executive Director on February 10, 2023. Among other changes, this revision:

- Updates the funding plans of San Francisco's Folsom Streetscape project and Yerba Buena Island Ramp Improvements project to reflect the awards of Federal Earmarks; and
- Updates the funding plan of the Treasure Island Mobility Management Agency project to reflect changes in schedule and the programming of Affordable Housing Sustainable Communities (AHSC) funds.

The administrative modification is financially constrained by year and MTC relies on the State's programming capacity in the amount of \$9.2 million in RIP funds, \$475,000 in repurposed earmark funds, \$750,000 in AHSC funds, \$18 million in RAISE funds, \$390,000 in TFCA funds, and \$3 million in Ferry Boat Discretionary (FBD) funds. MTC's 2023 TIP, as revised with Revision No. 2023-03, remains in conformity with the applicable State Implementation Plan (SIP) for air quality and the revision does not interfere with the timely implementation of the Transportation Control Measures contained in the SIP.

Attachment B MTC Resolution No. 4545 Page 3 of 12

Revision 2023-04 is an administrative modification that revises three projects with a net funding increase of approximately \$2.7 million. The revision was approved into the Federal-Statewide TIP by the Deputy Executive Director on March 16, 2023. Among other changes, this revision:

- Updates the funding plan of SolTrans Bus Replacement project to reflect the award of Community Project Funding/Congressionally Directed Spending (CPFCDS) funds and programming changes in Congestion Management and Air Quality Improvement Program funds; and
- Updates the funding plan of Livermore Amador Valley Transit Authority's LAVTA and CCCTA Hydrogen Fueling Stations project to reflect the fund source change from the FHWA Highway Infrastructure Program (HIP) to Any Area State-Carbon Reduction Program (State-CRP) funds.

The Administrative modification is financially constrained by year and MTC relies on the State's programming capacity in the amount of \$2 million in CPFCDS funds and \$13.2 million in State-CRP funds. MTC's 2023 TIP, as revised with Revision No. 2023-04, remains in conformity with the applicable State Implementation Plan (SIP) for air quality and the revision does not interfere with the timely implementation of the Transportation Control Measures contained in the SIP.

Revision 2023-05 is an amendment that revises seven projects with a net funding increase of approximately \$10 million. The revision was referred by the Programming and Allocations Committee on February 8, 2023, and approved by the MTC Commission on February 22, 2023. Caltrans approval was received on April 24, 2023, and final federal approval was received on April 28, 2023. Among other changes, this revision:

- Updates the funding plan of Union City Transit's Electric Bus Procurement Program to reflect the award of \$9.3 million in Federal Transit Administration Low or No Emissions Vehicle Program discretionary funding; and
- Updates the funding plans of six projects to reflect past or planned obligations of federal funding or changes in the project schedule.

Changes made with this revision do not affect the air quality conformity finding or conflict with the financial constraint requirements.

Revision 2023-06 is an administrative modification that revises 18 projects with a net funding increase of \$117,220. The revision was approved into the Federal-Statewide TIP by the Deputy Executive Director on April 21, 2023. Among other changes, this revision:

- Updates the funding plan or implementing agency of five projects with Surface Transportation Block Grant/Congestion Mitigation and Air Quality Improvement Program (STP/CMAQ) funds;
- Updates the funding plan of BART's Transbay Core Capacity Improvements project to reflect the award of \$39.8 million in Federal Transit Administration (FTA) Capital Investment Grant (CIG) funding;
- Updates the funding plan of WETA's Ferry Major Component Rehab/Replacement project to reflect the award of \$2.1 million in repurposed earmark funding;

Attachment B MTC Resolution No. 4545 Page 4 of 12

- Updates the funding plans and back-up listings of two grouped listings and updates the funding plans of four individually-listed projects to reflect the latest programming decisions in the Transit Capital Priorities (TCP) Program; and
- Updates the funding plans and back-up listings of three State Highway Operation and Protection Program (SHOPP) funded group listings to reflect the latest information from Caltrans.

The Administrative modification is financially constrained by year and MTC relies on the State's programming capacity in the amount of \$8.5 million in SHOPP funds, \$2.4 million in repurposed earmark funds, and \$39.8 million in CIG funds. MTC's 2023 TIP, as revised with Revision No. 2023-06, remains in conformity with the applicable State Implementation Plan (SIP) for air quality and the revision does not interfere with the timely implementation of the Transportation Control Measures contained in the SIP.

Revision 2023-07 is an amendment that revises three projects with a net funding increase of approximately \$56 million. The revision was referred by the Programming and Allocations Committee on March 8, 2023, and approved by the MTC Commission on March 22, 2023. Caltrans approval was received on April 8, 2023 and final federal approval was received on May 12, 2023. Among other changes, this revision:

- Adds the Napa Valley Vine Trail from Yountville to St. Helena project to reflect the award of \$3.2 million in Community Project Funding/Congressionally Directed Spending;
- Adds the Central Contra Costa Transit Agency's Replacement Diesel Bus Program to reflect the programming of \$18 million in Federal Transit Administration (FTA) formula funds available through the Transit Capital Priorities Program; and
- Adds the Bay Bridge Forward West Grand HOV/Bus Only Lane back into the TIP and expands the description and funding of the project.

Changes made with this revision do not affect the air quality conformity finding or conflict with the financial constraint requirements.

Revision 2023-08 is an amendment that revises six projects with a net funding increase of approximately \$187 million. The revision was referred by the Programming and Allocations Committee on April 12, 2023, and approved by the MTC Commission on April 26, 2023. Caltrans was received on May 24, 2023, and final federal approval was received on May 26, 2023. Among other changes, this revision:

- Updates the funding plan of Contra Costa County's Byron Highway Vasco Road Connection project to reflect the latest cost and schedule;
- Adds the Santa Clara Valley Transportation Authority's Cerone Operations Command and Control Center project to the TIP; and
- Adds the Promoting Resilient Operations for Transformative, Efficient, and Cost-saving Transportation (PROTECT) Program Planning Studies grouped listing to the TIP.

Changes made with this revision do not affect the air quality conformity finding or conflict with the financial constraint requirements.

Attachment B MTC Resolution No. 4545 Page 5 of 12

Revision 2023-09 is an administrative modification that revises 37 projects with a net funding increase of \$93.7 million. The revision was approved into the Federal-Statewide TIP by the Deputy Executive Director on May 12, 2023. Among other changes, this revision:

- Updates the funding plans of twenty-one projects with Surface Transportation Block Grant/Congestion Mitigation and Air Quality Improvement Program (STP/CMAQ) funds;
- Updates the funding plan of ACTC's East Bay Greenway Multimodal project to reflect the fund code change from RTP-LRP to \$19.5 million in Active Transportation Program (ATP) funding;
- Updates the funding plan of SFCTA's Yerba Buena Island (YBI) Ramp Improvements project to reflect the advance of \$2.2 million in Community Project Funding/Congressionally Directed Spending (CPF/CDS) funds;
- Updates the funding plans and back-up listings of two grouped listings and updates the funding plans of ten individually-listed projects to reflect the latest programming decisions in the Transit Capital Priorities (TCP) Program;
- Updates the funding plan and back-up listing of the Local Highway Bridge Program (HBP) to reflect the latest programming changes; and
- Updates the funding plan and back-up listing of the State Highway Operation and Protection Program (SHOPP) Safety Improvements Collision Reduction group listing to reflect the latest information from Caltrans.

The Administrative modification is financially constrained by year and MTC relies on the State's programming capacity in the amount of \$15.1 million in SHOPP funds, \$167,921 in Local Bridge Seismic Retrofit Account program, \$275,000 in Federal Transit Administration 5311 Rural Area Program funds, \$1.8 million in Capital Investment Grants (CIG), \$2.2 million in CPF/CDS funds, and \$19.5 million in ATP funds. MTC's 2023 TIP, as revised with Revision No. 2023-09, remains in conformity with the applicable State Implementation Plan (SIP) for air quality and the revision does not interfere with the timely implementation of the Transportation Control Measures contained in the SIP.

Revision 2023-10 is an amendment that revises 65 projects with a net funding increase of approximately \$2.4 billion. The revision was referred by the Programming and Allocations Committee on May 10, 2023, and approved by the MTC Commission on May 24, 2023. Caltrans approval was received on June 6, 2023, and final federal approval was received on June 8, 2023. Among other changes, this revision:

- Adds 48 new projects and updates the funding plans of eight existing projects to reflect the programming of One Bay Area Grant (OBAG) 3 funds;
- Adds one new OBAG 2 funded project;
- Reflects the award of federal earmark funding to Menlo Park's Middle Ave Pedestrian and Bicycle Undercrossing, Caltrain's Fencing for Right of Way, and Caltrain's Electrification projects;
- Adds the Valley Link Rail System Phase 1 project to the TIP, and
- Updates the funding plans of three Transit Capital Priorities funded projects.

Attachment B MTC Resolution No. 4545 Page 6 of 12

Changes made with this revision do not affect the air quality conformity finding or conflict with the financial constraint requirements.

Revision 2023-11 is an administrative modification that revises 12 projects with no net change in funding across all program years. The revision was approved into the Federal-Statewide TIP by the Deputy Executive Director on May 31, 2023. Among other changes, this revision updates the funding plans of 11 projects to change the sources of funding between Surface Transportation Block Grant/Congestion Mitigation and Air Quality Improvement (STP/CMAQ) and Coronavirus Response and Relief Supplemental Appropriations Act (CRRSAA) of 2021 funds. The Administrative modification is financially constrained by year. MTC's 2023 TIP, as revised with Revision No. 2023-11, remains in conformity with the applicable State Implementation Plan (SIP) for air quality and the revision does not interfere with the timely implementation of the Transportation Control Measures contained in the SIP.

Revision 2023-12 is an administrative modification that revises 15 projects with a net funding increase of \$37 million. The revision was approved into the Federal-Statewide TIP by the Deputy Executive Director on June 8, 2023. Among other changes, this revision:

- Updates the funding plans of four projects with Surface Transportation Block Grant/Congestion Mitigation and Air Quality Improvement Program (STP/CMAQ) funds;
- Updates the funding plans of San Mateo CCAG's Improve US 101 Operations near Route 92 and WETA's Ferry Major Component Rehab/Replacement projects to reflect the addition of Community Project Funding/Congressionally Directed Spending (CPF/CDS) funds; and
- Updates the funding plan and back-up listing of one grouped listing and updates the funding plans of six individually-listed projects to reflect the latest programming decisions in the Transit Capital Priorities (TCP) Program.

The Administrative modification is financially constrained by year and MTC relies on the State's programming capacity in the amount of \$2.5 million in CPF/CDS funds. MTC's 2023 TIP, as revised with Revision No. 2023-12, remains in conformity with the applicable State Implementation Plan (SIP) for air quality and the revision does not interfere with the timely implementation of the Transportation Control Measures contained in the SIP.

Revision 2023-13 is an amendment that revises 12 projects with a net funding increase of approximately \$193 million. The revision was referred by the Programming and Allocations Committee on June 14, 2023, and approved by the MTC Commission on June 28, 2023. Caltrans approval was received on July 20, 2023, and final federal approval was received on July 21, 2023. Among other changes, this revision:

- Adds two new projects into the TIP and updates the funding plan of one existing project to reflect the award of federal discretionary funding;
- Adds four new One Bay Area Grant (OBAG) Program 2 and 3 funded projects into the TIP and updates the funding plan of one existing OBAG2 funded project; and
- Adds two new projects and updates the funding plan of one existing project to reflect the programming of funds through the Transit Capital Priorities (TCP) Program.

Attachment B MTC Resolution No. 4545 Page 7 of 12

Changes made with this revision do not affect the air quality conformity finding or conflict with the financial constraint requirements.

Revision 2023-14 is an administrative modification that revises 10 projects with a net funding increase of \$14.4 million. The revision was approved into the Federal-Statewide TIP by the Chief Deputy Executive Director on July 12, 2023. Among other changes, this revision:

- Updates the funding plans of six projects with Surface Transportation Block Grant/Congestion Mitigation and Air Quality Improvement Program (STP/CMAQ) funds;
- Updates the funding plan of Water Emergency Transportation Authority's (WETA) Fixed Guideway Connectors project to reflect the programming of \$8.5 million in Ferry Boat Program (FBP) funds; and
- Updates the funding plans of three individually-listed projects to reflect the latest programming decisions in the Transit Capital Priorities (TCP) Program.

The Administrative modification is financially constrained by year and MTC relies on the State's programming capacity in the amount of \$8.5 million in FBP funds. MTC's 2023 TIP, as revised with Revision No. 2023-14, remains in conformity with the applicable State Implementation Plan (SIP) for air quality and the revision does not interfere with the timely implementation of the Transportation Control Measures contained in the SIP.

Revision 2023-15 is an amendment that revises 23 projects with a net funding increase of approximately \$385 million. The revision was referred by the Programming and Allocations Committee on July 12, 2023, and approved by the MTC Commission on July 26, 2023. Caltrans approval was received on August 17, 2023, and final federal approval was received on August 20, 2023. Among other changes, this revision:

- Adds seven new projects and updates one existing project to reflect the recent rounds of Active Transportation Program (ATP) grants;
- Adds two new projects and updates the funding plans of three existing projects to reflect the latest One Bay Area Grant (OBAG 2 and 3) programming decisions;
- Adds four new projects and updates one existing project to reflect recent changes in the Transit Capital Priorities (TCP) Program;
- Adds the Santa Clara Valley Transportation Authority's (VTA) Transit Reliability Improvement and Performance System (TRIPS) project to reflect the award of approximately \$1.7 million in Strengthening Mobility and Revolutionizing Transportation (SMART) Grants Program funds; and
- Updates the funding plan and back-up listing of the Recreational Trails Program grouped listing to reflect the latest information from Caltrans.

Changes made with this revision do not affect the air quality conformity finding or conflict with the financial constraint requirements.

Revision 2023-16 is an administrative modification that revises 13 projects with a net funding increase of \$166.2 million. The revision was approved into the Federal-Statewide TIP by the Chief Deputy Executive Director on August 3, 2023. Among other changes, this revision:

Attachment B MTC Resolution No. 4545 Page 8 of 12

- Updates the funding plans of four projects with Surface Transportation Block Grant/Congestion Mitigation and Air Quality Improvement Program (STP/CMAQ) funds;
- Updates the funding plans of two individually-listed projects to reflect the latest programming decisions in the Transit Capital Priorities (TCP) Program; and
- Updates the funding plans and back-up listings of the Highway Bridge Program (HBP), Highway Safety Improvement Program (HSIP) and four State Highway Operation and Protection Program (SHOPP)-funded group listings to reflect the latest information from Caltrans.

The Administrative modification is financially constrained by year and MTC relies on the State's programming capacity in the amount of \$160.4 million in SHOPP, \$498,666 in Bridge-Seismic Bond and \$3.9 million in HBP funds. MTC's 2023 TIP, as revised with Revision No. 2023-16, remains in conformity with the applicable State Implementation Plan (SIP) for air quality and the revision does not interfere with the timely implementation of the Transportation Control Measures contained in the SIP.

Revision 2023-17 is an administrative modification that revises 12 projects with a net funding increase of \$13.5 million. The revision was approved into the Federal-Statewide TIP by Section Director, Funding Policy & Programs, on August 30, 2023. Among other changes, this revision:

- Updates the funding plan of two projects to reflect changes in the Congestion Mitigation and Air Quality Improvement Program (CMAQ) and Active Transportation Program (ATP);
- Updates the funding plan of five projects to reflect the addition of Community Project Funding/Congressionally Directed Spending (CPF/CDS) funds, Repurposed Earmark funds, and reprogramming of Ferry Boat Program (FBP) funds;
- Updates the funding plans of two individually-listed projects to reflect the latest programming decisions in the Transit Capital Priorities (TCP) Program; and
- Updates the funding plan and back-up listing of one State Highway Operation and Protection Program (SHOPP)-funded group listing to reflect the latest information from Caltrans.

The Administrative modification is financially constrained by year and MTC relies on the State's programming capacity in the amount of \$4.8 million in CPF/CDS funds, \$146,577 in Repurposed Earmark funds, and \$9.2 million in SHOPP funds. MTC's 2023 TIP, as revised with Revision No. 2023-17, remains in conformity with the applicable State Implementation Plan (SIP) for air quality and the revision does not interfere with the timely implementation of the Transportation Control Measures contained in the SIP.

Revision 2023-18 is an amendment that revises 28 projects with a net funding increase of approximately \$217 million. The revision was referred by the Programming and Allocations Committee on September 13, 2023, and approved by the MTC Commission on September 27, 2023. Caltrans approval was received on October 12, 2023, and final federal approval was received on October 13, 2023. Among other changes, this revision:

• Adds four new Active Transportation Program funded projects into the TIP;

Attachment B MTC Resolution No. 4545 Page 9 of 12

- Adds six new projects and updates the funding plans of two existing projects to reflect changes in the One Bay Area Grant (OBAG) 2 and 3 programs;
- Adds six new projects and updates five existing projects to reflect changes in the Transit Capital Priorities Program;
- Adds Woodside's Woodside Road Bicycle and Pedestrian Improvements East of I-280 and Santa Clara's Anna Drive Neighborhood Flood Protection projects to the TIP to reflect the award of Community Project Funding/Congressionally Directed Spending funds;
- Updates the funding plan of Santa Rosa CityBus's Electric Bus Replacement project to reflect the award of \$9.9 million in FTA discretionary Low- and No-Emission Vehicle Program funds; and
- Updates the funding plan of the Contra Costa Transportation Authority's I-80/San Pablo Dam Rd Interchange Reconstruction project to reflect the award of \$19.7 million in Trade Corridor Enhancement Program funds.

Changes made with this revision do not affect the air quality conformity finding or conflict with the financial constraint requirements.

Revision 2023-19 is an administrative modification that revises 10 projects with a net funding increase of \$160 million. The revision was approved into the Federal-Statewide TIP by the Chief Deputy Executive Director, on October 12, 2023. Among other changes, this revision:

- Updates the funding plan of Alameda County Transportation Commission's East Bay Greenway Multimodal project to change the fund source of \$39.4 million in RTP-LRP to SB1 Solutions for Suggested Corridors Program (SCCP) funds;
- Updates the funding plans of four individually-listed projects to reflect the latest programming decisions in the Transit Capital Priorities (TCP) Program; and
- Updates the funding plans and back-up listings of five State Highway Operation and Protection Program (SHOPP)-funded group listing to reflect the latest information from Caltrans.

The Administrative modification is financially constrained by year and MTC relies on the State's programming capacity in the amount of \$39.4 million in SB1 SCCP funds and \$153.5 million in SHOPP funds. MTC's 2023 TIP, as revised with Revision No. 2023-19, remains in conformity with the applicable State Implementation Plan (SIP) for air quality and the revision does not interfere with the timely implementation of the Transportation Control Measures contained in the SIP.

Revision 2023-20 is an administrative modification that revises 6 projects with a net funding decrease of \$25.9 million. The revision was approved into the Federal-Statewide TIP by the Chief Deputy Executive Director, on November 6, 2023. Among other changes, this revision:

- Updates the funding plan of Alameda County Transportation Commission's East Bay Greenway Multimodal project to change the fund source of \$39.4 million in RTP-LRP to SB1 Solutions for Suggested Corridors Program (SCCP) funds;
- Updates the funding plans of four individually-listed projects to reflect the latest programming decisions in the Transit Capital Priorities (TCP) Program; and

• Updates the funding plans and back-up listings of five State Highway Operation and Protection Program (SHOPP)-funded group listing to reflect the latest information from Caltrans.

The Administrative modification is financially constrained by year and MTC relies on the State's programming capacity in the amount of \$59.1 million in HBP funds, \$7.1 million in LBSRA funds, \$2 million in CPF/CDS funds, and \$760,000 in PROTECT funds. MTC's 2023 TIP, as revised with Revision No. 2023-20, remains in conformity with the applicable State Implementation Plan (SIP) for air quality and the revision does not interfere with the timely implementation of the Transportation Control Measures contained in the SIP.

Revision 2023-21 is an amendment that revises 13 projects with a net funding increase of approximately \$199.2 million. The revision was referred by the Programming and Allocations Committee on November 8, 2023, and approved by the MTC Commission on November 15, 2023. Caltrans approval was received on January 4, 2024, and final federal approval was received on January 5, 2024. Among other changes, this revision:

- Adds three new projects to reflect changes in the One Bay Area Grant (OBAG) 2 and 3 programs and Carbon Reduction Program (CRP) funds;
- Updates Emeryville's 40th Street Transit and Multi-Modal Enhancements project to reflect the programming of Affordable Housing and Sustainable Communities (AHSC) and Transportation Fund for Clean Air (TFCA) funds;
- Updates Caltrans Solano Westbound I-80 Cordelia Truck Scales project to reflect the programming of Senate Bill 1 (SB1) Trade Corridor Enhancement Program (TCEP) and Bridge Toll Regional Measure 3 (RM3) funds;
- Updates two existing projects to reflect recent changes in the Transit Capital Priorities (TCP) Program; and
- Adds six projects to the TIP to reflect the awards of Community Project Funding/Congressionally Directed Spending (CPF/CDS) funds.

Changes made with this revision do not affect the air quality conformity finding or conflict with the financial constraint requirements.

Revision 2023-22 is an administrative modification that revises 54 projects with a net funding decrease of \$14.9 million. The revision was approved into the Federal-Statewide TIP by the Chief Deputy Executive Director, on December 8, 2023. Among other changes, this revision:

- Updates the funding plans of 47 regional Surface Transportation Block Grant/Congestion Mitigation and Air Quality Improvement Program (STP/CMAQ) funded projects to reflect planned and actual obligations;
- Updates the funding plans of three projects to reflect the addition of Repurposed Earmark funds, Caltrans Settlement fees, and reprogramming of Ferry Boat Program (FBP) funds;
- Updates the funding plans of two individually-listed projects to reflect the latest programming decisions in the Transit Capital Priorities (TCP) Program; and
- Updates the funding plans and back-up listings of the Highway Bridge Program (HBP) and the Highway Safety Improvement Program (HSIP) funded group listings to reflect the latest information from Caltrans.

Attachment B MTC Resolution No. 4545 Page 11 of 12

The administrative modification is financially constrained by year and MTC relies on the State's programming capacity in the amount of \$50,000 in Repurposed Earmark funds, \$2.5M in FBP funds, \$50,000 in Regional Improvement Program (RIP) funds, \$32.6 million in HBP funds, \$313,000 in Local Bridge Seismic Retrofit Account (LBSRA) funds, and \$1.2 million in HSIP funds. MTC's 2023 TIP, as revised with Revision No. 2023-22, remains in conformity with the applicable State Implementation Plan (SIP) for air quality and the revision does not interfere with the timely implementation of the Transportation Control Measures contained in the SIP.

Revision 2023-23 is an amendment that revises 10 projects with a net funding increase of approximately \$30.6 million. The revision was referred by the Programming and Allocations Committee on December 13, 2023, and approved by the MTC Commission on December 20, 2023. Caltrans approval is expected in January, and final federal approval is expected in February 2024. Among other changes, this revision:

- Adds seven new projects to reflect changes in the One Bay Area Grant (OBAG) 2 and 3 and Carbon Reduction Program (CRP) programs;
- Updates Alameda County Transportation Commission's (ACTC) 7th Street Grade Separation project to change the fund source of \$55 million from Local Sales tax to Regional Measure 3 (RM3) funds and reflect the award of \$13.5M in Port and Freight Infrastructure Program (PFIP) funds; and
- Adds one project to the TIP to reflect the award of Community Project Funding/Congressionally Directed Spending (CPF/CDS) funds and update one project to program Repurposed Earmark funds.

Changes made with this revision do not affect the air quality conformity finding or conflict with the financial constraint requirements.

Revision 2023-24 is an administrative modification that revises 25 projects with a net funding increase of \$61.3 million. The revision was approved into the Federal-Statewide TIP by the Chief Deputy Executive Director, on January 11, 2024. Among other changes, this revision:

- Updates the funding plans of six regional Surface Transportation Block Grant/Congestion Mitigation and Air Quality Improvement Program (STP/CMAQ) funds;
- Updates the funding plans of four individually-listed projects to reflect the latest programming decisions in the Transit Capital Priorities (TCP) Program;
- Updates the funding plan of the Golden Gate Bridge Seismic Retrofit project to reflect the award of a \$400 million Bridge Investment Program (BIP) Grant; and
- Updates the funding plans and back-up listings of the Federal Lands Highways Program and Tribal Transportation Program (FLHP-TTP) and three State Highway Operation and Protection Program (SHOPP)-funded group listings to reflect the latest information from Caltrans.

The administrative modification is financially constrained by year and MTC relies on the State's programming capacity in the amount of \$4.8 million in FLHP-TTP funds and \$61.3 million in SHOPP funds. MTC's 2023 TIP, as revised with Revision No. 2023-24, remains in conformity with the applicable State Implementation Plan (SIP) for air quality and the revision does not

Attachment B MTC Resolution No. 4545 Page 12 of 12

interfere with the timely implementation of the Transportation Control Measures contained in the SIP.

Revision 2023-25 is an amendment that revises 23 projects with a net funding increase of \$301.7 million. The revision was referred by the Programming and Allocations Committee on January 10, 2024, and approved by the MTC Commission on January 24, 2024. Caltrans approval is expected in February, and final federal approval is expected in March 2024. Among other changes, this revision:

- Adds six new projects to the TIP and update two existing projects to reflect changes in the One Bay Area Grant (OBAG) 2 and 3 programs and Transit Capital Priorities (TCP) program;
- Adds two Alameda Contra Costa County Transit District (AC Transit) projects to the TIP to reflect the award of FY23 FTA Bus Low- and No-Emission Grant funds; and
- Add eight projects and revise two existing projects to reflect the award of Community Project Funding/Congressionally Directed Spending (CPF/CDS) funds, Repurposed Earmarks, Safe Streets For All (SS4A) grants, and Transit and Intercity Rail Capital Program (TIRCP) funds.

Changes made with this revision do not affect the air quality conformity finding or conflict with the financial constraint requirements.

Revision 2023-26 is a pending administrative modification.

Revision 2023-27 is an amendment that revises 13 projects with a net funding increase of <u>\$189.1</u> million. The revision was referred by the Programming and Allocations Committee on February 14, 2024, and approved by the MTC Commission on February 28, 2024. Caltrans approval is expected in March, and final federal approval is expected in April 2024. Among other changes, this revision:

- Adds six new projects to the TIP and update three existing projects to reflect changes in the One Bay Area Grant (OBAG) 2 and 3 programs, Carbon Reduction Program (CRP), and Transit Capital Priorities (TCP) program;
- Adds Alameda County's Lower San Lorenzo Creekway Trail project to the TIP to reflect the award of \$17.2 million in Active Transportation Program (ATP) funds;
- Adds Alameda County Transportation Commission's (ACTC) I-80 Gilman Interchange Improvements project to reflect the awards of \$2 million in a Repurposed Earmark and \$3.7 million in State Transportation Improvement Program (STIP) supplemental funds; and
- Adds San Francisco Municipal Transportation Agency's (SFMTA) Howard Streetscape Improvement project to the TIP to reflect the award of \$23 million in FY22 Rebuilding American Infrastructure with Sustainability and Equity (RAISE) grant.

Changes made with this revision do not affect the air quality conformity finding or conflict with the financial constraint requirements.

COMMISSION AGENDA ITEM 6f

Metropolitan Transportation Commission Programming and Allocations Committee

February 14, 2024

Agenda Item 2f - 24-0142

MTC Resolution No. 4545, Revised

Subject:

2023 Transportation Improvement Program (TIP) Amendment 2023-27.

Background:

The federally required TIP is a comprehensive listing of Bay Area surface transportation projects that receive federal funds, are subject to a federally required action or are regionally significant. As required by state statutes, MTC, as the federally designated Metropolitan Planning Organization (MPO) for the nine-county San Francisco Bay Area Region, must prepare and adopt the TIP every two years. The 2023 TIP, covering the four-year period from FY 2022-23 through 2025-26, was adopted by the Commission on September 28, 2022, and was approved by the Federal Highway Administration (FHWA) and Federal Transit Administration (FTA) on December 16, 2022. The 2023 TIP is valid for four years under federal regulations. The TIP may be revised to make necessary changes prior to the next update. The TIP is posted on MTC's website at: https://mtc.ca.gov/funding/transportation-improvement-program-tip.

Amendment 2023-27 makes revisions to 12 projects with a net funding increase of \$180.7 million. Among other changes this revision will:

- Add six new projects to the TIP and update three existing projects to reflect changes in the One Bay Area Grant (OBAG) 2 and 3 programs, Carbon Reduction Program (CRP), and Transit Capital Priorities (TCP) program;
- Add Alameda County's Lower San Lorenzo Creekway Trail project to the TIP to reflect the award of \$17.2 million in Active Transportation Program (ATP) funds; and
- Add San Francisco Municipal Transportation Agency's (SFMTA) Howard Streetscape Improvement project to the TIP to reflect the award of \$23 million in FY22 Rebuilding American Infrastructure with Sustainability and Equity (RAISE) grant.

The TIP Revision Summary for this amendment is attached (Attachment 1) and is also posted at: https://mtc.ca.gov/funding/transportation-improvement-program/2023-tip/2023-tip-revisions.

The 2023 TIP is designed such that, once implemented, it makes progress toward achieving the performance targets established per federal regulations.

The revisions made pursuant to this amendment will not change the air quality conformity finding; therefore, a conformity determination is not required.

The TIP public participation process also serves to satisfy the public involvement requirements of the FTA annual Program of Projects for applicable funds.

This amendment will be transmitted to Caltrans after Commission approval; Caltrans will then forward the amendment to FTA and FHWA for final federal agency review and approval.

Issues:

None.

Recommendations:

Refer MTC Resolution No. 4545, Revised to the Commission for approval.

Attachments:

- Attachment 1: Summary Report of Amended Projects for TIP Amendment 2023-27
- MTC Resolution No. 4545, Revised

Ing Fremies

Andrew B. Fremier

Attachment 1: Summary Report of Amended Projects for TIP Amendment 2023-27; and MTC Resolution No. 4545, Revised have been updated and are attached to the Commission memo in this packet.



Metropolitan Transportation Commission

Legislation Details (With Text)

File #:	24-0136	Version:	1	Name:		
Туре:	Report			Status:	Commission Approval	
File created:	1/4/2024			In control:	Programming and Allocations Committee	
On agenda:	2/14/2024			Final action:		
Title:	MTC Resolution	on No. 4629.	FY	2024-25 MTC F	und Estimate.	
	Transportatior State of Good	n Developmer Repair (SGR	nt A) Pi	ct (TDA) Local 1 rogram, Assemb	ment and distribution of approximately \$1 billion ir ransportation Fund, State Transit Assistance (ST/ ly Bill 1107 (AB 1107), transit-related bridge toll, a DP) funds for FY 2024-25.	A),
Sponsors:						
Indexes:						
Code sections:						
Attachments:	<u>7a_24-0136_</u> \$	Summary_Sh	eet_	Update to Cor	nmission.pdf	
	<u>7a_24-0136_l</u>	Jpdated_MTC	<u>R</u>	esolution_No_4	<u>629.pdf</u>	
	<u>7a_24-0136_</u> F	PAC_Summa	y (Sheet_MTC_Re	solution_No_4629_Fund_Estimate.pdf	
	<u>7a_24-0136_</u> F	-und_Estimat	<u>e</u> F	Presentation.pdf		
	<u>3a_24-0136_</u>	Summary_Sh	eet	MTC_Resolution	n No 4629 Fund Estimate.pdf	
	<u>3a_24-0136_</u> N	MTC_Resolut	ion	<u>No_4629.pdf</u>		
	<u>3a_24-0136_</u> F	Fund_Estimat	e F	Presentation.pdf		
Date	Ver. Action By	,		Ac	tion Result	

Subject:

MTC Resolution No. 4629. FY 2024-25 MTC Fund Estimate.

Annual Fund Estimate and proposed apportionment and distribution of approximately \$1 billion in Transportation Development Act (TDA) Local Transportation Fund, State Transit Assistance (STA), State of Good Repair (SGR) Program, Assembly Bill 1107 (AB 1107), transit-related bridge toll, and Low Carbon Transit Operations Program (LCTOP) funds for FY 2024-25.

Presenter:

Terence Lee

Recommended Action:

Commission Approval

Attachments: List any attachments.

Metropolitan Transportation Commission

February 28, 2024

Agenda Item 7a - 24-0136

Programming and Allocations Committee – Update to Commission MTC Resolution No 4629. Fiscal Year 2024-25 MTC Fund Estimate

Subject:

This memorandum summarizes changes that were made to the materials associated with MTC Programming and Allocations Committee Agenda Item 3a: MTC Resolution No. 4629 – Fiscal Year 2024-25 MTC Fund Estimate.

Background:

On February 14, 2024, staff presented an overview of the Fiscal Year 2024-25 MTC Fund Estimate. The Programming and Allocations Committee packet included Attachment A to MTC Resolution No. 4629, which did not properly capture recent Transportation Development Act (TDA) refunds from County Connection, Suisun City, Solano County, Santa Rosa, and Sonoma County Transit. These omissions thus understated the amount of funding available for allocation.

Attachment A to MTC Resolution No. 4629 has been revised to include these refunds and to reflect the correct amounts available for allocation.

Recommendations:

Information.

Attachments:

- MTC Resolution No. 4629 Attachment A (Revised February 14, 2024)
- February 14, 2024 Programming and Allocations Committee agenda item 3a

And Fremier

Andrew B. Fremier

Date: February 28, 2024 W.I.: 1511 Referred by: PAC

ABSTRACT

MTC Resolution No. 4629

This resolution approves the FY 2024-25 Fund Estimate, including the distribution and apportionment of Transportation Development Act (TDA), State Transit Assistance (STA), State of Good Repair (SGR) Program, Assembly Bill (AB) 1107 sales tax, Low Carbon Transit Operations (LCTOP) cap-and-trade auction revenues, transit-related bridge toll funds, and Senate Bill (SB) 125 funds for transit operating assistance.

Further discussion of this action is contained in the MTC Programming and Allocations Summary Sheets dated February 14, 2024.

Date: February 28, 2024 W.I.: 1511 Referred by: PAC

RE: Determination of Transportation Development Act (TDA) Area Apportionments and Proposed Distribution of Operating Funds for FY 2024-25

METROPOLITAN TRANSPORTATION COMMISSION RESOLUTION NO. 4629

WHEREAS, the Metropolitan Transportation Commission (MTC) is the regional transportation planning agency for the San Francisco Bay Area pursuant to Government Code Section 66500 *et seq.*; and

WHEREAS, the Transportation Development Act (TDA), Public Utilities Code (PUC) Sections 99200 <u>et seq</u>., provides that funds are made available from the Local Transportation Fund (LTF) for various transportation purposes; and

WHEREAS, pursuant to 21 California Code of Regulations Section 6620, the County Auditor for each of the nine counties in the Bay Area has submitted the revised and new TDA fund estimates for FY 2023-24 and FY 2024-25 as shown in Attachment A to this resolution, attached hereto and incorporated herein as though set forth at length; and

WHEREAS, MTC is required to determine and advise all prospective claimants, prior to March 1 each year, of all area apportionments from the LTF for the following fiscal year pursuant to 21 California Code of Regulations Section 6644; and

WHEREAS, all area apportionments of TDA funds for the 2024-25 fiscal year are shown in Attachment A to this resolution, attached hereto and incorporated herein as though set forth at length; and

WHEREAS, MTC has prepared a proposed distribution of operating/capital assistance funds, including TDA, State Transit Assistance (STA) pursuant to Public Utilities Code § 99310 <u>et seq</u>.), State of Good Repair (SGR) Program pursuant to Public Utilities Code § 99312.1, Low Carbon Transit Operations Program (LCTOP) pursuant to Health and Safety Code § 39719(b)(1)(B), the twenty-five percent (25%) of the one-half cent transaction and use tax collected pursuant to PUC Section 29142.2 (AB 1107), and estimates of certain toll bridge revenues (SHC §§ 30910 <u>et seq</u>.), in order to provide financial information to all prospective claimants to assist them in developing budgets in a timely manner; and MTC Resolution No. 4629 Page 2

WHEREAS, the proposed distribution of such operating assistance funds is also shown in Attachment A; now, therefore, be it

<u>RESOLVED</u>, that MTC approves the area apportionments of TDA funds, and the proposed distribution of operating assistance funds for the 2024-25 fiscal year as shown in Attachment A, subject to the conditions noted therein; and, be it further

<u>RESOLVED</u>, that MTC intends to allocate operating assistance funds for the 2024-25 fiscal year, based on the area apportionments of TDA funds, the proposed distribution of operating assistance funds and upon the receipt of appropriate claims from eligible claimants; and, be it further

<u>RESOLVED</u>, that Attachment A may be revised by the MTC Executive Director or his/her designee to reflect funds returned to the Local Transportation Fund and expired capital allocations or by approval of the MTC Programming and Allocations Committee, except that any significant changes shall be submitted to the full Commission for approval.

METROPOLITAN TRANSPORTATION COMMISSION

Alfredo Pedroza, Chair

The above resolution was approved by the Metropolitan Transportation Commission at a regular meeting of the Commission held in San Francisco, California, and at other remote locations, on February 28, 2024.

FY 2024-25 FUND ESTIMATE REGIONAL SUMMARY

Attachment A Res No. 4629 Page 1 of 19 2/28/2024

			TDA I	REGIONAL SUMM	ARY TABLE			
Column	Α	В	С	D	Ε	F	G	H=Sum(A:G)
	6/30/2023	FY2022-24	FY2023-24	FY2023-24	FY2023-24	FY2024-25	FY2024-25	FY2024-25
		Outstanding						
Apportionment	Balance ¹	Commitments,	Original	Revenue	Revised Admin. &	Revenue	Admin. & Planning	Available for
Jurisdictions	Balance	Refunds, &	Estimate	Adjustment	Planning Charge	Estimate	Charge	Allocation
		Interest ²						
Alameda	50,671,967	(121,777,896)	113,845,387	(10,340,581)	(4,140,192)	104,539,854	(4,181,594)	128,616,944
Contra Costa	53,390,374	(68,640,459)	60,006,712	(3,285,200)	(2,268,860)	58,423,157	(2,336,927)	95,288,796
Marin	268,925	(12,988,604)	14,839,778	2,311,280	(686,042)	17,494,079	(699,762)	20,539,655
Napa	5,176,302	(12,237,155)	12,368,198	(122,121)	(489,843)	12,490,999	(499,640)	16,686,740
San Francisco	6,292,656	(810,261)	51,445,000	(2,477,500)	(1,958,700)	50,292,500	(2,011,701)	100,771,995
San Mateo	13,838,281	(2,143,708)	60,360,105	(5,164,400)	(2,207,828)	58,595,049	(2,343,801)	120,933,697
Santa Clara	12,071,491	(146,726,118)	145,007,000	(655,663)	(5,774,053)	147,383,000	(5,895,320)	145,410,337
Solano	45,432,860	(38,291,928)	27,790,758	857,224	(1,888,475)	28,647,982	(1,888,475)	60,659,947
Sonoma	35,278,789	(34,577,042)	33,200,000	(2,600,000)	(1,224,000)	31,500,000	(1,260,000)	60,317,74
TOTAL	\$222,421,643	(\$438,193,171)	\$518,862,938	(\$21,476,960)	(\$20,637,993)	\$509,366,620	(\$21,117,220)	\$749,225,85
	STA, AB 1107, BR	IDGE TOLL, LOW C	ARBON TRANSIT C	PERATIONS PRO	GRAM, SGR PROGE	RAM, & SB125 REG	GIONAL SUMMARY	TABLE
	Column		Α		В	С	D	E=Sum(A:D)
			6/30/2023		FY2022-24	FY2023-24	FY2024-25	FY2024-25
	- 10		Balance		Outstanding	·· ·	Revenue	Available for
	Fund Source		(w/ interest) ¹		Commitments ²	Revenue Estimate	Estimate	Allocation
State Transit Assis	tance							
Revenue-Base	ed		78,481,735		(134,288,345)	258,125,769	249,517,946	451,837,102
Population-Ba	ased		99,313,121		(75,803,454)	93,383,567	90,269,467	207,162,699
SUBTOTAL			177,794,856		(210,091,799)	351,509,336	339,787,413	658,999,80
AB1107 - BART Dis	strict Tax (25% Share)	0		(104,000,000)	104,000,000	104,000,000	104,000,000
Bridge Toll Total								
MTC 2% Toll F	Revenue		8,965,253		(6,735,076)	1,450,000	1,450,000	5,130,17
5% State Gen	eral Fund Revenue		24,330,375		(18,286,723)	3,476,936	3,511,706	13,032,29
SUBTOTAL			33,295,628		(25,021,799)	4,926,936	4,961,706	18,162,47
Low Carbon Transi	it Operations Progra	m	0		0	78,260,504	66,585,278	144,845,78
State of Good Rep	air Program							
Revenue-Base	ed³		21,759		(33,656,207)	33,656,207	34,666,010	34,687,76
Population-Ba	ased		20,109,423		(31,799,022)	12,175,989	12,541,311	13,027,70
SUBTOTAL			20,131,181		(65,455,229)	45,832,196	47,207,321	47,715,46
Senate Bill 125 Fui	nding		0		0	0	171,187,549	171,187,54
TOTAL			\$231,221,665		(\$404,568,827)	\$584,528,972	\$733,729,266	\$1,144,911,07

Please see Attachment A pages 2-19 for detailed information on each fund source.

1. Balance as of 6/30/23 is from the MTC FY2022-23 Audit, and it contains both funds available for allocation and funds that have been allocated but not disbursed.

2. The outstanding commitments figure includes all unpaid allocations as of 6/30/23, and FY2023-24 allocations as of 1/31/24.

										Attachment A	
FY 2024-25 FUND ESTIMA	TE									Res No. 4629	
TRANSPORTATION DEVEL	OPMENT ACT FUNE	DS								Page 2 of 19	
ALAMEDA COUNTY										2/28/2024	
FY2023-24 TDA Revenue Estim	nate				FY2024-25 TDA	Revenue Estimate					
FY2023-24 Generation Estin	nate Adjustment				FY2024-25 Co	ounty Auditor's Ger	neration Estimate				
1. Original County Auditor	r Estimate (Feb, 23)		113,845,387		13. County	Auditor Estimate				104,539,854	
2. Revised Estimate (Feb,	24)		103,504,806		FY2024-25 Pl	anning and Admini	istration Charges				
3. Revenue Adjustment (L	ines 2-1)			(10,340,581)	14. MTC A	dministration (0.5%	of Line 13)		522,699		
FY2023-24 Planning and Ad	ministration Charges A	djustment		· · ·	15. County Administration (0.5% of Line 13) 522,699						
4. MTC Administration (0.	5% of Line 3)		(51,703)		16. MTC PI	anning (3.0% of Lin	e 13)		3,136,196		
5. County Administration	(Up to 0.5% of Line 3) ⁴		(51,703)		17. Total C	harges (Lines 14+15	5+16)			4,181,594	
6. MTC Planning (3.0% of	Line 3)		(310,217)		18. TDA Ge	enerations Less Cha	rges (Lines 13-17)			100,358,260	
7. Total Charges (Lines 4+	5+6)			(413,623)	FY2024-25 TI	DA Apportionment	By Article				
8. Adjusted Generations L	ess Charges (Lines 3-7)			(9,926,958)	19. Article	3.0 (2.0% of Line 18	3)		2,007,165		
FY2023-24 TDA Adjustment	By Article				20. Funds	Remaining (Lines 1	8-19)			98,351,095	
9. Article 3 Adjustment (2	.0% of line 8)		(198,539)		21. Article 4.5 (5.0% of Line 20)			4,917,555			
10. Funds Remaining (Lin	es 8-9)			(9,728,419)	22. TDA Ar	ticle 4 (Lines 20-21)		9			
11. Article 4.5 Adjustment			(486,421)								
12. Article 4 Adjustment (Lines 10-11)			(9,241,998)							
Column	A	В	C=Sum(A:B)	D	E	F	G	H=Sum(C:G)	1	J=Sum(H:I)	
containin	6/30/2023	FY2022-23	6/30/2023	FY2022-24	FY2023-24	FY2023-24	FY2023-24	6/30/2024	FY2024-25	FY2024-25	
Apportionment	Balance		Balance	Outstanding	Transfers/	Original	Revenue	Projected	Revenue	Available for	
Jurisdictions	(w/o interest)	Interest	(w/ interest) ¹	Commitments ²	Refunds	Estimate	Adjustment	Carryover	Estimate	Allocation	
Article 3	7,484,280	113,954	7,598,234	(6,265,191)	0	2,185,831	(198,539)	3,320,335	2,007,165	5,327,500	
Article 4.5	897,011	15,071	912,082	(5,780,948)	0	5,355,287	(486,421)	0	4,917,555	4,917,555	
SUBTOTAL	8,381,291	129,025	8,510,316	(12,046,139)	0	7,541,118	(684,960)	3,320,335	6,924,720	10,245,055	
Article 4											
AC Transit											
District 1	8,408,316	103,272	8,511,588	(68,058,207)	0	65,495,586	(5,948,967)	0	60,180,711	60,180,711	
District 2	2,261,460	27,636	2,289,096	(17,968,329)	0	17,245,657	(1,566,424)	0	15,957,528	15,957,528	
BART ³	12,398	470	12,868	(142,139)	0	142,186	(12,915)	0	101,010	101,010	
LAVTA	20,012,120	259,243	20,271,363	(20,272,880)	0	14,669,457	(1,332,427)	13,335,512	13,382,358	26,717,870	
Union City	11,596,383	184,358	11,780,741	(3,994,207)	0	4,197,568	(381,265)	11,602,837	3,811,933	15,414,770	
SUBTOTAL	42,290,676	574,980	42,865,656	(110,435,762)	0	101,750,453	(9,241,998)	24,938,349	93,433,540	118,371,889	
GRAND TOTAL	\$50,671,967	\$704,005	\$51,375,972	(\$122,481,900)	\$0	\$109,291,571	(\$9,926,958)	\$28,258,684	\$100,358,260	\$128,616,944	

2. The outstanding commitments figure includes all unpaid allocations as of 6/30/23, and FY2022-23 allocations as of 1/31/24.

3. Details on the proposed apportionment of BART funding to local operators are shown on page 15 of the Fund Estimate.

4. Unclaimed County Administration charges will be redistributed as carryover for apportionment jurisdictions.

										Attachment A
FY 2024-25 FUND ESTIMA	TE									Res No. 4629
TRANSPORTATION DEVEL	OPMENT ACT FUNE	DS								Page 3 of 19
CONTRA COSTA COUNTY										2/28/2024
FY2023-24 TDA Revenue Estim	ate				FY2024-25 TDA	Revenue Estimate				
FY2023-24 Generation Estim	nate Adjustment				FY2024-25 Co	ounty Auditor's Ger	neration Estimate			
1. Original County Auditor	Estimate (Feb, 23)		60,006,712		13. County	Auditor Estimate				58,423,157
2. Revised Estimate (Feb, 2	24)		56,721,512		FY2024-25 Pl	FY2024-25 Planning and Administration Charges				
3. Revenue Adjustment (L	ines 2-1)			(3,285,200)	14. MTC A	dministration (0.5%	of Line 13)		292,116	
FY2023-24 Planning and Ad	ministration Charges A	djustment		· · · ·	15. County	Administration (0.	5% of Line 13)		292,116	
4. MTC Administration (0.	5% of Line 3)		(16,426)		16. MTC PI	anning (3.0% of Lin	e 13)		1,752,695	
5. County Administration	(Up to 0.5% of Line 3) ⁴		(16,426)		17. Total C	harges (Lines 14+15	5+16)			2,336,927
6. MTC Planning (3.0% of	Line 3)		(98,556)		18. TDA Ge	enerations Less Cha	rges (Lines 13-17)			56,086,230
7. Total Charges (Lines 4+	5+6)			(131,408)	FY2024-25 TL	DA Apportionment	By Article			
8. Adjusted Generations L	ess Charges (Lines 3-7)			(3,153,792)	19. Article	3.0 (2.0% of Line 18	3)		1,121,725	
FY2023-24 TDA Adjustment	By Article				20. Funds I	Remaining (Lines 1	8-19)			54,964,505
9. Article 3 Adjustment (2.0% of line 8) (63,076)					21. Article	4.5 (5.0% of Line 20))		2,748,225	
10. Funds Remaining (Line	D. Funds Remaining (Lines 8-9) (3,090,716					ticle 4 (Lines 20-21)				52,216,280
11. Article 4.5 Adjustment	: (5.0% of Line 10)		(154,536)							
12. Article 4 Adjustment (Lines 10-11)			(2,936,180)						
Column	Α	В	C=Sum(A:B)	D	E	F	G	H=Sum(C:G)	1	J=Sum(H:I)
	6/30/2023	FY2022-23	6/30/2023	FY2022-24	FY2023-24	FY2023-24	FY2023-24	6/30/2024	FY2024-25	FY2024-25
Apportionment	Balance		Balance	Outstanding	Transfers/	Original	Revenue	Projected	Revenue	Available for
Jurisdictions	(w/o interest)	Interest	(w/ interest) ¹	Commitments ²	Refunds	Estimate	Adjustment	Carryover	Estimate	Allocation
Article 3	2,563,551	96,839	2,660,390	(3,639,952)	0	1,152,129	(63,076)	109,491	1,121,725	1,231,216
Article 4.5	(10,399)	12,575	2,177	(2,199,046)	0	2,822,716	(154,536)	471,311	2,748,225	3,219,536
SUBTOTAL	2,553,153	109,414	2,662,566	(5,838,998)	0	3,974,845	(217,612)	580,802	3,869,950	4,450,752
Article 4										
AC Transit										
District 1	(14,932)	22,036	7,104	(8,963,624)	0	9,475,264	(518,744)	0	9,213,421	9,213,421
BART ³	(2,072)	2,245	173	(213,924)	0	226,131	(12,380)	0	218,572	218,572
CCCTA	41,352,632	1,220,820	42,573,452	(40,558,854)	10,786,896	24,796,860	(1,357,559)	36,240,795	24,036,247	60,277,042
ECCTA	4,558,250	189,645	4,747,895	(19,836,177)	0	15,962,167	(873,884)	0	15,660,711	15,660,711
WCCTA	4,943,344	96,434	5,039,778	(5,656,372)	0	3,171,176	(173,613)	2,380,969	3,087,329	5,468,298
SUBTOTAL	50,837,221	1,531,180	52,368,401	(75,228,951)	10,786,896	53,631,598	(2,936,180)	38,621,764	52,216,280	90,838,044
GRAND TOTAL	\$53,390,374	\$1,640,594	\$55,030,967	(\$81,067,949)	\$10,786,896	\$57,606,443	(\$3,153,792)	\$39,202,566	\$56,086,230	\$95,288,796

2. The outstanding commitments figure includes all unpaid allocations as of 6/30/23, and FY2022-23 allocations as of 1/31/24.

3. Details on the proposed apportionment of BART funding to local operators are shown on page 16 of the Fund Estimate.

4. Unclaimed County Administration charges will be redistributed as carryover for apportionment jurisdictions.

										Attachment A
FY 2024-25 FUND ESTIMA	ATE									Res No. 4629
TRANSPORTATION DEVEL	LOPMENT ACT FUNE	DS .								Page 4 of 19
MARIN COUNTY										2/28/2024
FY2023-24 TDA Revenue Estir	nate				FY2024-25 TDA	Revenue Estimate				
FY2023-24 Generation Estin	mate Adjustment				FY2024-25 County Auditor's Generation Estimate					
1. Original County Audito	or Estimate (Feb, 23)		14,839,778		13. County	Auditor Estimate				17,494,079
2. Revised Estimate (Feb,	. 24)		17,151,058		FY2024-25 Planning and Administration Charges					
3. Revenue Adjustment (l	Lines 2-1)			2,311,280	14. MTC Ac	ministration (0.5%	of Line 13)		87,470	
FY2023-24 Planning and Ad	dministration Charges A	Adjustment			15. County	Administration (0.	5% of Line 13)		87,470	
4. MTC Administration (0			11,556		16. MTC Pla	anning (3.0% of Lin	e 13)		524,822	
5. County Administration	County Administration (Up to 0.5% of Line 3) ⁴ 11,556					narges (Lines 14+15	5+16)			699,762
6. MTC Planning (3.0% of	f Line 3)		69,338		18. TDA Ge	nerations Less Cha	rges (Lines 13-17)		16,794,317	
7. Total Charges (Lines 4+	+5+6)			92,450	FY2024-25 TD	A Apportionment	By Article			
8. Adjusted Generations I	Less Charges (Lines 3-7)			2,218,830	19. Article 3.0 (2.0% of Line 18) 335,886					
FY2023-24 TDA Adjustment	t By Article				20. Funds F	Remaining (Lines 1	3-19)			16,458,431
9. Article 3 Adjustment (2	2.0% of line 8)		44,377		21. Article	4.5 (5.0% of Line 20))		0	
10. Funds Remaining (Lir				2,174,453	22. TDA Art	icle 4 (Lines 20-21)				16,458,431
11. Article 4.5 Adjustmen			0							
12. Article 4 Adjustment	(Lines 10-11)			2,174,453						
				TDA APPORTIO	NMENT BY JURIS	DICTION				
Column	А	В	C=Sum(A:B)	D	Ε	F	G	H=Sum(C:G)	1	J=Sum(H:I)
	6/30/2023	FY2022-23	6/30/2023	FY2022-24	FY2023-24	FY2023-24	FY2023-24	6/30/2024	FY2024-25	FY2024-25
Apportionment	Balance	Internet	Balance	Outstanding	Transfers/	Original	Revenue	Projected	Revenue	Available for
Jurisdictions	(w/o interest)	Interest	(w/ interest) ¹	Commitments ²	Refunds	Estimate	Adjustment	Carryover	Estimate	Allocation
Article 3	292,156	59,454	351,609	(420,737)	0	284,924	44,377	260,173	335,886	596,059
Article 4.5										
SUBTOTAL	292,156	59,454	351,609	(420,737)	0	284,924	44,377	260,173	335,886	596,059
Article 4/8										
GGBHTD	(11,640)	12,439	799	(4,770,059)	0	5,483,984	854,125	1,568,850	6,961,916	8,530,766
Marin Transit	(11,591)	12,222	632	(7,881,923)	0	8,477,279	1,320,328 1,916,315 9,496,515 11,412,			
SUBTOTAL	(23,230)	24,661	1,431	(12,651,982)	0	13,961,263	2,174,453	3,485,165	16,458,431	19,943,596
GRAND TOTAL	\$268,925	\$84,115	\$353,040	(\$13,072,719)	\$0	\$14,246,187	\$2,218,830	\$3,745,338	\$16,794,317	\$20,539,655

2. The outstanding commitments figure includes all unpaid allocations as of 6/30/23, and FY2022-23 allocations as of 1/31/24.

										Attachment A
FY 2024-25 FUND ESTIMA	TE									Res No. 4629
TRANSPORTATION DEVEL	LOPMENT ACT FUNI	DS								Page 5 of 19
NAPA COUNTY										2/28/2024
FY2023-24 TDA Revenue Estin	nate				FY2024-25 TDA	Revenue Estimate				
FY2023-24 Generation Estir	nate Adjustment				FY2024-25 Co	unty Auditor's Ger	eration Estimate			
1. Original County Audito	r Estimate (Feb, 23)		12,368,198		13. County Auditor Estimate				12,490,999	
2. Revised Estimate (Feb,	24)		12,246,077		FY2024-25 Planning and Administration Charges					
3. Revenue Adjustment (I	Lines 2-1)			-122,121	14. MTC Administration (0.5% of Line 13) 62,455				62,455	
FY2023-24 Planning and Aa	Iministration Charges A	Adjustment			15. County	Administration (0.	5% of Line 13)		62,455	
4. MTC Administration (0	/		(611)			anning (3.0% of Lin	,		374,730	
5. County Administration	(Up to 0.5% of Line 3) ⁴		(611)		17. Total C	narges (Lines 14+15	5+16)			499,640
6. MTC Planning (3.0% of Line 3)(3,664)18. TDA Generations Less Charges (Lines 13-17)					11,991,359					
7. Total Charges (Lines 4+5+6) (4,886) FY2024-25 TDA Apportionment By Article					By Article					
8. Adjusted Generations I	Less Charges (Lines 3-7)			(117,235)	19. Article	3.0 (2.0% of Line 18	3)		239,827	
FY2023-24 TDA Adjustment	t By Article				20. Funds F	Remaining (Lines 18	8-19)			11,751,532
9. Article 3 Adjustment (2	2.0% of line 8)		(2,345)		21. Article	4.5 (5.0% of Line 20))		587,577	
10. Funds Remaining (Lin	nes 8-9)			(114,890)	22. TDA Ar	ticle 4 (Lines 20-21)				11,163,955
11. Article 4.5 Adjustmen	· · · · ·		(5,745)							
12. Article 4 Adjustment	(Lines 10-11)			(109,145)						
				TDA APPORTIO	NMENT BY JURIS	SDICTION				
Column	Α	В	C=Sum(A:B)	D	Ε	F	G	H=Sum(C:G)	1	J=Sum(H:I)
	6/30/2023	FY2022-23	6/30/2023	FY2022-24	FY2023-24	FY2023-24	FY2023-24	6/30/2024	FY2024-25	FY2024-25
Apportionment	Balance	Interest	Balance	Outstanding	Transfers/	Original	Revenue	Projected	Revenue	Available fo
Jurisdictions	(w/o interest)	interest	(w/ interest) ¹	Commitments ²	Refunds	Estimate	Adjustment	Carryover	Estimate	Allocation
Article 3	491,987	5,626	497,613	(510,000)	0	237,469	(2,345)	222,737	239,827	462,56
Article 4.5	274,592	3,502	278,094	(846,730)	0	581,800	(5,745)	7,419	587,577	594,99
SUBTOTAL	766,580	9,128	775,707	(1,356,730)	0	819,269	(8,090)	230,156	827,404	1,057,56
Article 4/8										
NVTA ³	4,409,722	42,412	4,452,134	(10,931,965)	0	11,054,201	(109,145)	4,465,225	11,163,955	15,629,18
SUBTOTAL	4,409,722	42,412	4,452,134	(10,931,965)	0	11,054,201	(109,145)	4,465,225	11,163,955	15,629,18
GRAND TOTAL	\$5,176,302	\$51,540	\$5,227,841	(\$12,288,695)	\$0	\$11,873,470	(\$117,235)	\$4,695,381	\$11,991,359	\$16,686,74

2. The outstanding commitments figure includes all unpaid allocations as of 6/30/23, and FY2022-23 allocations as of 1/31/24.

3. NVTA is authorized to claim 100% of the apporionment to Napa County.

										Attachment A
FY 2024-25 FUND ESTIMA	TE									Res No. 4629
TRANSPORTATION DEVEL	OPMENT ACT FUNE	DS .								Page 6 of 19
SAN FRANCISCO COUNTY										2/28/2024
FY2023-24 TDA Revenue Estin	nate				FY2024-25 TDA	Revenue Estimate				
FY2023-24 Generation Estir	nate Adjustment				FY2024-25 Co	ounty Auditor's Gei	neration Estimate			
1. Original County Audito	r Estimate (Feb, 23)		51,445,000		13. County Auditor Estimate 50,2					50,292,500
2. Revised Estimate (Feb,	24)		48,967,500		FY2024-25 Planning and Administration Charges					
Revenue Adjustment (I	ines 2-1)			(2,477,500)	14. MTC A	dministration (0.5%	of Line 13)		251,463	
FY2023-24 Planning and Aa	lministration Charges A	Adjustment			15. County	Administration (0.	5% of Line 13)		251,463	
4. MTC Administration (0	.5% of Line 3)		(12,388)		16. MTC PI	anning (3.0% of Lin	e 13)		1,508,775	
5. County Administration	(Up to 0.5% of Line 3) ⁴		(12,388)		17. Total C	harges (Lines 14+1	5+16)			2,011,701
6. MTC Planning (3.0% of	Line 3)		(74,325)		18. TDA Ge	enerations Less Cha	rges (Lines 13-17)			48,280,799
7. Total Charges (Lines 4+	·5+6)			(99,101)	FY2024-25 TL	DA Apportionment	By Article			
8. Adjusted Generations Less Charges (Lines 3-7) (2				(2,378,399)	19. Article	3.0 (2.0% of Line 18	3)		965,616	
FY2023-24 TDA Adjustment	By Article				20. Funds I	Remaining (Lines 1	8-19)			47,315,183
9. Article 3 Adjustment (2	.0% of line 8)		(47,568)		21. Article	4.5 (5.0% of Line 20))		2,365,759	
10. Funds Remaining (Lin	ies 8-9)			(2,330,831)	22. TDA Ar	ticle 4 (Lines 20-21)				44,949,424
11. Article 4.5 Adjustmen	t (5.0% of Line 10)		(116,542)							
12. Article 4 Adjustment	Lines 10-11)			(2,214,289)		_				
				TDA APPORTIO	NMENT BY JURI	SDICTION				
Column	Α	В	C=Sum(A:B)	D	Ε	F	G	H=Sum(C:G)	1	J=Sum(H:I)
	6/30/2023	FY2022-23	6/30/2023	FY2022-24	FY2023-24	FY2023-24	FY2023-24	6/30/2024	FY2024-25	FY2024-25
Apportionment	Balance	Interest	Balance	Outstanding	Transfers/	Original	Revenue	Projected	Revenue	Available fo
Jurisdictions	(w/o interest)	Interest	(w/ interest) ¹	Commitments ²	Refunds	Estimate	Adjustment	Carryover	Estimate	Allocation
Article 3	1,891,650	79,966	1,971,616	(1,009,396)	0	987,744	(47,568)	1,902,396	965,616	2,868,01
Article 4.5	4,520,175	0	4,520,175	0	0	2,419,973	(116,542)	6,823,606	2,365,759	9,189,36
SUBTOTAL	6,411,825	79,966	6,491,791	(1,009,396)	0	3,407,717	(164,110)	8,726,002	3,331,375	12,057,37
Article 4										
SFMTA	(119,169)	119,169	0	0	0	45,979,483	(2,214,289)	43,765,194	44,949,424	88,714,61
SUBTOTAL	(119,169)	119,169	0	0	0	45,979,483	(2,214,289)	43,765,194	44,949,424	88,714,61
GRAND TOTAL	\$6,292,656	\$199,135	\$6,491,791	(\$1,009,396)	\$0	\$49,387,200	(\$2,378,399)	\$52,491,196	\$48,280,799	\$100,771,99

2. The outstanding commitments figure includes all unpaid allocations as of 6/30/23, and FY2022-23 allocations as of 1/31/24.

										Attachment A
FY 2024-25 FUND ESTIMA	ATE									Res No. 4629
TRANSPORTATION DEVEL	LOPMENT ACT FUND	DS .								Page 7 of 19
SAN MATEO COUNTY										2/28/2024
FY2023-24 TDA Revenue Estir	nate				FY2024-25 TDA	Revenue Estimate				
FY2023-24 Generation Estin	mate Adjustment				FY2024-25 Co	ounty Auditor's Gei	neration Estimate			
1. Original County Audito	or Estimate (Feb, 23)		60,360,105		13. County	Auditor Estimate				58,595,049
2. Revised Estimate (Feb,	. 24)		55,195,705		FY2024-25 Planning and Administration Charges					
3. Revenue Adjustment (Lines 2-1)			(5,164,400)	14. MTC A	dministration (0.5%	of Line 13)		292,975	
FY2023-24 Planning and Ac	dministration Charges A	Adjustment			15. County	Administration (0.	5% of Line 13)		292,975	
4. MTC Administration (0	0.5% of Line 3)		(25,822)		16. MTC PI	anning (3.0% of Lin	e 13)		1,757,851	
5. County Administration	(Up to 0.5% of Line 3) ⁴		(25,822)		17. Total C	harges (Lines 14+1	5+16)			2,343,801
6. MTC Planning (3.0% of	f Line 3)		(154,932)		18. TDA Ge	enerations Less Cha	rges (Lines 13-17)			56,251,248
7. Total Charges (Lines 4+	+5+6)			(206,576)	FY2024-25 TL	DA Apportionment	By Article			
8. Adjusted Generations	Less Charges (Lines 3-7)			(4,957,824)	19. Article	3.0 (2.0% of Line 18	3)		1,125,025	
FY2023-24 TDA Adjustmen	t By Article				20. Funds F	Remaining (Lines 1	8-19)			55,126,223
9. Article 3 Adjustment (2	2.0% of line 8)		(99,156)		21. Article	4.5 (5.0% of Line 20))		2,756,311	
10. Funds Remaining (Lir	nes 8-9)			(4,858,668)	22. TDA Ar	ticle 4 (Lines 20-21)				52,369,912
11. Article 4.5 Adjustmen	nt (5.0% of Line 10)		(242,933)							
12. Article 4 Adjustment	(Lines 10-11)			(4,615,735)						
				TDA APPORTIO	NMENT BY JURI	SDICTION				
Column	A	В	C=Sum(A:B)	D	Ε	F	G	H=Sum(C:G)	1	J=Sum(H:I)
	6/30/2023	FY2022-23	6/30/2023	FY2022-24	FY2023-24	FY2023-24	FY2023-24	6/30/2024	FY2024-25	FY2024-25
Apportionment	Balance	Interest	Balance	Outstanding	Transfers/	Original	Revenue	Projected	Revenue	Available for
Jurisdictions	(w/o interest)	interest	(w/ interest) ¹	Commitments ²	Refunds	Estimate	Adjustment	Carryover	Estimate	Allocation
Article 3	4,002,861	143,865	4,146,726	(2,598,444)	0	1,158,914	(99,156)	2,608,040	1,125,025	3,733,06
Article 4.5	491,773	40,375	532,149	0	0	2,839,339	(242,933)	3,128,555	2,756,311	5,884,866
SUBTOTAL	4,494,634	184,241	4,678,875	(2,598,444)	0	3,998,253	(342,089)	5,736,595	3,881,336	9,617,93
Article 4										
SamTrans	9,343,646	270,496	9,614,142	0	0	53,947,447	(4,615,735)	58,945,854	52,369,912	111,315,76
SUBTOTAL	9,343,646	270,496	9,614,142	0	0	53,947,447	(4,615,735)	58,945,854	52,369,912	111,315,76
GRAND TOTAL	\$13,838,281	\$454,736	\$14,293,017	(\$2,598,444)	\$0	\$57,945,700	(\$4,957,824)	\$64,682,449	\$56,251,248	\$120,933,697

2. The outstanding commitments figure includes all unpaid allocations as of 6/30/23, and FY2022-23 allocations as of 1/31/24.

3. Unclaimed County Administration charges will be redistributed as carryover for apportionment jurisdictions.

										Attachment A
FY 2024-25 FUND ESTIMA	TE									Res No. 4629
TRANSPORTATION DEVE	LOPMENT ACT FUNI	DS								Page 8 of 19
SANTA CLARA COUNTY										2/28/2024
FY2023-24 TDA Revenue Estin	nate				FY2024-25 TDA	Revenue Estimate				
FY2023-24 Generation Estin	mate Adjustment				FY2024-25 Co	ounty Auditor's Ger	eration Estimate			
1. Original County Audito	or Estimate (Feb, 23)		145,007,000		13. County	Auditor Estimate				147,383,000
2. Revised Estimate (Feb,	, 24)		144,351,337		FY2024-25 Pl	anning and Admin	istration Charges			
3. Revenue Adjustment (Lines 2-1)			(655,663)		dministration (0.5%			736,915	
FY2023-24 Planning and Ac	dministration Charges	Adjustment			15. County	Administration (0.	5% of Line 13)		736,915	
4. MTC Administration (C	,		(3,278)		16. MTC P	lanning (3.0% of Lin	e 13)		4,421,490	
5. County Administration	′ (Up to 0.5% of Line 3)	ł	(3,278)		17. Total C	Charges (Lines 14+1	5+16)			5,895,320
6. MTC Planning (3.0% of	f Line 3)		(19,670)		18. TDA G	enerations Less Cha	rges (Lines 13-17)		141,487,680	
7. Total Charges (Lines 4-	+5+6)			(26,226)	FY2024-25 TI	DA Apportionment	By Article			
8. Adjusted Generations	Less Charges (Lines 3-7)		(629,437)	19. Article	3.0 (2.0% of Line 18	3)		2,829,754	
FY2023-24 TDA Adjustmen	t By Article				20. Funds	Remaining (Lines 1	8-19)			138,657,92
9. Article 3 Adjustment (2	2.0% of line 8)		(12,589)		21. Article	4.5 (5.0% of Line 20))		6,932,896	
10. Funds Remaining (Li	nes 8-9)			(616,848)	22. TDA Ar	rticle 4 (Lines 20-21				131,725,03
11. Article 4.5 Adjustmer	nt (5.0% of Line 10)		(30,842)							
12. Article 4 Adjustment	(Lines 10-11)			(586,006)		-				
				TDA APPORTION	MENT BY JURIS	DICTION				
Column	А	В	C=Sum(A:B)	D	Ε	F	G	H=Sum(C:G)	I	J=Sum(H:I)
	6/30/2023	FY2022-23	6/30/2023	FY2022-24	FY2023-24	FY2023-24	FY2023-24	6/30/2024	FY2024-25	FY2024-25
Apportionment	Balance	last a sea at	Balance	Outstanding	Transfers/	Original	Revenue	Projected	Revenue	Available fo
Jurisdictions	(w/o interest)	Interest	(w/ interest) ¹	Commitments ²	Refunds	Estimate	Adjustment	Carryover	Estimate	Allocation
Article 3	7,906,741	260,582	8,167,323	(7,059,835)	0	2,784,134	(12,589)	3,879,033	2,829,754	6,708,78
Article 4.5 208,238 5,302 213,540 (7,001,645) 0 6,821,129 (30,842) 2,182 6,932,896						6,935,07				
SUBTOTAL	8,114,979	265,884	8,380,863	(14,061,480)	0	9,605,263	(43,431)	3,881,215	9,762,650	13,643,86
Article 4										
VTA	3,956,512	100,731	4,057,243	(133,031,253)	0	129,601,457	(586,006)	41,442	131,725,030	131,766,47
SUBTOTAL	3,956,512	100,731	4,057,243	(133,031,253)	0	129,601,457	(586,006)	41,442	131,725,030	131,766,47
GRAND TOTAL	\$12,071,491	\$366,615	\$12,438,106	(\$147,092,733)	\$0	\$139,206,720	(\$629,437)	\$3,922,657	\$141,487,680	\$145,410,33

2. The outstanding commitments figure includes all unpaid allocations as of 6/30/23, and FY2022-23 allocations as of 1/31/24.

3. Unclaimed County Administration charges will be redistributed as carryover for apportionment jurisdictions.

										Attachment A
FY 2024-25 FUND ESTIMAT										Res No. 4629
TRANSPORTATION DEVELO	OPMENT ACT FUNI	DS								Page 9 of 19
SOLANO COUNTY										2/28/2024
FY2023-24 TDA Revenue Estima	ate				FY2024-25 TDA	Revenue Estimate				
FY2023-24 Generation Estim	ate Adjustment				FY2024-25 Co	ounty Auditor's Ger	eration Estimate			
1. Original County Auditor	Estimate (Feb, 23)		27,790,758		13. County	Auditor Estimate				28,647,982
2. Revised Estimate (Feb, 2	4)		28,647,982		FY2024-25 Pl	anning and Admini	stration Charges			
3. Revenue Adjustment (Li	nes 2-1)			857,224	14. MTC A	dministration (0.5%	of Line 13)		143,240	
FY2023-24 Planning and Adn	ninistration Charges A	Adjustment			15. County	Administration (0.5	5% of Line 13)		143,240	
4. MTC Administration (0.5	i% of Line 3)		4,286		16. MTC PI	anning (3.0% of Lin	e 13)		859,439	
5. County Administration (Up to 0.5% of Line 3)⁴		4,286		17. Total C	harges (Lines 14+15	5+16)			1,145,919
6. MTC Planning (3.0% of L	ine 3)		25,717		18. Solano	Transportation Aut	hority Planning (2.3	7% of Line 13-17)⁴	742,556	
7. Total Charges (Lines 4+5	+6)			34,289	19. TDA Ge	enerations Less Cha	rges (Lines 13-17)			26,759,507
8. STA Planning (2.7%)			22,219		FY2024-25 TL	DA Apportionment	By Article			
8. Adjusted Generations Le	ess Charges (Lines 3-7)			800,716	20. Article	3.0 (2.0% of Line 18	3)		535,190	
FY2023-24 TDA Adjustment l	By Article				21. Funds I	Remaining (Lines 18	3-19)			26,224,31
9. Article 3 Adjustment (2.0	0% of line 8)		16,014		22. Article	4.5 (5.0% of Line 20))		0	
10. Funds Remaining (Line	s 8-9)			784,702	23. TDA Ar	ticle 4 (Lines 20-21)				26,224,31
11. Article 4.5 Adjustment	(5.0% of Line 10)		0							
12. Article 4 Adjustment (L	ines 10-11)			784,702						
				TDA APPORTIO	NMENT BY JURI	SDICTION				
Column	A	В	C=Sum(A:B)	D	E	F	G	H=Sum(C:G)	1	J=Sum(H:I)
	6/30/2023	FY2022-23	6/30/2023	FY2022-24	FY2023-24	FY2023-24	FY2023-24	6/30/2024	FY2024-25	FY2024-25
Apportionment	Balance	Interest	Balance	Outstanding	Transfers/	Original	Revenue	Projected	Revenue	Available fo
Jurisdictions	(w/o interest)	interest	(w/ interest) ¹	Commitments ²	Refunds	Estimate	Adjustment	Carryover	Estimate	Allocation
Article 3	1,262,385	28,151	1,290,536	(1,613,761)	0	519,176	16,014	211,965	535,190	747,15
Article 4.5										
SUBTOTAL	1,262,385	28,151	1,290,536	(1,613,761)	0	519,176	16,014	211,965	535,190	747,15
Article 4/8										
Dixon	2,204,870	47,091	2,251,961	(333,157)	0	1,085,464	33,482	3,037,750	1,123,910	4,161,66
Fairfield	7,030,992	198,495	7,229,488	(2,408,623)	0	6,819,888	210,364	11,851,117	7,063,650	18,914,76
Rio Vista	1,761,669	37,069	1,798,739	(127,209)	0	564,546	17,414	2,253,490	590,263	2,843,75
Solano County	3,482,413	78,038	3,560,451	(970,407)	367,537	1,043,031	32,173	4,032,786	1,069,777	5,102,56
Suisun City	1,284,769	35,150	1,319,919	(1,708,150)	5,556	1,643,640	50,699	1,311,663	1,682,556	2,994,22
Vacaville	14,057,168	360,767	14,417,935	(17,805,314)	0	5,759,622	177,659	2,549,903	5,957,351	8,507,2
Vallejo/Benicia	14,348,593	308,036	14,656,628	(14,791,197)	0	8,523,424	262,911	8,651,766	8,736,810	17,388,57
SUBTOTAL	44,170,475	1,064,647	45,235,121	(38,144,058)	373,093	25,439,615	784,702	33,688,475	26,224,317	59,912,79
GRAND TOTAL	\$45,432,860	\$1,092,797	\$46,525,657	(\$39,757,819)	\$373,093	\$25,958,791	\$800,716	\$33,900,440	\$26,759,507	\$60,659,94

2. The outstanding commitments figure includes all unpaid allocations as of 6/30/23, and FY2022-23 allocations as of 1/31/24.

3. Where applicable by local agreement, contributions from each jurisdiction will be made to support the Intercity Transit Funding Agreement.

4. Beginning with FY24, the MTC Fund Estimate will directly program the 2.7% of TDA revenues to Solano Transportation Authority for planning purposes, as authorized by PUC 99233.12 of the Transportation Development Act statute.

FY 2024-25 FUND ESTIMA	ATE									Attachment A Res No. 4629
TRANSPORTATION DEVEN	LOPMENT ACT FUNE	DS								Page 10 of 19 2/28/2024
FY2023-24 TDA Revenue Estin	mate				FY2024-25 TDA	Revenue Estimate				
FY2023-24 Generation Esti	mate Adjustment				FY2024-25 Co	ounty Auditor's Ger	eration Estimate			
1. Original County Audito	or Estimate (Feb, 23)		33,200,000		13. County	Auditor Estimate				31,500,000
2. Revised Estimate (Feb,			30,600,000		FY2024-25 PI	anning and Admini	stration Charges			
3. Revenue Adjustment (Lines 2-1)			(2,600,000)	14. MTC A	dministration (0.5%	of Line 13)		157,500	
FY2023-24 Planning and Ad	dministration Charges A	djustment			15. County	Administration (0.5	5% of Line 13)		157,500	
4. MTC Administration (0	,		(13,000)		16. MTC PI	anning (3.0% of Lin	e 13)		945,000	
5. County Administration	$(Up to 0.5\% of Line 3)^4$		(13,000)		17. Total C	harges (Lines 14+15	5+16)			1,260,000
6. MTC Planning (3.0% of	/		(78,000)		18. TDA Ge	nerations Less Cha	rges (Lines 13-17)			30,240,000
7. Total Charges (Lines 4-				(104,000)	FY2024-25 TL	DA Apportionment	By Article			
8. Adjusted Generations	0 (/			(2,496,000)		3.0 (2.0% of Line 18	,		604,800	
FY2023-24 TDA Adjustmen	t By Article				20. Funds F	Remaining (Lines 18	3-19)			29,635,200
9. Article 3 Adjustment (2	,		(49,920)			4.5 (5.0% of Line 20	,		0	
10. Funds Remaining (Lir	/			(2,446,080)	22. TDA Ar	ticle 4 (Lines 20-21)				29,635,200
11. Article 4.5 Adjustmer	· · · ·		0							
12. Article 4 Adjustment	(Lines 10-11)			(2,446,080)						
				TDA APPORTIO	NMENT BY JURE	SDICTION				
Column	Α	В	C=Sum(A:B)	D	E	F	G	H=Sum(C:G)	1	J=Sum(H:I)
	6/30/2023	FY2022-23	6/30/2023	FY2022-24	FY2023-24	FY2023-24	FY2023-24	6/30/2024	FY2024-25	FY2024-25
Apportionment	Balance	Interest	Balance	Outstanding	Transfers/	Original	Revenue	Projected	Revenue	Available for
Jurisdictions	(w/o interest)	merest	(w/ interest) ¹	Commitments ²	Refunds	Estimate	Adjustment	Carryover	Estimate	Allocation
Article 3	2,776,280	36,607	2,812,886	(2,248,914)	0	637,440	(49,920)	1,151,493	604,800	1,756,293
Article 4.5										
SUBTOTAL	2,776,280	36,607	2,812,886	(2,248,914)	0	637,440	(49,920)	1,151,493	604,800	1,756,293
Article 4/8										
GGBHTD ³	(8,783)	14,354	5,571	(7,785,049)	0	7,767,384	(608,289)	(620,383)	7,408,800	6,788,417
Petaluma	4,181,137	60,605	4,241,742	(1,560,310)	0	2,412,993	(188,969)	4,905,456	2,573,313	7,478,769
Santa Rosa	10,205,578	125,020	10,330,598	(9,925,805)	1,800,274	8,676,778	(679,507)	10,202,338	8,112,132	18,314,470
Sonoma County	18,124,578	217,659	18,342,237	(18,618,911)	3,307,427	12,377,405	(969,315)	14,438,843	11,540,954	25,979,797
SUBTOTAL	32,502,509	417,638	32,920,147	(37,890,074)	5,107,701	31,234,560	(2,446,080)	28,926,254	29,635,200	58,561,454
GRAND TOTAL	\$35,278,789	\$454,245	\$35,733,034	(\$40,138,988)	\$5,107,701	\$31,872,000	(\$2,496,000)	\$30,077,747	\$30,240,000	\$60,317,747

2. The outstanding commitments figure includes all unpaid allocations as of 6/30/23, and FY2022-23 allocations as of 1/31/24.

3. Apportionment to GGBHTD is based on the Sonoma County Transportation Authority's coordinated TDA claim.

4. Unclaimed County Administration charges will be redistributed as carryover for apportionment jurisdictions.

						Attachment A
FY 2024-25 FUND ESTIMATE						Res No. 4629
STATE TRANSIT ASSISTANCE						Page 11 of 19
REVENUE-BASED FUNDS (PUC 99314)						2/28/2024
· · · · · · · · · · · · · · · · · · ·						, -, -
FY2023-24 STA Revenue Estimate			FY2024-25 STA Rev	venue Estimate		
1. State Estimate (Aug, 23) ³		\$258,125,769	4. Projected Car	ryover (Jan, 24)		\$202,319,156
2. Actual Revenue (Aug, 24)			5. State Estimate			\$249,517,946
3. Revenue Adjustment (Lines 2-1)			6. Total Funds A	vailable (Lines 4+5)		\$451,837,102
	STA REVEN	IUE-BASED APPOR	TIONMENT BY OPE	RATOR		
Column	A	В	С	D=Sum(A:C)	Ε	F=Sum(D:E)
	6/30/2023	FY2022-24	FY2023-24	6/30/2024	FY2024-25	Total
	Balance	Outstanding		Projected	Revenue	Available For
Apportionment Jurisdictions	(w/interest) ¹	Commitments ²	Revenue Estimate ³	Carryover ⁴	Estimate⁵	Allocation
ACCMA - Corresponding to ACE	29,939	0	376,768	406,707	364,204	770,911
Caltrain	3,735,616	(3,365,754)	12,234,876	12,604,739	11,826,875	24,431,614
CCCTA	852,028	(1,681,676)	1,072,650	243,002	1,036,880	1,279,882
City of Dixon	58,487	0	10,473	68,960	10,124	79,084
ECCTA	182,549	(647,366)	518,610	53,793	501,316	555,109
City of Fairfield	93,860	(264,398)	190,333	19,795	183,986	203,781
GGBHTD	4,140,630	(15,651,179)	11,739,882	229,333	11,348,387	11,577,720
LAVTA	181,692	(499,413)	514,526	196,805	497,367	694,172
Marin Transit	2,849,615	(2,500,000)	2,006,381	2,355,996	1,939,474	4,295,470
NVTA	51,267	(181,821)	145,664	15,110	140,807	155,917
City of Petaluma	5,180	0	62,499	67,679	60,415	128,094
City of Rio Vista	20,360	0	3,329	23,689	3,219	26,908
SamTrans	4,557,269	(1,541,284)	12,270,784	15,286,769	11,861,584	27,148,353
SMART	916,701	0	2,536,390	3,453,091	2,451,807	5,904,898
City of Santa Rosa	15,686	(203,846)	210,014	21,854	203,010	224,864
Solano County Transit	157,428	(558,377)	447,352	46,403	432,435	478,838
Sonoma County Transit	102,987	(283,960)	292,552	111,579	282,797	394,376
City of Union City	12,644	0	158,936	171,580	153,636	325,216
Vacaville City Coach	161,234	0	34,064	195,298	32,928	228,226
VTA	2,746,274	(36,100,554)	37,191,452	3,837,172	35,951,214	39,788,386
VTA - Corresponding to ACE	16,043	(210,982)	217,366	22,427	210,118	232,545
WCCTA	332,824	(660,333)	680,315	352,806	657,628	1,010,434
WETA	19,093,482	(9,527,654)	3,336,243	12,902,071	3,224,988	16,127,059
SUBTOTAL	40,313,799	(73,878,597)	86,251,459	52,686,658	83,375,199	136,061,857
AC Transit	11,539,770	(40,947,165)	32,810,667	3,403,272	31,716,516	35,119,788
BART	20,133,794	(18,462,584)	51,414,358	53,085,568	49,699,822	102,785,390
SFMTA	6,494,373	(1,000,000)	87,649,285	93,143,658	84,726,409	177,870,067
SUBTOTAL	38,167,937	(60,409,749)	171,874,310	149,632,498	166,142,747	315,775,245
GRAND TOTAL 1. Balance as of 6/30/23 is from the MTC EY2022	\$78,481,735	(\$134,288,345)	\$258,125,769	\$202,319,156	\$249,517,946	\$451,837,102

2. The outstanding commitments figure includes all unpaid allocations as of 6/30/23, and FY 2023-24 allocations as of 1/31/24.

3. FY 2023-24 STA revenue estimates are based on State Controller's Office forecasts from August 2023.

4. Projected carryover as of 6/30/24 does not include interest accrued in FY2023-24.

5. FY2024-25 STA revenue generation based on January 2024 State Controller's Office (SCO) forecast.

FY 2024-25 FUND ESTIMATE STATE TRANSIT ASSISTANCE POPULATION-BASED FUNDS (PUC 99313) - FY 2018-19 ONWARDS

FY2023-24 STA Revenue Estimate			FY2024-25 STA Revenue Estimate				
1. State Estimate (Aug, 23) ³ \$93,383,567			4. Projected Carryover (Jan, 24)			\$116,474,779	
2. Actual Revenue (Aug, 24)			5. State Estimate	⁵ (Jan, 24)		\$90,269,467	
3. Revenue Adjustment (Lines 2-1)			6. Total Funds Av	ailable (Lines 4+5)		\$206,744,246	
STA POPULATION-B	ASED COUNTY BL	OCK GRANT AND	REGIONAL PROGR	AM APPORTIONM	ENT		
Column A C			D	E=Sum(A:D)	F	G=Sum(E:F)	
	6/30/2023	FY2022-24	FY2023-24	6/30/2024	FY2024-25	Total	
Anne artien ment luvie disting	Balance	Outstanding	5 5 1 1 3	Projected	Revenue	Available For	
Apportionment Jurisdictions	(w/interest) ¹	Commitments ²	Revenue Estimate ³	Carryover ⁴	Estimate ⁵	Allocation	
County Block Grant							
Alameda	8,803,885	(11,667,439)	11,555,259	8,691,705	11,169,921	19,861,626	
Contra Costa	11,037,661	(15,787,520)	14,500,385	9,750,525	14,016,834	23,767,359	
Marin	2,841,929	(4,461,536)	3,730,219	2,110,612	3,605,825	5,716,437	
Napa	1,161,656	(3,209,927)	2,281,782	233,511	2,205,691	2,439,202	
San Francisco	5,209,534	0	5,527,224	10,736,758	5,342,905	16,079,663	
San Mateo	6,101,403	0	3,309,292	9,410,695	3,198,936	12,609,631	
Santa Clara	681,886	(8,961,946)	9,211,738	931,679	8,904,551	9,836,230	
Solano	10,266,348	(9,783,634)	6,864,979	7,347,692	6,636,050	13,983,742	
Sonoma	2,354,896	(8,367,704)	8,387,619	2,374,811	8,107,914	10,482,725	
SUBTOTAL	48,459,199	(62,239,706)	65,368,497	51,587,988	63,188,627	114,776,615	
Regional Program	28,341,407	(13,563,748)	27,596,617	42,374,276	19,080,840	61,455,116	
WestCat Feeder Bus Support			418,453		0	418,453	
Means-Based Transit Fare Program	21,504,764	0	0	21,504,764	8,000,000	29,504,764	
Transit Emergency Service Contingency Fund'	1,007,751	0	0	1,007,751	0	1,007,751	
GRAND TOTAL	\$99,313,121	(\$75,803,454)	\$93,383,567	\$116,474,779	\$90,269,467	\$207,162,699	

1. Balance as of 6/30/23 is from the MTC FY2022-23 Audit, and it contains both funds available for allocation and funds that have been allocated but not disbursed. Balances

from the Northern County/Small Operator and Regional Paratransit programs, previously established by MTC Resolution 3837, have been transferred to the appropriate County Block Grant program.

2. The outstanding commitments figure includes all unpaid allocations as of 6/30/23, and FY2022-23 allocations as of 1/31/24.

3. FY 2023-24 STA revenue generation is based on actuals report from State Controller's Office from August 2023.

4. The projected carryover as of 6/30/2024 does not include interest accrued in FY 2023-24.

5. FY2024-25 STA revenue generation based on forecasts from the State Controller's Office from January 2024.

6. County Block Grant adopted through MTC Resolution 4321 in February 2018, and funded through a 70% share of STA Population-Based funds.

7. Funds for the Transit Emergency Service Contingency Fund are taken "off the top" from the STA Population-Based program.

FY 2024-25 FUND ESTIMATE BRIDGE TOLLS¹

Column

Fund Source

MTC 2% Toll Revenues Ferry Capital

Bay Trail

Studies

SUBTOTAL

4,405,158

450,000

275,018

5,130,176

12,739,149

13,032,294

293,145

					2/20/2024
	BRIDGE TOLL	APPORTIONMENT BY C	CATEGORY		
	В	С	D=Sum(A:C)	Ε	F=D+E
FY2019-21	FY2022-24	FY2023-24	6/30/2024	FY2024-25	Total
	Outstanding	4	Projected	- 4	Available for Allocation
ncumbrances	Commitments ³	Programming Amount ⁴	Carryover	Programming Amount ⁴	Available for Allocation

3,405,158

275,018

0

1,000,000

450,000

0

1,000,000

450,000

0

8,965,253 (6,735,076) (6,735,076) 1,450,000 3,680,176 1,450,000 5% State General Fund Revenues (17,674,836) 24,008,730 3,186,694 9,520,588 Ferry (17,674,836) 3,218,561 Bay Trail 321,645 290,242 (611,887) (611,887) 0 293,145 SUBTOTAL 24,330,375 (18,286,723) 0 (18,286,723) 3,476,936 9,520,588 3,511,706

(5,670,337)

(802,213)

(262,526)

1. BATA Resolution 93 and MTC Resolution 3948 required BATA to make a payment to MTC equal to the estimated present value of specified fund transfers for the next 50 years (FY2010-11 through FY2059-60)

(5,670,337)

(802,213)

(262,526)

and relieved BATA from making those fund transfers for that 50 year period. The MTC 2% Toll Revenues listed above, commencing in FY2010-11, are funded from this payment.

0

2. Balance as of 6/30/23 is from the MTC FY2022-23 Audit, and it contains both funds available for allocation and funds that have been allocated but not disbursed.

FY2019-21

Actuals

End

3. The outstanding commitments figure includes all unpaid allocations as of 6/30/23, and FY2023-24 allocations and as of 1/31/24.

Α 6/30/2023

Balance²

8,075,495

352,213

537,544

4. MTC Resolution 4015 states that annual funding levels are established and adjusted through the fund estimate for 2%, and 5% bridge toll revenues.

									Attachment A
FY 2024-25 FUN	ID ESTIMATE								Res No. 4629
AB1107 FUNDS									Page 14 of 19
AB1107 IS TWE	NTY-FIVE PERCENT	OF THE ONE-HAL	F CENT BART DIST	TRICT SALES TAX					2/28/2024
FY2023-24 AB1107	7 Revenue Estimate				FY2024-25 AB110	7 Estimate			
1. Original MT	C Estimate (Feb, 23)			\$104,000,000	 Projected Car 	ryover (Jul, 23)			\$0
2. Revised Rev	venue (Feb, 24)			\$104,000,000	5. MTC Estimate	e (Feb, 24)			\$104,000,000
3. Revenue Ac	djustment (Lines 2-1)			\$0	6. Total Funds A	vailable (Lines 4+5)			\$104,000,000
				AE	31107 APPORTION	IMENT BY OPERAT	OR		
Column	А	В	C=Sum(A:B)	D	Ε	F	G=Sum(A:F)	н	l=Sum(G:H)
	6/30/2023	FY2022-24	6/30/2023	FY2022-24	FY2023-24	FY2023-24	6/30/2024	FY2024-25	FY2024-25
Apportionment	Balance		Balance	Outstanding	Original	Revenue	Projected	Revenue	Available for
Jurisdictions	(w/o interest)	Interest	(w/ interest) ¹	Commitments ²	Estimate	Adjustment	Carryover	Estimate	Allocation
AC Transit	0	0	0	(52,000,000)	52,000,000	0	0	52,000,000	52,000,000
SFMTA	0	0	0	(52,000,000)	52,000,000	0	0	52,000,000	52,000,000
TOTAL	\$0	\$0	\$0	(\$104,000,000)	\$104,000,000	\$0	\$0	\$104,000,000	\$104,000,000

2. The outstanding commitments figure includes all unpaid allocations as of 6/30/23, and FY2023-24 allocations as of 1/31/24.

FY 2024-25 FUND ESTIMATE TDA & STA FUND SUBAPPORTIONMENT FOR ALAMEDA & CONTRA COSTA COUNTIES & IMPLEMENTATION OF OPERATOR AGREEMENTS

Attachment A Res No. 4629 Page 15 of 19 2/28/2024

	ARTICLE 4.5 SUBAPPORTIONMENT			
Apportionment	Alameda	Contra Costa		
Jurisdictions	Article 4.5	Article 4.5		
Total Available	\$4,917,555	\$3,219,536		
AC Transit	\$4,327,294	\$778,043		
LAVTA	\$253,114			
Pleasanton	\$0			
Union City	\$359,470			
СССТА		\$1,079,293		
ECCTA		\$1,181,793		
WCCTA		\$180,407		
	IMPLE	MENTATION OF OPERATOR AGREEMENTS		

Apportionment of BART Funds to	•			
Apportionment	Total Available Funds			
Jurisdictions	(TDA and STA)			
00074	FY 2024-25			
СССТА	\$820,003			
LAVTA	\$597,369			
ECCTA	\$2,665,851			
WCCTA	\$2,768,927			
Fund Source	Apportionment	Claimant	Amount ¹	Program
	Jurisdictions			
Total Available BART STA Revenue	e-Based Funds ²		\$102,785,390	
STA Revenue-Based	BART	CCCTA ²	(820,003)	BART Feeder Bus
STA Revenue-Based	BART	LAVTA ²	(496,359)	BART Feeder Bus
STA Revenue-Based	BART	ECCTA ²	(2,665,851)	BART Feeder Bus
STA Revenue-Based	BART	WCCTA ²	(2,550,354)	BART Feeder Bus
Total Payment			(6,532,568)	
Remaining BART STA Revenue-Ba	sed Funds		\$96,252,822	
Total Available BART TDA Article	4 Funds ²		\$319,582	
TDA Article 4	BART-Alameda	LAVTA	(101,010)	BART Feeder Bus
TDA Article 4	BART-Contra Costa	WCCTA	(218,572)	BART Feeder Bus
Total Payment			(319,582)	
Remaining BART TDA Article 4 Fu	nds		\$0	
Total Available SamTrans STA Rev	venue-Based Funds		\$27,148,353	
STA Revenue-Based	SamTrans	BART	(801,024)	SFO Operating Expense
Total Payment			(801,024)	
Remaining SamTrans STA Revenue	e-Based Funds		\$26,347,329	
Total Available Union City TDA Ar			\$15,414,770	
TDA Article 4	Union City	AC Transit	(116,699)	Union City service
Total Payment	· ·		(116,699)	
Remaining Union City TDA Article	4 Funds		\$15,298,071	

1. Amounts assigned to the claimants in this page will reduce the funds available for allocation in the corresponding apportionment jurisdictions by the same amounts, and may include carryover from previous years

2. Staff recommendation is to maintain the same percentage reduction as FY2023-24, as this reduction aligns with the assumptions that inform the SB 125 distribution framework. The precise distribution of the reduced payment between the bus operators may be adjusted based on operator feedback.

FY 2024-25 FUND ESTIMATE CAP AND TRADE LOW CARBON TRANSIT OPERATIONS PROGRAM (LCTOP)

Attachment A Res No. 4629 Page 16 of 19 2/28/2024

FY2023-24 LCTOP Revenue Estimate ¹		FY2024-25 LCTOP Revenue Estimate ²	
1. Estimated Statewide Appropriation (Jan, 23)	\$214,500,000	5. Estimated Statewide Appropriation (Jan, 23)	\$182,500,000
2. MTC Region Revenue-Based Funding	\$57,469,463	6. Estimated MTC Region Revenue-Based Funding	\$48,895,930
3. MTC Region Population-Based Funding	\$20,791,041	7. Estimated MTC Region Population-Based Funding	\$17,689,347
4. Total MTC Region Funds	\$78,260,504	8. Estimated Total MTC Region Funds	\$66,585,278

1. The FY 2023-24 LCTOP revenue generation is based on the \$215 million revised estimate included in the FY 2024-25 Governor's Proposed State Budget.

2. The FY 2024-25 LCTOP revenue generation is based on the \$183 million estimated in the FY 2024-25 Governor's Proposed State Budget.

						Attachment A
FY 2024-25 FUND ESTIMATE						Res No. 4629
STATE OF GOOD REPAIR (SGR) PROGR	AM					Page 17 of 19
REVENUE-BASED FUNDS						2/28/2024
						, , , -
FY2023-24 SGR Revenue-Based Revenue Esti	mate		FY2024-25 SGR Re	venue-Based Revenu	e Estimate	
1. State Estimate (Aug, 23)		\$33,656,207	4. Projected Car	ryover (Jan, 24)		\$21,757
2. Actual Revenue (Aug, 24)			5. State Estimate	e (Jan, 24)		\$34,666,010
3. Revenue Adjustment (Lines 2-1)			6. Total Funds A	vailable (Lines 4+5)		\$34,687,767
STAT	E OF GOOD REPAIR P	ROGRAM REVEN	JE-BASED APPORT	IONMENT BY OPE	RATOR	
Column	A	В	С	D=Sum(A:C)	Ε	F=Sum(D:E)
	6/30/2023	FY2022-24	FY2022-24	6/30/2024	FY2024-25	Total
	Balance	Outstanding	1	Projected	Revenue	Available For
Apportionment Jurisdictions	(w/interest)	Commitments	Actual Revenue ¹	Carryover	Estimate ²	Allocation
ACCMA - Corresponding to ACE	32	(49,125)	49,125	. 32	50,600	50,632
Caltrain	1,034	(1,595,267)	1,595,267	1,034	1,643,131	1,644,165
СССТА	91	(139,859)	139,859	91	144,056	144,147
City of Dixon	2	(1,366)	1,366	2	1,407	1,409
ECCTA	44	(67,620)	67,620	44	69,649	69,693
City of Fairfield	16	(24,817)	24,817	16	25,562	25,578
GGBHTD	992	(1,530,726)	1,530,726	992	1,576,653	1,577,645
LAVTA	43	(67,087)	67,087	43	69,100	69,143
Marin Transit	169	(261,606)	261,606	169	269,455	269,624
NVTA	12	(18,993)	18,993	12	19,563	19,575
City of Petaluma	5	(8,149)	8,149	5	8,393	8,398
City of Rio Vista	1	(434)	434	1	447	448
SamTrans	1,037	(1,599,949)	1,599,949	1,037	1,647,953	1,648,990
SMART	214	(330,712)	330,712	214	340,634	340,848
City of Santa Rosa	18	(27,383)	27,383	18	28,205	28,223
Solano County Transit	38	(58,329)	58,329	38	60,079	60,117
Sonoma County Transit	26	(38,145)	38,145	26	39,289	39,315
City of Union City	14	(20,723)	20,723	14	21,345	21,359
Vacaville City Coach	2	(4,441)	4,441	2	4,575	4,577
VTA	3,143	(4,849,277)	4,849,277	3,143	4,994,771	4,997,914
VTA - Corresponding to ACE	18	(28,342)	28,342	18	29,192	29,210
WCCTA	0	(88,704)	88,704	0	91,366	91,366
WETA	282	(435,002)	435,002	282	448,054	448,336
SUBTOTAL	7,234	(11,246,056)	11,246,056	7,233	11,583,479	11,590,712
AC Transit	2,768	(4,278,080)	4,278,080	2,768	4,406,437	4,409,205
BART	4,338	(6,703,756)	6,703,756	4,339	6,904,892	6,909,231
SFMTA	7,418	(11,428,315)	11,428,315	7,417	11,771,203	11,778,620
SUBTOTAL	14,524	(22,410,151)	22,410,151	14,524	23,082,531	23,097,055
GRAND TOTAL	\$21,759	(\$33,656,207)	\$33,656,207	\$21,757	\$34,666,010	\$34,687,767

1. FY2023-24 State of Good Repair Program revenue generation is based on September 2023 report from the State Controller's Office (SCO).

2. FY2024-25 State of Good Repair Program revenue generation based on January 2024 State Controller's Office (SCO) forecast.

									Attachment A
FY 2024-25 FUND ESTIMATE									Res No. 4629
STATE OF GOOD REPAIR (SGR) PROGRAM									Page 18 of 19
POPULATION-BASED FUNDS									2/28/2024
FY2023-24 SGR Population-Based Revenue Estimate					FY2024-25 SGR P	opulation-Based Reve	nue Estimate		
1. State Estimate (Jan, 23)	\$12,203,772				4. Projected Ca	arryover (Jan, 24)			\$486,390
2. Actual Revenue (Aug, 23)	\$12,175,989				5. State Estima	ate (Jan, 24)			\$12,541,311
3. Revenue Adjustment (Lines 2-1)	(\$27,783)				6. Total Funds	Available (Lines 4+5)			\$13,027,701
		SG	GR PROGRAM POP	ULATION-BASED	APPORTIONMEN	T			
Column	А				В	С	D=Sum(A:C)	Ε	F=Sum(D:E)
	6/30/2023	FY2022-24	FY2022-24	FY2022-24	FY2022-24	FY2023-24	6/30/2024	FY2024-25	Total
Apportionment	Balance (w/interest)	Actuals	Refunds and Transfers	Encumbrances	Outstanding Commitments	Revenue Estimate ¹	Projected Carryover	Revenue Estimate ²	Available For Allocation
Clipper®/Clipper® 2.0°	20,109,423	(8,194,323)	0	(23,604,699)	(31,799,022)	12,175,989	486,390	12,541,311	13,027,701
GRAND TOTAL	\$20,109,423	(\$8,194,323)	\$0	(\$23,604,699)	(\$31,799,022)	\$12,175,989	\$486,390	\$12,541,311	\$13,027,701

1. FY2023-24 State of Good Repair Program revenue generation is based on August 2023 report from the State Controller's Office (SCO).

2. FY2024-25 State of Good Repair Program revenue generation is based on January 2024 estimates from the State Controller's Office (SCO). 3. State of Good Repair Program funds are shown here according to the policy in MTC Resolution 4321.

FY 2024-25 FUND ESTIMATE SB 125 TRANSIT OPERATIONS FUNDING FY2024-25 SB 125 Funding						Attachment A Res No. 4629 Page 19 of 19 2/28/2024
1. Estimate (Feb, 24)		\$171,187,549				
2. Actual Revenue						
3. Revenue Adjustment (Lines 2-1)						
		SB 125 FUNDIN	IG DISTRIBUTION			
Column	А	В	С	D=Sum(A:C)	Ε	F
	6/30/2023	FY2021-23	FY2023-24	6/30/2024	FY2024-25	Total
Apportionment Jurisdictions	Balance (w/interest)	Outstanding Commitments	Distribution	Projected Carryover	Distribution	Available For Allocation
SFMTA	0	0	0	0	99,477,176	99,477,176
BART	0	0	0	0	58,211,496	58,211,496
AC Transit	0	0	0	0	4,000,000	4,000,000
Caltrain	0	0	0	0	0	0
GGBHTD	0	0	0	0	2,838,216	2,838,216
ACE	0	0	0	0	1,776,585	1,776,585
ECCTA	0	0	0	0	502,927	502,927
LAVTA	0	0	0	0	896,636	896,636
NVTA	0	0	0	0	1,484,513	1,484,513
SolTrans	0	0	0	0	0	0
WCCTA	0	0	0	0	0	0
MTC (Regional Network Management)	0	0	0	0	2,000,000	2,000,000
GRAND TOTAL	\$0	\$0	\$0	\$0	\$171,187,549	\$171,187,549

Metropolitan Transportation Commission Programming and Allocations Committee

February 14, 2024

Agenda Item 3a - 24-0136

MTC Resolution No. 4629. FY 2024-25 MTC Fund Estimate

Subject:

Annual Fund Estimate and proposed apportionment and distribution of approximately \$1 billion in Transportation Development Act (TDA) Local Transportation Fund, State Transit Assistance (STA), State of Good Repair (SGR) Program, Assembly Bill 1107 (AB 1107), transit-related bridge toll, Low Carbon Transit Operations Program (LCTOP) funds, and Senate Bill (SB) 125 funds for transit operating assistance for FY 2024-25.

Background:

MTC is required by state statute to prepare and adopt an annual fund estimate of TDA Local Transportation Fund (LTF) ¹/₄ cent sales tax revenues for the upcoming fiscal year by March 1st. This estimate assists the Bay Area's transit operators in budgeting for the next fiscal year, in this case FY 2024-25. The fund estimate prepared by MTC also includes several other fund sources which MTC allocates to transit operators, primarily for operations.

Economic Overview

The Bay Area economy has improved since the initial shocks caused by the Covid-19 pandemic. Unemployment rates improved in 2021 and 2022, but declined in 2023 across all counties, with four Bay Area counties tracking above the national average. Similarly, the population continues to decline both in the Bay Area and statewide, with the regional population declining at a faster rate. All these factors could impact transit operating revenues significantly. Accordingly, it is prudent for transit operators to continue to budget with great caution.

Transportation Development Act (TDA)

State law requires county auditors to submit annual estimates of the ¹/₄-cent TDA sales tax revenue generation to MTC by February 1st. A summary of the county auditors' mid-year estimates indicate that regional TDA revenue generation is expected to decline by 4% relative to original estimates in the current year of FY 2023-24 to \$497 million, with a subsequent increase of 2.4% in FY 2023-24 to \$509 million.

Assembly Bill 1107 (AB 1107)

A portion (25%) of BART's half-cent sales tax revenue generated in Alameda, Contra Costa, and San Francisco counties is subject to allocation by MTC, and MTC staff is responsible for estimating the annual revenue generation. Based on actual performance to date along with sales tax projections from county auditor offices, staff proposes to retain the \$104 million estimate for both FY 2023-24 and FY 2024-25. This amount would be split evenly between SFMTA and AC Transit per longstanding Commission policy.

State Transit Assistance (STA)

The State Controllers Office estimates \$931 million in STA funds will be available statewide in FY 2024-25. Based on this estimate, the Bay Area would receive approximately \$340 million (\$250 million in Revenue-Based and \$90 million in Population-Based) in FY 2024-25 STA funds.

While the Fund Estimate will reflect the latest available information from the State Controller's Office (SCO) for the current year (FY 2023-24) estimates, the Governor's Proposed FY 2024-25 budget forecasts a decline in FY 2023-24 STA revenues. If the estimates in the Governor's Proposed Budget are correct, the Bay Area will see a reduction of \$34 million in STA revenues in FY 2023-24 from the most recent estimates from the SCO. Staff will return to the Commission to update the estimates following the state budget approval later this year; however, transit agencies should be aware of and prepare for the fact that current year STA revenue may be less than originally forecasted.

State of Good Repair (SGR) Program

Senate Bill (SB) 1 established the State of Good Repair (SGR) Program which will bring \$47 million to the Bay Area in FY 2024-25 for transit capital state of good repair projects. The funds from the SGR Program follow the same state-wide distribution policies as the regular STA program, with a Revenue-Based and Population-Based program.

Bridge Tolls

In April 2010, MTC Resolution No. 3948 resulted in a lump sum payment from BATA to MTC for an amount equal to the 50-year present value of AB 664, RM 1, and 2% Toll revenue. Future

payments from these toll revenues will be made from this lump sum, in accordance with Commission policies established in MTC Resolution Nos. 4015 and 4022.

Cap and Trade – Low Carbon Transit Operations Program (LCTOP)

The FY 2024-25 Fund Estimate includes details on funding that will flow to the region through the Low Carbon Transit Operations Program, which is a component of the state Cap and Trade program. In FY 2024-25, the region is projected to receive \$67 million from the program based on an estimate from Governor Newsom's proposed FY 2024-25 State Budget. Apportionments of these funds are guided by Caltrans policies for the Revenue-Based program (which are the same as the STA Revenue-Based program) and by the MTC Commission for the Population-Based program through the MTC Cap and Trade Framework (MTC Resolution No. 4130, Revised).

Senate Bill 125 (SB 125) Transit Funding

In November 2023, the Commission adopted MTC Resolution No. 4619 which established a distribution framework for SB 125 funding, including \$171.2 million in FY 2024-25. These funds will be tracked in the MTC Fund Estimate and will be updated as funds are committed and as additional funding is made available in subsequent fiscal years.

Issues:

 BART Feeder Bus Agreement – A 1997 agreement between BART and four East Bay bus operators (County Connection, LAVTA, Tri-Delta, and WestCAT) established a funding mechanism for BART to support feeder bus operators using BART's STA Revenue-Based and TDA sales tax funds. Initial payment amounts were established by transition agreements, and subsequent payments over the last 25 years have been calculated based on growth of AB 1107 ¹/₂-cent sales tax revenues. BART had communicated an interest to amend the agreement before the pandemic and has recently expressed greater urgency given its looming fiscal cliff.

In advance of the FY 2023-24 Fund Estimate, BART and feeder bus operators agreed to a 15% reduction in FY 2022-23 payments, and 25% in FY 2023-24 payments. Staff recommendation is to maintain the same percentage reduction as FY2023-24, as this aligns with the assumptions that inform the SB 125 distribution framework. The precise

distribution of the reduced payment between the bus operators may be adjusted based on operator feedback. In subsequent years, MTC and the relevant transit agencies will need to evaluate the sustainability of feeder bus subsidy payments from BART, given the uncertainty surrounding the level of revenue that will be available to support transit operations. MTC staff will continue engagement with BART and the feeder service operators on this topic.

Recommendations:

Refer MTC Resolution No. 4629 to the Commission for approval.

Attachments:

- MTC Resolution No. 4629
- Presentation slides

Ang Fremier

Andrew B. Fremier

MTC Resolution No. 4629: FY 2024-25 MTC Fund Estimate

MTC Programming & Allocations Committee February 14, 2024

Fund Estimate Overview

- 1. Fund Estimate Preview
 - TDA, STA, AB1107 estimates
- 2. Economic Overview
 - Population, Unemployment, Sales Tax
- 3. Other Issues
 - BART-Feeder Bus, Sales Tax Attribution

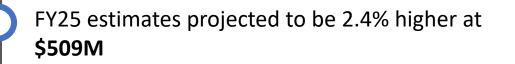
TDA Sales Tax Forecast FY 2024-25

Estimates for each county prepared by individual county Auditor/Controllers

TDA receipts in the first half of FY24 are tracking below original estimates

FY24 (Current Year) estimates revised to \$497M

- Down 4% from original \$519M FY24 estimate
- Down 1% from FY23 Actuals (\$503M)





STA Formula Programs FY 2024-25

State Transit Assistance (STA) formula splits statewide revenue 50/50 between a Revenue-Based program and a Population-Based program

Revenue-Based funds flow to transit operators via MTC based on their qualifying local revenue

Population-Based funds flow to the Bay Area based on our ~19% share of the state's population and are programmed by MTC

FY 2024-25 forecast of \$453 million for the Bay Area in STA, State of Good Repair (SGR) Program and Low Carbon Transit Operations Program (LCTOP) revenue



STA SGR LCTOP

AB 1107 Sales Tax Forecast FY 2024-25

25% of total revenue from BART's sales tax in Alameda, Contra Costa, and San Francisco counties

MTC estimates revenue and establishes funding policy

Only AC Transit, BART, and SFMTA eligible to receive AB 1107 funds per state statute

Historically, Commission policy is to distribute 50% of funds to AC Transit and 50% to SFMTA

FY 2024-25 forecast of \$104 million is a conservative estimate based on sales tax trends in Alameda, Contra Costa, and San Francisco counties

FY 2023-24 forecast remains at the original estimate of \$104 million.



Fund Estimate Summary

	Program	Description	FY 2022-23 Actuals	FY 2023-24 Revised Estimates	FY 2024-25 Estimates
lls	Transportation Development Act (TDA) ¼ ¢ Sales Tax	¼ ¢ sales tax in each county	\$503M	\$497M	\$509M
: Taxes and Tolls	AB 1107 ½ ¢ Sales Tax	MTC administers 25% of the revenue from the ½ ¢ sales tax in the three BART district counties	\$109M	\$104M	\$104M
Sales	Bridge Tolls	MTC 2% Toll Revenues and 5% State General Fund Revenues	\$5M	\$5M	\$5M
G	State Transit Assistance (STA)	Sales tax on diesel fuel in CA	\$375M	\$352M*	\$340M
STA Formula	State of Good Repair (SGR) Program	Transportation Improvement Fee (vehicle registration fee)	\$44M	\$44M	\$47M
S	Low Carbon Transit Operations Program (LCTOP)	5% of Cap-and-Trade auction revenues	\$70M	\$78M	\$67M

*FY24 STA forecasts are revised down to \$317M based on the Governor's Proposed FY25 budget Note: Estimated revenue amounts are rounded to nearest million.

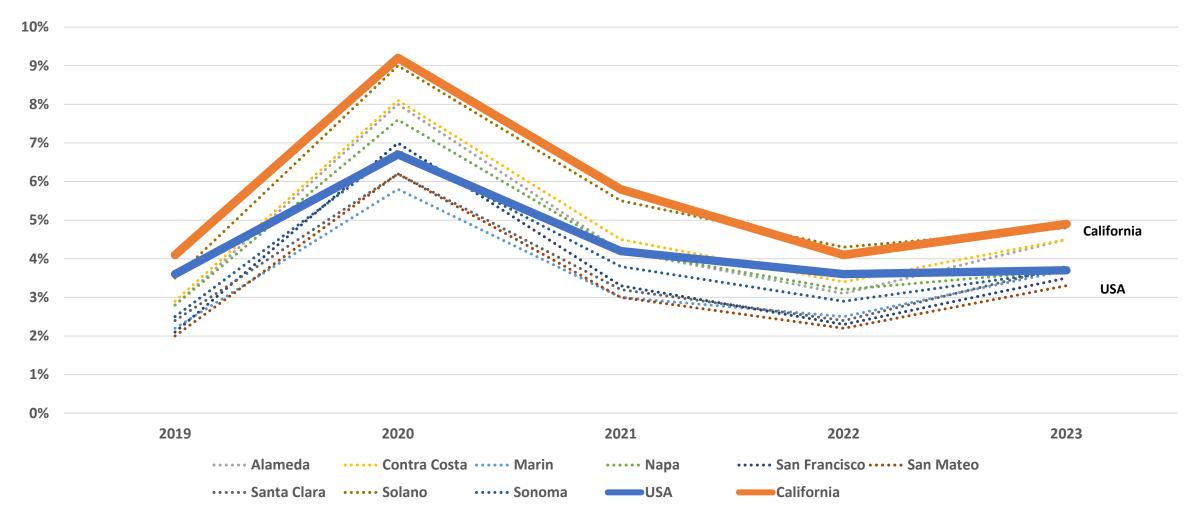
Bay Area Population

- Bay Area Population has declined for 3 consecutive years
- The regional population continues to decline faster than the state population.



Bay Area Unemployment Rate

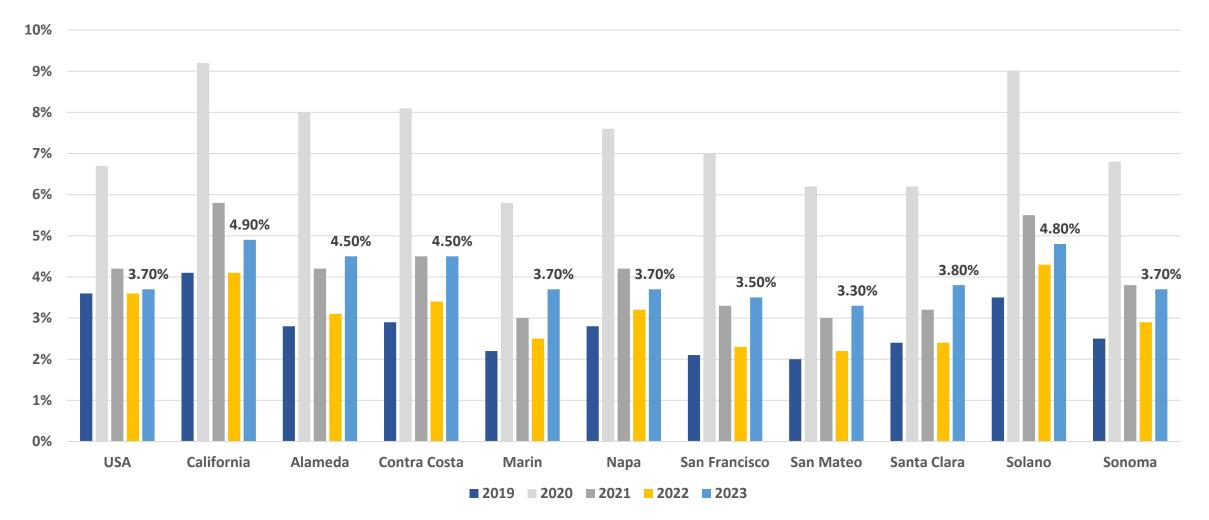
Unemployment rates have worsened in the last year, mostly lagging behind the national average



Source: US Bureau of Labor Statistics, Local Area Unemployment Statistics Graph reflects November unemployment rates of each year

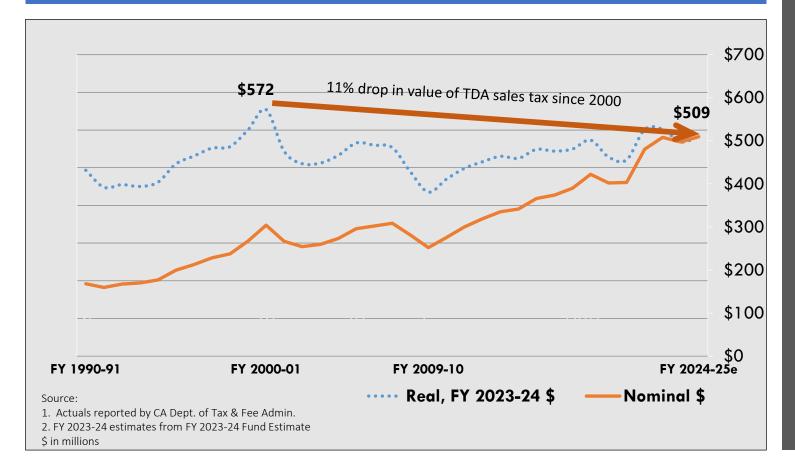
Bay Area Unemployment Rate

Unemployment rates have worsened in the last year, mostly lagging behind the national average



Source: US Bureau of Labor Statistics, Local Area Unemployment Statistics Graph reflects November unemployment rates of each year

Real Sales Tax Revenue: 11% drop since 2000



- Despite near continuous increases in sales tax revenues in nominal terms, revenues have not kept up with inflation
- Since 2000, real sales tax revenues have declined 11%

Other Considerations

BART Feeder Bus Agreement

- Established in 1997 to transfer feeder bus operations from BART to East Bay bus operators
- Initial payments were established in 1997 and are indexed to change in AB1107
- BART has communicated an interest in establishing a path to reduced feeder bus payments, as well as a new approach for how payments are calculated
- In FY24, operators agreed to reduce FY23 payments by 15% and FY24 payments by 25%.
- Proposal: Continue same reduction % as FY24 for Feeder Bus Payments in FY25

CDTFA Sales Tax Attribution

- The CA Dept. of Tax & Fee Administration (CDTFA) has been auditing sales tax attribution, and several recent findings may impact TDA sales tax revenues in the Bay Area
- Staff will continue to monitor the result of these audits, and will share updates to the MTC Commission as appropriate

Senate Bill 125 (SB125)

- In November 2023, the Commission adopted MTC Resolution No. 4619 which established a distribution framework for SB 125 funding
- These funds will be tracked in the Fund Estimate, including the \$171 million that will be allocated to operators in FY 2024-25.

Staff recommendation:

Refer MTC Resolution No. 4629 to the Commission for adoption.



Metropolitan Transportation Commission

Legislation Details (With Text)

File #:	24-0138	Version:	1	Name:		
Туре:	Resolution			Status:	Commission Approval	
File created:	1/4/2024			In control:	Programming and Allocations Committee	
On agenda:	2/14/2024			Final action:		
Title:	MTC Resoluti	on No. 4630). Fisc	al Year 2023-24	Productivity Improvement Program (PIP).	
					24 Productivity Improvement Program which al Accountability Measures for emergency tra	Insit
Sponsors:						
Indexes:						
Code sections:						
Attachments:	<u>7b_24-0138_</u>	Summary_S	heet_	Update to Cor	nmission.pdf	
	<u>7b_24-0138_</u>	Updated_Pro	esenta	ation_Post_PAC	pdf	
	<u>7b_24-0138_</u>	PAC_Summ	ary_S	Sheet_MTC_Res	solution No 4630 FY24 PIP.pdf	
	<u>7b_24-0138_</u>	Attachment	A PI	P_Progress_Up	date.pdf	
	<u>7b_24-0138_</u>	Attachment	<u>B_M</u>	TC_Resloution_	No_4619_Attachment_C.pdf	
	<u>7b 24-0138</u>	MTC_Resolu	ution	No 4630.pdf		
	<u>4a 24-0138</u>	Summary S	heet	MTC Resolutio	n No 4630 FY24 PIP.pdf	
	4a 24-0138	Attachment	A PI	P Progress Up	date.pdf	
	4a 24-0138 Attachment B MTC Resloution No 4619 Attachment C.pdf					
	4a 24-0138	MTC Resolu	ution	No 4630.pdf		
	4a 24-0138					
Date	Ver. Action B	y		Ac	tion Resu	lt

Subject:

MTC Resolution No. 4630. Fiscal Year 2023-24 Productivity Improvement Program (PIP).

Recommend adoption of the Fiscal Year 2023-24 Productivity Improvement Program which incorporates the Senate Bill 125-related Regional Accountability Measures for emergency transit funding.

Presenter:

Raleigh McCoy

Recommended Action:

Commission Approval

Attachments: List any attachments.

Metropolitan Transportation Commission

February 28, 2024

Agenda Item 7b - 24-0138

Programming and Allocations Committee – Update to Commission

MTC Resolution No. 4630. Fiscal Year 2023-24 Productivity Improvement Program (PIP)

Subject:

This memorandum summarizes changes that were made to the materials associated with MTC Programming and Allocations Committee Agenda Item 4b: MTC Resolution No. 4630 – Fiscal Year 2024-24 Productivity Improvement Program.

Background:

On February 14, 2024, staff presented an update on the Productivity Improvement Program (PIP) and the implementation of Senate Bill 125 Regional Accountability Measures to the MTC Programming and Allocations Committee. At this meeting, staff received direction to revise slide 2 of the presentation to clarify the representation of the Regional Accountability Measure which requires Caltrain provide an update on the effectiveness of their Crisis Prevention program; recommendations for improvement and/or expansion; and assessment of opportunities for coordination with connecting agencies. Previously, separate Regional Accountability Measures for BART, SFMTA, and Caltrain to report on Ambassador and/or Crisis Prevention program(s) had been grouped together into one row.

Slide 2 of the presentation has been revised to show Caltrain's Regional Accountability Measure for reporting on their Crisis Prevention Program separate from the requirements for BART and SFMTA.

Recommendations:

Information.

Attachments:

• Presentation (Revised February 14, 2024)

And Fremier

Andrew B. Fremier



FY2023-24 Productivity Improvement Program and SB 125 Regional Accountability Measure Implementation

METROPOLITAN TRANSPORTATION COMMISSION Raleigh McCoy MTC Programming and Allocations Committee February 14, 2024

Revised February 14, 2024

SB 125 Regional Accountability Measures Adopted Through MTC Resolution No. 4619

Operator	Customer Service and/or Efficiency Enhancements
	Active Participation in:
	RNM Council and advancement of the initiatives in the Transit Transformation Action Plan
	Transit Fare Policy and Integration Pilots
All Operators	 Mapping and Wayfinding – Prototype and regional standards development
	 Accessibility – Support for county-based mobility management efforts, and regional and local efforts to improve ADA paratransit service
	Schedule Coordination – Participation in short-term and longer-term strategies to improve connections
	General Transit Feed Specification (GTFS) – Perform audit to identify quality of delivery and usage
AC Transit	Report on interim findings from "Realign" project and how effort could increase ridership
Golden Gate	Active participation and collaboration in efforts to optimize North Bay transit service
BART	Implementation of new fare gates systemwide to meet end of 2025 completion timeline
SFMTA	Report on fare collection procedures and opportunities for reducing fare evasion
BART and SFMTA	 Report on effectiveness of Ambassador/Crisis Prevention program(s) and recommendations for improvement and/or expansion, and assessment of opportunities for coordination with connecting agencies
Caltrain	 Report on effectiveness of Crisis Prevention program and recommendations for improvement and/or expansion, and assessment of opportunities for coordination with connecting agencies

Proposed SB 125 Regional Accountability Measure Reporting Process

February 2024	FY2023-24 PIP Adoption
	Operators Submit Request for Allocation and SB 125 Accountability Measure Progress Update (<i>Requires Operator Board Approval</i>)
On a Rolling Basis –	Staff Assesses Advancement of SB 125 Accountability Measures
Starting June	Staff Report to PAC on Operator Progress and Request Approval of Allocation (Beginning Summer 2024)
2024	Staff Mid-Year Report to PAC on Operator Progress and Request Approval of FY2024-25 PIP (Early 2025)

Recommended Action and Next Steps

Recommended Action

 Staff request referral of MTC Resolution No. 4630, FY2023-24 Productivity Improvement Program (PIP), to the Commission for adoption

Next Steps

- Operators will report on progress toward PIP projects when they request allocation of FY2024-25 operating funds
- Staff will provide an update on progress toward PIP projects to this committee prior to the allocation of FY2024-25 SB 125 funds in summer 2025

Metropolitan Transportation Commission Programming and Allocations Committee

February 14, 2024

Agenda Item 4a – 24-0138

MTC Resolution No 4630. Fiscal Year 2023-24 Productivity Improvement Program (PIP)

Subject:

Recommend adoption of the Fiscal Year 2023-24 Productivity Improvement Program (PIP), which incorporates the Senate Bill (SB) 125-related Regional Accountability Measures for emergency transit funding.

Background:

Productivity Improvement Program

In accordance with Transportation Development Act (TDA) legislation, MTC annually adopts a Productivity Improvement Program (PIP), which is a set of projects to be undertaken by transit operators in the region in the near-term to improve productivity and lower operating costs. Before MTC can allocate TDA or State Transit Assistance (STA) funds to transit operators for Fiscal Year (FY) 2024-25, MTC must approve the FY2023-24 PIP and affirm that operators have made a reasonable effort to implement their PIP project(s).

Due to impacts to transit operations stemming from the COVID-19 pandemic, the PIP requirement was suspended across all operators for allocations of funds through FY2022-23. Operators' progress toward recommendations included in the FY2020-21 PIP, which is the most recently adopted PIP for the MTC region, was considered as part of the allocation of funds in FY2023-24. Attachment B to this memo summarizes the current status of projects included in the FY2020-21 PIP.

Historically, PIP projects have been derived from recommendations made in the operators' most recently completed TDA triennial performance audits conducted by an independent auditing firm. State statute mandates these recommendations be included in the PIP. Beginning in FY2023-24, regional accountability measures adopted through MTC Resolution No. 4619 and included as Attachment C will be included as PIP projects for transit operators receiving funding under Senate Bill 125. PIP projects may also come from other plans or efforts at the agency. Attachment A to Resolution No. 4630 provides a more detailed description of all projects in the FY2023-24 PIP.

SB 125 Regional Accountability Measure Reporting

Each year, MTC prepares a workbook which operators use to request allocations of operating funds from sources including TDA, STA, and Regional Measure 2 and provide supporting documentation to meet state and regional requirements. The claim workbook includes a requirement to report on progress made toward PIP projects, and must be adopted by the agency's board prior to submittal. Claim workbooks are submitted to MTC on a rolling basis throughout the year, with most operators submitting their workbooks in the summer.

For FY2024-25, operators will request an allocation of SB 125 funds through this workbook. MTC staff will review progress toward SB 125 Regional Accountability Requirements and confirm that satisfactory progress has been made prior to allocation. To assist in the assessment of progress, MTC staff have prepared checklists to clearly delineate expectations for satisfactory performance, which are included as Appendices 1, 2, and 3 to MTC Resolution No. 4630.

The Programming and Allocations Committee will receive two reports summarizing operators' reported progress toward SB 125 Performance Measures each year. First, the committee will receive a progress update alongside the request for approval of allocations of SB 125 funds, first in summer 2024. Additionally, all operators will provide a mid-year progress report to accompany the adoption of that year's PIP, occurring midway through the fiscal year.

Issues:

None.

Recommendations:

Refer MTC Resolution No. 4630 to the Commission for approval.

Attachments:

- Attachment A: Summary of FY2020-21 Productivity Improvement Program (PIP) Projects
- Attachment B: SB 125 Regional Accountability Measures (MTC Resolution No. 4619, Attachment C)

- MTC Resolution No. 4630
 - Attachment A: Fiscal Year 2023-24 Productivity Improvement Program
 - Appendix 1: SB 125 Regional Initiative Participation Checklist
 - Appendix 2: SB 125 Schedule Coordination Checklist
 - Appendix 3: SB 125 General Transit Feed Specification (GTFS) and GTFS-Real Time (RT) Compliance Checklist
- Presentation

Ang Fremie

Andrew B. Fremier

Summary of FY2020-21 Productivity Improvement Program (PIP) Projects

This document provides an update on the current status of projects listed in the most recently approved PIP, MTC Resolution No. 4433 (FY2020-21 PIP). If approved, the projects listed in MTC Resolution No. 4630 (FY2023-24 PIP) will supersede the projects summarized below.

Regional Projects

Agency	Project	Status
All Operators	Transit Transformation Action Plan	Ongoing

Regional/Multi-County Operators

Agency	Project	Status
BART	Reduce Unscheduled Absences	Ongoing

Alameda County

Agency	Project	Status	
LAVTA	Paratransit Service Data Project	Ongoing	

Contra Costa County

Agency	Project	Status
CCCTA (County Connection)	Bus Stop Access Improvement Project	Completed (Summer 2023)
ECCTA (Tri Delta Transit)	Demand Response Productivity Improvement Project	Ongoing
WCCTA (WestCat)	Implement Strategies to Track Bus Service On-time Performance	Ongoing

Marin County

Agency	Project	Status
Marin Transit	AVL Upgrades and On-Time Performance Integration	Completed (Summer 2021)

<u>Napa County</u>

Agency	Project	Status
NVTA	VINE Bus Stop Informational Signs Upgrade	In-Progress
	Preventable Accident Reduction Project	Ongoing

Sonoma County

Agency	Project	Status
City of Petaluma	Real-Time Signage Installation at Major Bus Stops	In-Progress
	Mechanical Failure Rate Reduction Project	Ongoing
	Preventable Accident Reduction Program	Completed (Summer 2023)
Santa Rosa	Trip Cancellations and No-shows Reduction Project	In-Progress
	Preventable Accident Reduction Project	In-Progress
	Mechanical Failure Rate Reduction Project	In-Progress

Agenda Item 4a – 24-0138 Attachment B Page 1 of 2

Date: November 15, 2023 W.I.: 1514 Referred By: PAC Revised: 12/20/2023 - C

> Attachment B Resolution No. 4619 Page 1 of 2

Regional Accountability Measures

Transit Operations funding provided in accordance with Senate Bill 125 (State or Regional Contribution) is conditioned on satisfactory progress and/or implementation of the following enhancements.

Operator	Customer Service and/or Efficiency Enhancements	
All Operators	 Operators will participate actively in the following venues, and in the advancement of the following initiatives: Regional Network Management Council advance the initiatives in the Transit Transformation Action Plan. Transit Fare Policy and Integration PilotsClipper BayPass Phases 1 and 2, and the No Cost and Reduced Interagency Transfer Policy Mapping and Wayfinding—Development of the prototype and regional standards, and pilot projects. Accessibility: Support regional and local efforts to improve Americans with Disabilities Act paratransit service including maintaining standardized paratransit eligibility, cost sharing agreements, and transfer policies, along with other improvement recommendations. Support county-based mobility management efforts Schedule Coordination – Provide on-going participation in efforts to improve scheduled connections between operators and take necessary steps to align operator/driver sign-up processes to facilitate connections. General Transit Feed Specification (GTFS) – Audit performance of agency's GTFS to identify quality of delivery and usage. Develop recommendations for improvement if needed. 	
BART	 Continue progress in implementation of new fare gates system-wide in a manner that facilitates completion by the end of 2025. Provide a written report on the effectiveness of BART's Ambassador/Crisis Prevention program(s) including recommendations for improvement and/or expansion, and an assessment of opportunities for coordination with connecting agencies. 	
SFMTA	1. Provide a written report on the effectiveness of SFMTA's Ambassador/Crisis Prevention program(s) including recommendations for improvement and/or	

	 expansion, and an assessment of opportunities for coordination with connecting agencies. 2. Provide a written report on fare collection procedures and opportunities and/or recommendations for reducing fare evasion.
AC Transit	Report to MTC on interim findings from AC Transit's "Realign" project and how the effort is projected to increase ridership.
Caltrain	Provide a written report on the effectiveness of Caltrain's Crisis Prevention program including recommendations for improvement and/or expansion, and an assessment of opportunities for coordination with connecting agencies.
Golden Gate	Provide active participation and collaboration with Marin and Sonoma County transit providers in efforts to optimize North Bay transit service.

Notes:

- To operationalize transit agency board acceptance and monitoring, the Regional Accountability Measures will be identified as projects in MTC's annual Productivity Improvement Program (PIP) for any agency receiving funding under SB125.
- 2.) Consistent with the process for requesting other transit operating revenues administered by MTC, operators will be required to submit a board resolution approving their request of SB125-related revenues as part of their annual claim, including acknowledgement of the Regional Accountability Measures, and operator-provided information on progress toward implementation of the measures.
- 3.) The Programming and Allocations Committee will receive a summary of operator progress toward the Regional Accountability Measures when they approve allocations of SB 125 funding. If sufficient progress has not been made, MTC may impose remedies that the operators must complete prior to receiving SB 125 funding and may withhold SB 125 funding until satisfactory progress has been made.

Date: February 28, 2024 W.I.: 1514 Referred By: PAC

ABSTRACT

Resolution No. 4630

This resolution adopts MTC's FY2023-24 Productivity Improvement Program (PIP).

This resolution includes the following attachment:

Attachment A: Productivity Improvement Program for Large and Small Transit Operators

Further discussion of this action is contained in the Programming and Allocations Committee Summary Sheet for February 14, 2024.

Date: February 28, 2024 W.I.: 1514 Referred By: PAC

Re: MTC Productivity Improvement Program

METROPOLITAN TRANSPORTATION COMMISSION RESOLUTION NO. 4630

WHEREAS, Public Utilities Code (PUC) section 99244 provides that each transportation planning agency shall annually identify, analyze, and recommend potential productivity improvements which could lower the operating costs of transit operators within the area under its jurisdiction; and

WHEREAS, as provided for in Government Code sections 66500 <u>et seq</u>., the Metropolitan Transportation Commission (MTC) is the regional transportation planning agency for the San Francisco Bay Area; and

WHEREAS, PUC section 99244 provides that recommendations for improvements and productivity shall include, but not be limited to, those recommendations related to productivity made in the triennial performance audits of transit operators conducted pursuant to PUC section 99246; and

WHEREAS, in accordance with PUC section 99244, MTC is required each fiscal year, to make a finding that a transit operator has made a reasonable effort in implementing productivity improvement recommendations prior to approving the allocation of Transportation Development Act (TDA) funds in an amount greater than was allocated to the operator in the preceding fiscal year; and

WHEREAS, in accordance with PUC section 99314.7, MTC is required each fiscal year, to make a finding that a transit operator has made reasonable effort in implementing productivity improvements pursuant to PUC section 99244, prior to approving the allocation of State Transit Assistance (STA) funds to the operator for operating purposes; and

WHEREAS, in accordance with PUC section 99233.2, MTC may support the regional transportation planning process by providing technical assistance funding to transit operators or other entities to implement transit productivity improvements; and

MTC Resolution No. 4630 Page 2

WHEREAS MTC Resolution No. 4619 adopted regional accountability measures and identified that these measures be included as productivity improvement projects for transit agencies receiving state or regional Senate Bill 125 funds; now, therefore, be it

RESOLVED, that MTC adopts the productivity improvement projects set forth in Attachment A to this resolution, and incorporated herein by reference; and

RESOLVED, that MTC finds that all transit operators identified in Attachment A have made reasonable effort in implementing productivity improvements and are eligible for allocations of TDA and STA funds next fiscal year in accordance with PUC sections 99244 and 99314.7.

METROPOLITAN TRANSPORTATION COMMISSION

Alfredo Pedroza, Chair

The above resolution was approved by the Metropolitan Transportation Commission at a regular meeting of the Commission held in San Francisco, California, and at other remote locations, on February 28, 2024.

Date: February 28, 2024 W.I.: 1514 Referred By: PAC

> Attachment A Resolution No. 4630 Page 1 of 5

Fiscal Year 2023-2024 Productivity Improvement Program

All Operators

Transit Operator:	All Bay Area Transit Operators
Project Title:	Active Participation in Advancement of Regional Initiatives ¹
Project Goal:	Improve passenger experience and enhance transit efficiency.

<u>Project Description:</u> The Blue Ribbon Transit Recovery Task Force was convened by MTC to guide the future of the Bay Area's public transportation network as the region adjusted to new conditions created by the COVID-19 pandemic. In 2021, the Commission adopted the Transit Transformation Action Plan, leveraging this group's recommendations to document a series of near-term actions needed to begin transforming the region's transit network into a more connected, efficient, and user-focused system. In 2023, the Regional Network Management framework, including the RNM Council, was established to guide regional transit network management activities. All Bay Area transit operators will support the implementation of efforts identified in the Transit Transformation Action Plan and in the RNM Council's Work Plan, across the themes of Fares and Payment (including transit fare policy and integration pilots); Customer Information (including regional mapping and wayfinding initiatives); Transit Network Efficiency; Accessibility (including paratransit streamlining and county-based mobility management efforts); and Funding.

Appendix 1, SB 125 Regional Initiative Participation Checklist, enumerates expectations for satisfactory implementation of this project.

Estimated Completion Date: Ongoing

¹ This PIP project is consistent with the SB 125 Regional Accountability Measure titled "Active Participation in Advancement of Regional Initiatives". All transit operators, including those receiving SB 125 funds, must demonstrate advancement of these efforts.

Attachment A Resolution No. 4630 Page 2 of 5

All Senate Bill 125 Funding Recipients²

Transit Operator:	All Bay Area Transit Operators Receiving SB 125 Funds (NEW)
Project Title:	Schedule Coordination
Project Goal:	Improve passenger experience and enhance transit efficiency.

<u>Project Description:</u> Provide ongoing participation in efforts to improve scheduled connections between operators and take necessary steps to align operator/driver sign-up processes to facilitate connections.

Appendix 2, SB 125 Schedule Coordination Checklist, describes expectations for satisfactory implementation of this project.

Estimated Completion Date: Ongoing

Transit Operator:	All Bay Area Transit Operators Receiving SB 125 Funds	(NEW)
Project Title:	General Transit Feed Specification (GTFS) Audit	
Project Goal:	Improve passenger experience.	

<u>Project Description:</u> Complete audit checklist in accordance with guidelines provided by MTC in order to assess the agency's quality of data delivery and develop recommendations for improvement if needed.

Appendix 3, SB 125 General Transit Feed Specification (GTFS) and GTFS-Real Time (RT) Compliance Checklist, outlines expectations for satisfactory implementation of this project.

Estimated Completion Date: Ongoing

Regional/Multi-County

Transit Operator: Alameda-Contra Costa Transit District (AC Transit) (NEW)

² Transit operators receiving SB 125 funds include: AC Transit, ACE, BART, Caltrain, ECCTA, Golden Gate Transit, LAVTA, NVTA, SFMTA, SolTrans, and WestCAT.

Attachment A Resolution No. 4630 Page 3 of 5

<u>Project Title:</u> Report on Realign Service Planning Initiative

<u>Project Goal:</u> Enhance transit efficiency.

<u>Project Description:</u> Provide a written report on the interim findings of AC Transit's Realign Service Planning Initiative, including estimated ridership growth benefits and lessons learned which could inform other agency service redistribution efforts.

Estimated Completion Date: December 2024

Transit Operator:	Bay Area Rapi	d Transit District	(BART)	(NEW)
	<i>J</i> 1			

Project Title: Implement New Fare Gates System-wide

<u>Project Goal:</u> Curtail fare evasion.

<u>Project Description:</u> Continue progress in implementation of new fare gates system-wide in a matter that facilitates completion by the end of 2025.

Estimated Completion Date: December 2025

Transit Operator:	Bay Area Rapid Transit District (BART) (NEW)
Project Title:	Report on Ambassador/Crisis Prevention Prog	gram(s)
Project Goal:	Enhance passenger safety and security.	

<u>Project Description:</u> Provide a written report on the effectiveness of BART's Ambassador/Crisis Prevention program(s) including recommendations for improvement and/or expansion, and an assessment of opportunities for coordination with connecting agencies. A report should be provided on an annual basis prior to the allocation of funds in a given fiscal year.

Estimated Completion Date: Ongoing

Transit Operator:	Golden Gate Bridge, Highway and Transportation District	(NEW)
Project Title:	North Bay Transit Optimization Collaboration	

Attachment A Resolution No. 4630 Page 4 of 5

<u>Project Goal:</u> Enhance transit efficiency.

<u>Project Description:</u> Summarize efforts to provide active participation and collaboration with Marin and Sonoma County transit providers in efforts to optimize North Bay Transit service. A report should be provided on an annual basis prior to the allocation of funds in a given fiscal year.

Estimated Completion Date: Ongoing

Transit Operator:	Peninsula Corridor Joint Powers Board (Caltrain)	(NEW)
Project Title:	Report on Crisis Prevention Program	
Project Goal:	Enhance passenger safety and security.	

<u>Project Description:</u> Provide a written report on the effectiveness of Caltrain's Crisis Prevention program including recommendations for improvement and/or expansion, and an assessment of opportunities for coordination with connecting agencies. A report should be provided on an annual basis prior to the allocation of funds in a given fiscal year.

Estimated Completion Date: Ongoing

San Francisco County

Transit Operator:	San Francisco Municipal Transportation Agency (SFMTA) (NEW)
Project Title:	Report on Fare Collection
Project Goal:	Curtail fare evasion.

<u>Project Description:</u> Provide a written report on SFMTA's fare collection procedures and opportunities and/or recommendations for reducing fare evasion. A report should be provided on an annual basis prior to the allocation of funds in a given fiscal year.

Estimated Completion Date: Ongoing

Transit Operator: San Francisco Municipal Transportation Agency (SFMTA) (NEW)

Attachment A Resolution No. 4630 Page 5 of 5

<u>Project Title:</u> Report on Ambassador/Crisis Prevention Program(s)

<u>Project Goal:</u> Enhance passenger safety and security.

<u>Project Description:</u> Provide a written report on the effectiveness of SFMTA's Ambassador/Crisis Prevention program(s) including recommendations for improvement and/or expansion, and an assessment of opportunities for coordination with connecting agencies. A report should be provided on an annual basis prior to the allocation of funds in a given fiscal year.

Estimated Completion Date: Ongoing

Appendix 1: SB 125 Regional Initiative Participation Checklist

Instructions: To assess satisfaction of the SB 125 Regional Accountability Measure related to support for regional initiatives, agency should note their advancement of each activity in the checklist below during FY2023-24.

Mark Yes, No, or N/A for each row, and provide context in the Comments field. For Question 13, elaborate on any other initiatives that the agency undertook in FY2023-24 to support Regional Network Management or implementation of the Transit Transformation Action Plan.

		1	1	1	
Activ	5	Yes	No	N/A	Comments
RNM	I Council				
1.	Active participation in RNM Council				
	meetings				
Fare	Coordination and Integration				
2.	Participation in Clipper BayPass pilot				
	program				
3.	Participation in Clipper START pilot				
	program				
4.	Active participation in staff working				
	groups to advance regional transit fare				
	coordination and integration				
Custo	omer Information				
5.	Active participation in staff working				
	group(s) to develop Regional				
	Mapping & Wayfinding Standards				
6.	Active participation in efforts to				
	improve real-time transit information				
7.	Active participation in efforts to				
	improve public communications				
8.	Active participation in efforts to				
	coordinate on customer satisfaction				
	surveys				
Trans	sit Network				
9.	Active participation in staff working				
	group(s) to coordinate on transit				
	priority initiatives				
10.	Coordination with the Transit 2050+				
	team as needed (e.g., data requests,				
	attendance at meetings, etc.)				
11.	Active participation in subregional				
	integration efforts				
Acce	ssibility				
12.	Active participation in staff working				
	group(s) to coordinate on the Access				
	& Mobility work plan				

Attachment A Appendix 1 Resolution No. 4630 Page 2 of 2

Other Regional Network Management Involvement


13. Please describe other activities related to Regional Network Management or Transit Transformation Action Plan initiatives that the agency actively participated in during Fiscal Year 2023-24.

MTC Comments

For MTC staff to fill out. Please leave blank.

Appendix 2: SB 125 Schedule Coordination Checklist

- 1. Has your agency implemented coordinated operator sign-ups in January and August as part of the current signed labor agreement?
 - Yes
 - □ Negotiation in-progress or expected in upcoming cycle
 - □ No
 - □ N/A
- 2. If implementation of coordinated operator sign-ups in Jacob and August has not yet occurred, when do you anticipate implementation will be completed
- 3. Is your agency actively participating in the development of the Bay Area consit Reliability and Accessibility Network Scheduling Framework an Equitation Regional Plan Low Area TRANSFER Plan)?
 - 2 Yes
 - 🗆 No
 - □ N/A
- 4. Please describer y other energy your agenerative taken results schedule coordination during Fiscal Year 2023



Attachment A Appendix 3 Resolution No. 4630 Page 1 of 4

Appendix 3: SB 125 General Transit Feed Specification (GTFS) and GTFS-Real Time (RT) Compliance Checklist

Contact

Please provide the contact information Name: _____ Title: Agency: Email: Phone: **Basic GTFS compliance** URL? 1. Is your GTFS feed publicly available at a stat □ Yes □ No □ N/A 2. Is your data provided under an ope ata □ Yes □ No □ N/A lidated by e 511 SF E ystem without any errors? 3. Can your data b □ Yes our data made ilable ast 2 weeks, dvance of the service change effective date? 4. *l*es \square N/A **Basic GTFS-RT con** ance 1. Is your data comp Il three feeds – Trip Updates, Vehicle Positions, and Alerts? □ Yes □ No □ N/A 2. Is your data publicly available at stable URLs?

- □ Yes
- □ No
- □ N/A
- 3. Is your data provided under an open data license?

- □ Yes
- □ No
- □ N/A
- 4. Can your data be validated by the 511 SF Bay system without any errors?
 - □ Yes
 - □ No
 - □ N/A

GTFS beyond basic compliance

- 1. Cal-ITP's latest California Transit Data Guidelines record and s compliance with the following:
 - a. stops.txt file has valid non-empty non-null value field.
 - b. trips.txt file has valid non-empty non-null sets for all record in the wheelchair_accessible field.
 - c. stops.txt file includes tts_stop_name does specially for those stops of are commonly mispronounced.
 - d. shape data be provided accurately for all trip

Does your data satisfy the above mendations?

- □ Yes
- □ No
- □ N/A
- 2. Does your dat unde Pat, ys data?
 - □ Yes
 - □ No
- 3. Door use Now G1 Best Prace (reference provided at the end)?
 - Yes
- 4. Do you, wide complete a for all fixed route and demand responsive (GTFS-Flex) routes?
 - □ Yes
 - 🗆 No
 - \square N/A
- 5. Bay Area Regional Totat Data Guidelines recommends compliance with the following:
 - a. routes.txt file has data in the route_short_name field.
 - b. stops.txt file for real-time enabled agencies has unique numeric stop_code values with MTC assigned prefixed digits for all stops.
 - c. trips.txt file has trip_headsign and direction_id values.
 - d. directions.txt, route_attributes.txt, and calendar_attributes.txt GTFS+ files are included.
 - e. calendar.txt file has at least one service record with one of the day values set to '1'.

Does your data satisfy the above recommendations?

Attachment A Appendix 3 Resolution No. 4630 Page 3 of 4

- □ Yes
- □ No
- □ N/A

GTFS-RT beyond basic compliance

- 1. Does your data follow GTFS-RT Best Practices (reference provided at the end)?
 - □ Yes
 - □ No
 - □ N/A
- 2. Cal-ITP's latest California Transit Data Guidelines record and s compliance with the following:
 - a. Data represents all fixed route services in RT fee
 - b. Data represents all planned (SCHEDULED and ANCE. 2) and unplanned (ADDED) trips in RT feeds.
 - c. Vehicle Positions feed fully represents Opdates feed.
 - d. Trip Updates and Vehicle Positions fee update every 20 seconds the updated timestamps.
 - e. Unplanned or short-notice service change are represented in RT unles on updated GTFS schedule feed is disseminated in time for more represented.

Does your data satisfy the above the endations?

- □ Yes
- □ No
- □ N/A
- 3. Do you perform a time, Viction accurcy atoring
 - □ Yes
 - 🗆 No
 - \square N¹

4. If the answer was in the evious que to how often do you perform monitoring?

- Weekly
- Aonthly
- Trterly
- 🗆 Yea
- □ Others

Please also athen a sample onitoring report if possible.

Please describe any efforts your agency has taken to audit the accuracy of GTFS-RT predictions. Attach any relevant reports or data describing accuracy assessment findings.

Attachment A Appendix 3 Resolution No. 4630 Page 4 of 4

Please suggest any recommendations you may have for data quality improvement.

Reference

- a. <u>General Transit Feed Specification</u>
- b. GTFS Best Practice & GTFS-RT Best Practice
- c. California Transit Data Guidelines v3.1

d. Bay Area Regional Transit Data Guiden - available on request