BATA Operating Financial Statement (Unaudited) As of September 2022

	(1) FY 2022-23 Budget (1)	(2) Actual YTD (2)	Budget Balance Over/(Under)	% of Budget (col 2/1)	Year Expired
REVENUE:					
RM 2 Toll Revenues	117,400,000	26,509,443	(90,890,557)	22.6%	25.0%
RM 3 Toll Revenues	233,600,000	54,245,437	(179,354,563)	23.2%	25.0%
Toll Revenue Subtotal	893,600,000	205,232,273	(688,367,727)	23.0%	25.0%
Toll Violation Revenues	26,000,000	4,492,046	(21,507,954)	17.3%	25.0%
Other Revenues	-	203,060	203,060	0.0%	25.0%
Interest Revenues	7,800,000	9,518,556	1,718,556	122.0%	25.0%
BAIFA Reimbursement	2,677,000	268,023	(2,408,977)	10.0%	25.0%
Golden Gate, Highway & Transportation District FasTrak®	7,100,000	1,166,828	(5,933,172)	16.4%	25.0%
Alameda CMA Reimbursement	2,200,000	212,690	(1,987,310)	9.7%	25.0%
VTA 237 Express Lane Reimbursement	900,000	628,479	(271,522)	69.8%	25.0%
San Mateo Express Lane Reimbursement	1,400,000	312,977	(1,087,023)	22.4%	25.0%
BAHA Reimbursement	1,000,000	-	(1,000,000)	0.0%	25.0%
SFO Fastrak Reimbursement	100,000	11,183	(88,817)	11.2%	25.0%
Rebate for Build America Bonds	70,807,528	-	(70,807,528)	0.0%	25.0%
Other Revenue Subtotal	119,984,528	16,813,842	(103,170,686)	14.0%	25.0%
Total Revenue	1,013,584,528	222,046,115	(791,538,414)	21.9%	25.0%

	(1) FY 2022-23 Budget (1)	(2) Actual YTD (2)	Budget Balance Over/(Under)	% of Budget (col 2/1)	Year Expired
EXPENSE:					
Caltrans Operations and Maintenance:					
Toll & Bridge Facility Maintenance	9,300,000	2,472,823	(6,827,177)	26.6%	25.0%
Caltrans Operations & Maintenance Subtotal	9,300,000	2,472,823	(6,827,177)	26.6%	25.0%
Fastrak Operations and Maintenance:					
RCSC Operations	56,900,000	5,062,541	(51,837,459)	8.9%	25.0%
ATCAS Maintenance, IT Equipment	6,751,000	449,778	(6,301,222)	6.7%	25.0%
Banking Costs for ETC	16,000,000	3,749,858	(12,250,142)	23.4%	25.0%
Collection & DMV Expenses	5,127,273	(187,181)	(5,314,453)	-3.7%	25.0%
BATA Operations & Maintenance Subtotal	84,778,273	9,074,996	(75,703,277)	10.7%	25.0%
BATA Toll Bridge Administration:					
Staff Costs - Salaries, Benefits & Temps	18,379,859	4,120,409	(14,259,450)	22.4%	25.0%
Other Gen. Operating Expenses	750,030	57,073	(692,957)	7.6%	25.0%
Audit/Accounting	3,190,949	94,483	(3,096,467)	3.0%	25.0%
Consultants, Operating Contracts & Misc. Toll Admin Exp	8,489,711	392,114	(8,097,597)	4.6%	25.0%
Consultants and Operating Contracts		_	_	0.0%	25.0%
Toll Bridge Administration Subtotal	30,810,550	4,664,078	(26,146,471)	15.1%	25.0%

	(1) FY 2022-23 Budget (1)	(2) Actual YTD (2)	Budget Balance Over/(Under)	% of Budget (col 2/1)	Year Expired
041/T					
Other/Transfers: Transfers to MTC 1% Admin & PERS	12 521 024	2 204 010	(10.217.014)	24.4%	25.0%
Transfers to MTC 176 Admin & PERS Transfers to MTC - Other	13,521,024	3,304,010	(10,217,014)	0.0%	
	1,468,500	7.950	(1,468,500)		25.0%
Legal	9,400,000	7,850	(9,392,150)	0.1%	25.0%
Transfers to Other Agencies	7,122,480	-	(7,122,480)	0.0%	25.0%
Beale St Assessment	2,135,761	-	(2,135,761)	0.0%	25.0%
RM2 Transit Operating & RM2/Clipper Marketing	49,202,000	127,161	(49,074,839)	0.3%	25.0%
Other/Transfers Subtotal	82,849,765	3,439,021	(79,410,743)	4.2%	25.0%
Debt Service:					
Interest and principal payments	527,398,257	11,262,396	(516,135,861)	2.1%	25.0%
Financing Costs	9,301,700	851,992	(8,449,708)	9.2%	25.0%
Debt Service Subtotal	536,699,957	12,114,388	(524,585,569)	2.3%	25.0%
Violations Refund	-	_	-	0.0%	25.0%
Caltrans Toll Collection Operations Reimbursement	6,000,000	6,000,000	-	100.0%	25.0%
Prior Year Department of Motor Vehicles (DMV) Hold	15,872,727	-	(15,872,727)	0.0%	25.0%
Refund Subtotal	21,872,727	6,000,000	(15,872,727)	0.0%	25.0%
			-		
Transfer to Capital Fund In (Out):					
Transfer to Capital Fund		-	-	0.0%	25.0%
Capital Fund In (Out) Subtotal	-	-	-	0.0%	25.0%
Transfer (to) from Deposit in RM3 Escrow	(233,600,000)	(54,245,437)	(179,354,563)	23.2%	25.0%
Total Expense & Transfers	999,911,271	92,010,744	(549,191,401)	9.2%	25.0%
Net Operating Surplus/(Shortfall)	\$ 13,673,257	\$ 130,035,370	-		

Regional Measure 2 Operating Budget As of September 2022 (Unaudited) (\$000)

			Actual +	Balance
	Project Title	Total Budget	Encumbrance	Over/(Under)
'	RM2 Operating Assistance Program			
1	Richmond Bridge Express Bus	2,135	2,135	-
2	Napa Vine Service	370	370	-
3	Express Bus North - serving SFOBB,	3,255	3,255	-
4	Express Bus South - serving Carquinez and	6,147	6,147	-
5	Dumbarton Bus	3,245	3,245	-
6	WETA Ferry Operations	13,399	13,399	-
7	Owl Service - BART Corridor	1,738	1,575	(163)
8	MUNI Metro 3rd St	2,189	-	(2,189)
9	AC Enhanced Bus Service	2,627	2,627	-
11	Water Emergency Transportation Authority	2,627	2,627	-
12	Clipper Operations	3,001	1,752	(1,249)
13	Transbay Transit Center	2,627	2,627	-
	Total RM2 Operating Assistance Program	43,360	39,759	(3,601)

RM2 Marketing Assistance Program		Actual +	Balance
	Total Budget	Encumbrance	Over/(Under)
N/A Clipper Marketing	2,800	70	(2,730)
N/A Regional Map and Wayfinding	500	-	(500)
N/A 511 Real Time Transit	155	155	-
N/A Return-to-Transit Plan	370	370	-
N/A Transportation Poll	100	100	-
N/A Agency Website Operations & Enhancements	50	50	-
N/A AC Transit Services	300	300	-
N/A Transit Transformation Action Plan	315	-	(315)
Total RM2 Marketing Assistance Program	4,590	1,045	(3,545)
Total	\$47,950	\$40,804	(\$7,146)

Other Capital Projects As of September 2022 (\$000) - Life to Date

	Project Title	Total Budget	Actual	Balance Over/(Under)
849	Express Lanes Capital			
6840	Program Costs: Planning, Coordination & Management	20,255	20,255	-
6841	Centralized Toll System	20,980	20,980	-
6842	CC-680 Southern Segment Conversion	52,420	52,420	-
6843	Capitalized Start-up O&M	4,853	4,853	-
6844	ALA-880 Conversion	104,122	104,122	-
6845	CC-680 Northern Segment - Southbound Conversion	16,955	16,955	-
6846	SOL-80 West Conversion	637	637	-
6848	CC-680 Northern Segment - Southbound HOV Completion	0	-	-
6849	SOL-80 East Express Lane Conversion	10,997	10,997	-
6851	84/Dumbarton Bridge	323	323	-
6852	92/San Mateo Bridge	369	369	-
	Express Lanes Total *	\$ 231,911	\$ 231,911	\$ -
847	BATA Project Savings			
6953	CCC - AC Transit	78,333	35,575	(42,758)
6954	CCC - Muni	167,000	136,176	(30,824)
6955	CCC - BART		-	-
6956	BART Rail Car Replacement	_	_	-
6957	I-80 Express Lanes	4,667	_	(4,667)
	BATA Project Savings Total	\$ 250,000	\$ 171,751	\$ (78,249)
	Grand Total	\$ 481,911	\$ 403,662	\$ (78,249)

AB 1171 Project Budget As of September 2009 (\$000) - Life to Date

Project Title	Total Budget	Actual	Balance Over/(Under)
*Doyle Drive Replacement	80,000	80,000	-
East Contra Costa BART Extension	111,500	111,003	(497)
Transbay Terminal/Downtown Extension: Phase 1	150,000	150,000	(0)
Tri-Valley Transit Access Improve. To BART	95,000	27,855	(67,145)
*Regional Express Lane Network	2,800	2,800	-
*Fairfield/Vacaville Train Station	9,000	9,000	-
I80/680 Interchange	100,000	99,999	(1)
VTA Mission/Warren/Truck Rail Facility	6,500	5,811	(689)
*BART to Warm Spring Extension	5,000	5,000	-
Total	\$570,000	\$501,618	(68,382)

Note: AB 1171 is a discretionary funding source passed by the Legislature and signed by the Governor in October 2001. AB 1171 (Dutra) extends the \$1 seismic surcharge on the seven state-owned Bay Area toll bridges for up to 30 years to finance retrofit

AB 1171 Program Budget \$570,000
Approved Projects \$546,593
AB 1171 Program Balance \$23,407

Asterisks projects are completed

Regional Measure 2 Project Budget

As of September 2022 (\$000) - Life to Date

Program	Project Title	Total Budget	Actual	Balance Over/(Under)
1	BART/MUNI Direct Connection at Embarcadero & Civic Center Stations	\$3,000	533	(\$2,467)
*2	SF MUNI Metro 3rd Street LRT Extension	30,000	30,000	-
*3	MUNI Historic Streetcar Expansion (E-Line)	10,000	10,000	-
4	Dumbarton Commuter Rail Service i,iv,xvi	8,932	8,932	-
5	Vallejo Ferry Intermodal Station v, xvi	26,000	25,484	(516)
*6	Solano County Express Bus Intermodal Facilities ^{vi}	12,251	12,251	-
*8	I-80 EB HOV Lane Extension from Route 4 to Carquinez Bridge	37,175	37,175	-
9	Richmond Parkway Park & Ride vii	3,850	1,509	(2,341)
10	SMART Extension to Larkspur ii,vii	56,500	56,500	-
11	Greenbrae Interchange Improvement ii,viii	43,500	45,627	2,127

Page 8 of 17 Program	Project Title	Total Budget	Actual	Balance Over/(Under)
12	Direct HOV lane connector from I-680 to the Pleasant Hill BART ix	20,425	20,107	(318)
13	Rail Extension to East Contra Costa/E-BART	96,000	95,792	(208)
*14	Capitol Corridor Improvements in Interstate-80/Interstate 680 Corridor vi,x	35,950	35,950	•
*15	Central Contra Costa Bay Area Rapid Transit (BART) Crossover	25,000	25,000	-
*16	Benicia-Martinez Bridge: New Span	50,000	50,000	-
17	Remaining Regional Express Bus North - Competitive Program Projects v,x	18,798	18,798	-
18	Clipper	35,000	33,995	(1,005)
19	Real-time Transit Information	20,000	19,612	(388)
20	Safe Routes to Transit	22,500	21,903	(597.00)
*21	BART Tube Seismic Retrofit	33,801	33,801	
22	Transbay Terminal/Downtown Extension	150,000	149,995	(5)
*23	Oakland Airport Connector	115,199	115,199	-
24	AC Transit Enhanced Bus - Phase 1 (International Blvd/Telegraph Ave. Corridor) vii	77,760	77,712	(48)

Page 9 of 17 Program	Project Title	Total Budget	Actual	Balance Over/(Under)
*25	Commute Ferry Service for Alameda/Oakland/Harbor Bay	12,000	12,000	-
26	Commute Ferry Service for Berkeley/Albany	12,000	12,000	-
*27	Commute Ferry Service for South San Francisco	12,000	11,998	(2)
28	Water Transit Facility Imps., Spare Vessels and Environmental Review	48,000	48,000	
29	Regional Express Bus South - Remaining Projects iv,vii,xi,xvi	55,158	38,848	(16,310)
30	I-880 North Safety Improvements xi,xvi	12,300	12,299	(1)
31	BART Warm Springs Extension i	186,000	182,608	(3,392)
32	I-580 (Tri Valley) Rapid Transit Corridor Improvements	65,000	52,621	(12,379)
33	Regional Rail Master Plan xvii	6,062	6,062	-
34	Integrated Fare Structure Program	1,500	1,447	(53)
35	Transit Commute Benefits Promotion xvii	5,438	3,530	(1,908)
*36	Caldecott Tunnel Improvements ix	45,075	45,074	(1)
37	BART's Fixed Guideway Rehab	64,000	64,000	-

Page 10 of 17

Program	Project Title	Total Budget	Actual	Balance Over/(Under)
38	Regional Express Lane Network iii	4,825	349	(4,476)
39	Modifications in I-80 and San Pablo iii	8,000	8,000	-
*40	Caltrain Electrification viii,xii	20,000	19,991	(9)
	Total	\$1,589,000	\$1,544,482	(44,518)

ⁱ Allocated \$91 million from the Dumbarton Commuter Rail Service to the BART to Warm Springs Extension Project per Reso #3801 dated 1/28/09.

ⁱⁱ Allocated \$1.5 million from the SMART Project to Greenbrae Interchange Improvement Project per Resolution #3801 dated 9/28/11.

iii Allocated \$4.5 million to Regional Express Lane and \$7.4 million to the Modifications in I-80 from the I-80 EB HOV Lane Extension per Resolution #3801 dated 4/24/13.

Res#3801 - Da	te 5/28/14	
Amount (\$000)	<u>From</u>	<u>To</u>
iv \$14,843	Program 4: Dumbarton Commuter Rail Service program	Program 29: Reginal Express Bus South program
v \$2,000	Program 5: Vallejo Ferry Intermodal Station program	Program 17: Regional Express Bus North program
^{vi} \$7,749	Program 6: Solano County Express Bus program	Program 14: I-80/I-680 Capital Corridor Improvements program
^{vii} \$12,760	Program 9: Richmond Parkway Park & Ride \$12.15 million & Program 29: Regional Express Bus North program \$610 thousands.	Program 24: AC Transit Enhanced Bus program
viii \$20,000	Program 11: Greenbrae Interchange Improvement program	Program 10: SMART Extension to Larkspur
ix \$5,425	Program 36: Caldecott Tunnel Improvements program	Program 12: I-680 Direct HOV Lane Connector to Pleasant Hill BART program
^x \$3,202	Program 17: Regional Express Bus North program	Program 14: I-80/I-680 Capital Coridor Improvements program
^{xi} \$2,300	Program 29: Regional Express Bus South program	Program 30: I-880 North Safety Improvements program
^{xii} \$20,000	Program 4: Dumbarton Commuter Rail Service program	Program 40: Caltrain Electrification program

xiii Increasing funding by \$13 million to the Clipper Project (18) per Res #3801 dated 12/21/16.

xv Increasing funding by \$40 million to the Bart's Fixed Guideway Rehab Project (37) per Resolution #3801 dated 12/21/16.

Res#3801 - Date 12/16/2020			
^{xvi} \$225	Program 4: Dumbarton Commuter Rail Service program	Program 29: Regional Express Bus South program	
xvii \$438	Program 33: Regional Rail Master Plan xvii	Program 35: Transit Commute Benefits Promotion xvii	

Asterisk projects are completed

xiv Increasing funding by \$21 million to the Regional Express Bus South Project (29) per Resolution #3801 dated 12/21/16.

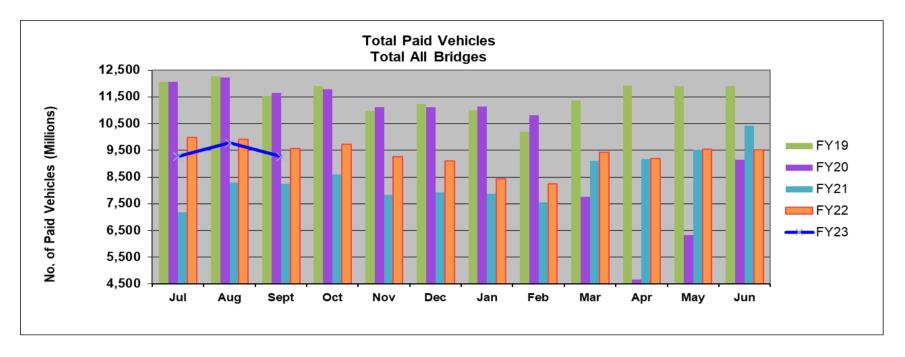
Rehab Project Budget As of September 2022 (\$000) - Life to Date

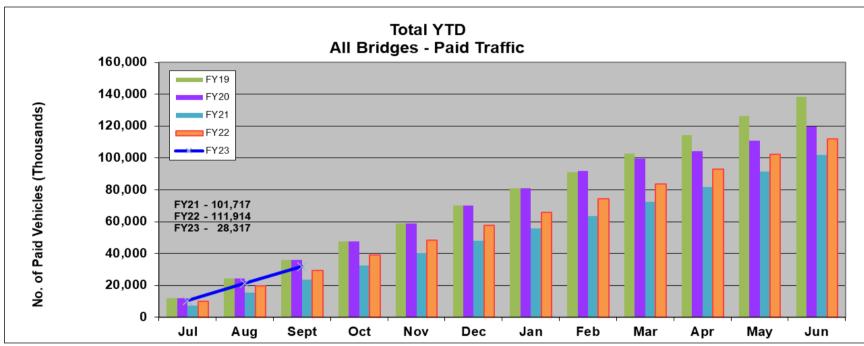
6812 Benicia-Martinez Bridge Rehab 6,303 3,935 (2,368) 6813 Carquinez Bridge Rehab 42,876 40,243 (2,636) 6814 Richmond-San Rafel Bridge Rehab 138,468 106,775 (2,163) 6825 San Francisco-Oakland Bay Bridge Rehab 283,302 236,327 (46,975) 6826 San Matco-Hayward Bridge Rehab 169,990 159,990 - 6828 All Bridges Rehab 169,990 159,990 - 6829 Caltrans Reserve 103 4 (99) 8030 Completed/Defunded/Transferred Projects 117,138 116,66 (512 8033 Minor Toll Plaza Rehab Projects 4,580 2,680 (1,900 8210 New Benicia Bridge* 695 695 695 - 815 Site Mitgation & Landscaping** 5,539 5,539 - 117 8615 I-880/SR-92 Landscaping*** 5,539 5,539 - 117 8612 Jimine Bridge Rehab Projects 2,96 179	Program #	Program	Total Budget	Total Expenses	Balance Over/(Under)
6813 Carquiner Bridge Rehab 42.876 40.243 (2,633) 6824 Richmond-San Rafel Bridge Rehab 138.468 106,775 (31,693) 6825 San Francisco-Oakland Bay Bridge Rehab 283,302 236,327 (46,975) 6826 San Matto-Hayward Bridge Rehab 149,504 120,144 (29,360) 6828 All Bridges Rehab 169,990 169,990 69.98 6829 Caltrans Reserve 103 4 (99) 8030 Completed/Defunded/Transferred Projects 117,138 116,626 (512,800) 8033 Minor Toll Plaza Rehab Projects 4,580 2,680 (1,900) 8210 New Benicia Bridge * 695 695 -5 8315 Sitc Mitigation & Landscaping** 5,539 5,539 5,539 -5 8615 I-880/SR-92 Landscaping** 5,539 5,539 5,539 -5 8629 Minor Bridge Rehab Projects 296 179 (117 70 Tal. CALTRAN SCHAB BUDGET 94,295 888,39 11,590	6811	Antioch Bridge Rehab	70	-	(70)
6814 Richmond-San Rafel Bridge Rehab 138,468 106,775 (31,693) 6825 San Francisco-Oukland Bay Bridge Rehab 23,302 236,327 (46,975) 6826 San Mateo-Hayward Bridge Rehab 149,504 120,144 (29,360) 6828 All Bridges Rehab 169,990 169,990 169,990 169,990 6829 Caltrans Reserve 103 4 (99) 8030 Completed/Defunded/Transferred Projects 117,138 116,626 (512) 8033 Minor Toll Plaza Rehab Projects 4,580 2,680 (1,900) 8210 New Benicia Bridge* 695 695 5-81 8315 Site Mitigation & Landscaping** 5,539 5,539 - 8615 L-880/SR-92 Landscaping** 5,539 5,539 - 8619 Minor Bridge Rehab Projects 296 179 (117 8619 Minor Bridge Rehab Projects 296 179 (117 8610 All Electronic Tolling 19,633 2,689 (16,894 <td>6812</td> <td>Benicia-Martinez Bridge Rehab</td> <td>6,303</td> <td>3,935</td> <td>(2,368)</td>	6812	Benicia-Martinez Bridge Rehab	6,303	3,935	(2,368)
6825 San Francisco-Oakland Bøy Bridge Rehab 283,302 236,327 (46,975) 6826 San Matco-Hayward Bridge Rehab 149,504 120,144 (29,360) 6828 All Bridges Rehab 169,990 169,990 -690 6829 Caltrans Reserve 103 4 (99) 6829 Caltrans Reserve 103 4 (99) 8030 Completed/Defunded/Transferred Projects 117,138 116,626 (512) 8033 Minor Toll Plaza Rehab Projects 4,580 2,680 (1,900) 8210 New Benicia Bridge * 695 695 695 8210 New Benicia Bridge * 695 695 - 8151 St800 2,809 15,39 5,539 - 8615 I-\$880/SR-92 Landscaping** 5,539 5,539 - (117 8615 I-\$840/SR-92 Landscaping** 19,563 2,669 118 (117 8012 All Electronic Tolling 19,563 2,669 118,94	6813	Carquinez Bridge Rehab	42,876	40,243	(2,633)
6826 San Matoc-Hayward Bridge Rehab 149,504 120,144 (29,360) 6828 All Bridges Rehab 169,990 169,990 - 6829 Caltrans Reserve 103 4 (99) 8030 Completed/Defunded/Transferred Projects 117,138 116,626 (512) 8033 Minor Toll Plaza Rehab Projects 4,580 2,680 (1,900) 8210 New Benicia Bridge* 695 695 695 695 8315 Site Mitigation & Landscaping** 5,539 1,79 (117 TOTAL CALTRANS REHAB BUDGET 924,295 808,389 (115,966 600 600 600 600 600 600 600 600 600 600	6814	Richmond-San Rafel Bridge Rehab	138,468	106,775	(31,693)
6828 All Bridges Rehab 169,990 169,990 6829 Caltrans Reserve 103 4 (99) 6829 Caltrans Reserve 103 4 (99) 8030 Completed/Defunded/Transferred Projects 117,138 116,626 (512) 8033 Minor Toll Plaza Rehab Projects 4,580 2,680 (1,900) 8210 New Benicia Bridge * 695 695 695 695 815 Site Mitigation & Landscaping 154 83 (71) 8615 1-880/SR-92 Landscaping** 5,539 5,539 5,539 - 8629 Minor Bridge Rehab Projects 296 179 (117) TOTAL CALTRANS REHAB BUDGET 924,295 808,389 (115,906) 8012 All Electronic Tolling 19,563 2,669 (16,894) 8528 Bay Lights Maintenance 1,770 1,407 (363) 8530 Drainage Studies for the Bridge 600 600 6- 8531* Benicia New Toll Plaza ORT	6825	San Francisco-Oakland Bay Bridge Rehab	283,302	236,327	(46,975)
6829 Caltrans Reserve 103 4 (99) 8030 Completed/Defunded/Transferred Projects 117,138 116,626 (512) 8033 Minor Toll Plaza Rehab Projects 4,580 2,680 (1,900) 8210 New Benicia Bridge * 695 695 - 8315 Site Mitigation & Landscaping** 5,539 5,539 - 8615 I-880/SR-92 Landscaping** 5,539 5,539 - 8629 Minor Bridge Rehab Projects 296 179 (117) TOTAL CALTRANS REHAB BUGET 924,295 808,389 (115,906) 8012 All Electronic Tolling 19,563 2,669 (16,894) 8528 Bay Lights Maintenance 1,770 1,407 (363) 8530 Drainage Studies for the Bridge 600 600 - 8531* Benicia New Toll Plaza ORT 41,53 4,153 - 8539 SFOBB Eyebar Repair Review 2,914 2,660 (254) 8540 Regional Transportation Sea Level Ris	6826	San Mateo-Hayward Bridge Rehab	149,504	120,144	(29,360)
8030 Completed/Defunded/Transferred Projects 117,138 116,626 (512,8033) 8033 Minor Toll Plaza Rehab Projects 4,580 2,680 (1,900) 8210 New Benicia Bridge * 695 695 695 8315 Site Mitigation & Landscaping 154 83 (71) 8615 1-880/SR-92 Landscaping** 5,539 5,539 5,539 1,760 8615 1-880/SR-92 Landscaping** 5,539 5,539 5,539 1,760 Minor Bridge Rehab Projects 296 179 (117 TOTAL CALTRANS REHAB BUDGET 924,295 808,389 (115,906) 8528 Bay Lights Maintenance 1,770 1,407 (363) 8531* Benicia New Toll Plaza ORT 4,153 4,153 -153 8531* Benicia New Toll Plaza ORT 4,153 4,153 -153 8540 Regional Transportation Sea Level Rise Asset 2,000 548 (1,452) 8594 SFOBB West Span Pathway PSR 12,300 11,914 (366)	6828	All Bridges Rehab	169,990	169,990	-
8033 Minor Toll Plaza Rehab Projects	6829	Caltrans Reserve	103	4	(99)
8210 New Benicia Bridge * 695 695 8315 Site Mitigation & Landscaping 154 83 (71) 8615 I-880/SR-92 Landscaping** 5,539 5,539 - 8629 Minor Bridge Rehab Projects 296 179 (117) TOTAL CALTRANS REHAB BUDGET 294,295 808,389 (11,590) 8012 All Electronic Tolling 19,563 2,669 (16,894) 8528 Bay Lights Maintenance 1,770 1,407 (363) 8530 Drainage Studies for the Bridge 600 600 - 8531* Benicia New Toll Plaza ORT 4,153 4,153 - 8539 SFOBB Eychar Repair Review 2,914 2,660 (254) 8540 Regional Transportation Sea Level Rise Asset 2,000 548 (1,452) 8594 SFOBB West Span Pathway PSR 12,300 11,914 (366) 862** Hybrid/ETC Lane Modifications 874 874 874 8602** Hybrid/ETC Lane Modifications	8030	Completed/Defunded/Transferred Projects	117,138	116,626	(512)
8315 Site Mitigation & Landscaping 154 83 (71) 8615 1-880/SR-92 Landscaping** 5,539 5,539 5,539 - 8629 Minor Bridge Rehab Projects 296 179 (117) TOTAL CALTRANS REHAB BUDGET 924,295 808,389 (115,906) 8012 All Electronic Tolling 19,563 2,669 (16,894) 8528 Bay Lights Maintenance 1,770 1,407 (363) 8530 Drainage Studies for the Bridge 600 600 - 8531* Benicia New Toll Plaza ORT 4,153 4,153 - 8540 Regional Transportation Sea Level Rise Asset 2,000 548 (1,452) 8594 SPOBB West Span Pathway PSR 12,300 11,914 (386) 8602** Hybrid/ETC Lane Modifications 874 874 874 - 8900 2003 CSC Procurement 12,358 11,046 (1,312) 8901 ETC Transponder Procurement 117,900 96,882 (21,318) <td>8033</td> <td>Minor Toll Plaza Rehab Projects</td> <td>4,580</td> <td>2,680</td> <td>(1,900)</td>	8033	Minor Toll Plaza Rehab Projects	4,580	2,680	(1,900)
8615 I-880/SR-92 Landscaping** 5,539 5,539 - 8629 Minor Bridge Rehab Projects 296 179 (117) TOTAL CALTRANS REHAB BUDGET 924,295 808,389 (115,906) 8012 All Electronic Tolling 19,563 2,669 (16,894) 8528 Bay Lights Maintenance 1,770 1,407 (363) 8530 Drainage Studies for the Bridge 600 600 600 8531* Benicia New Toll Plaza ORT 4,153 4,153 4,153 - 8539 SFOBB Eyebar Repair Review 2,914 2,660 (254) 8540 Regional Transportation Sea Level Rise Asset 2,000 548 (1,452) 8594 SFOBB West Span Pathway PSR 12,300 11,914 (386) 8602* Hybrid/ETC Lane Modifications 874 874 874 8631* Procure New Callboxes 2,344 2,344 - 8900 2003 CSC Procurement 117,900 96,582 (21,318) 8901	8210	New Benicia Bridge *	695	695	-
Minor Bridge Rehab Projects 296 179 (117)	8315	Site Mitigation & Landscaping	154	83	(71)
TOTAL CALTRANS REHAB BUDGET 924,295 808,389 (115,906)	8615	I-880/SR-92 Landscaping**	5,539	5,539	-
8012 All Electronic Tolling 19,563 2,669 (16,894) 8528 Bay Lights Maintenance 1,770 1,407 (363) 8530 Drainage Studies for the Bridge 600 600	8629	Minor Bridge Rehab Projects	296	179	(117)
8528 Bay Lights Maintenance 1,770 1,407 (363) 8530 Drainage Studies for the Bridge 600 600 - 8531* Benicia New Toll Plaza ORT 4,153 4,153 - 8539 SFOBB Eyebar Repair Review 2,914 2,660 (254) 8540 Regional Transportation Sea Level Rise Asset 2,000 548 (1,452) 8594 SFOBB West Span Pathway PSR 12,300 11,914 (386) 8602* Hybrid/ETC Lane Modifications 874 874 - 8601* Procure New Callboxes 2,344 2,344 - 8900 2003 CSC Procurement 12,358 11,046 (1,312) 8901 ETC Transponder Procurement 117,900 96,582 (21,318) 8902 2012 CSC Procurement 24,650 23,560 (1,990) 8903 ATCAS Lane Host Upgrades 37,645 36,348 (1,297) 8904 Fastrak Sign & Sign Structure Improvements 29,510 29,348 (162) <td< td=""><td></td><td>TOTAL CALTRANS REHAB BUDGET</td><td>924,295</td><td>808,389</td><td>(115,906)</td></td<>		TOTAL CALTRANS REHAB BUDGET	924,295	808,389	(115,906)
8530 Drainage Studies for the Bridge 600 600 8531** Benicia New Toll Plaza ORT 4,153 4,153 - 8539 SFOBB Eyebar Repair Review 2,914 2,660 (254) 8540 Regional Transportation Sea Level Rise Asset 2,000 548 (1,452) 8594 SFOBB West Span Pathway PSR 12,300 11,914 (386) 8602** Hybrid/ETC Lane Modifications 874 874 - 8631** Procure New Callboxes 2,344 2,344 - 8900 2003 CSC Procurement 117,900 96,582 (21,318) 8901 ETC Transponder Procurement 117,900 96,582 (21,318) 8902 2012 CSC Procurement 24,650 23,560 (1,909) 8903 ATCAS Lane Host Upgrades 37,645 36,348 (1,297) 8904 Fastrak Sign & Sign Structure Improvements 29,354 19,614 (9,740) 8905 Misc. Bridge Improvements 29,354 19,614 (9,740) 8906	8012	All Electronic Tolling	19,563	2,669	(16,894)
8531* Benicia New Toll Plaza ORT 4,153 4,153	8528	Bay Lights Maintenance	1,770	1,407	(363)
8539 SFOBB Eyebar Repair Review 2,914 2,660 (254) 8540 Regional Transportation Sea Level Rise Asset 2,000 548 (1,452) 8594 SFOBB West Span Pathway PSR 12,300 11,914 (386) 8602* Hybrid/ETC Lanc Modifications 874 874 8631* Procure New Callboxes 2,344 2,344 8900 2003 CSC Procurement 12,358 11,046 (1,312) 8901 ETC Transponder Procurement 117,900 96,582 (21,318) 8902 2012 CSC Procurement 24,650 23,560 (1,090) 8903 ATCAS Lane Host Upgrades 37,645 36,348 (1,292) 8904 Fastrak Sign & Sign Structure Improvements 29,510 29,348 (1,62) 8905 Misc. Bridge Improvements 29,354 19,614 (9,740) 8907 Toll Plaza Capital Improvements 33,333 30,137 (3,196) 8908 Enterprise Computing HW/SW 5,435 3,926 (1,509)	8530	Drainage Studies for the Bridge	600	600	-
8540 Regional Transportation Sea Level Rise Asset 2,000 548 (1,452) 8594 SFOBB West Span Pathway PSR 12,300 11,914 (386) 8602* Hybrid/ETC Lane Modifications 874 874 - 8631* Procure New Callboxes 2,344 2,344 - 8900 2003 CSC Procurement 12,358 11,046 (1,312) 8901 ETC Transponder Procurement 117,900 96,582 (21,318) 8902 2012 CSC Procurement 24,650 23,560 (1,900) 8903 ATCAS Lane Host Upgrades 37,645 36,348 (1,297) 8904 Fastrak Sign & Sign Structure Improvements 29,354 19,614 (9,740) 8905 Misc. Bridge Improvements 29,354 19,614 (9,740) 8907 Toll Plaza Capital Improvements 33,333 30,137 (3,196) 8908 Enterprise Computing HW/SW 5,435 3,926 (1,509) 8909 Gateway Park Planning 18,575 17,458 (1,117) <	8531*	Benicia New Toll Plaza ORT	4,153	4,153	-
8594 SFOBB West Span Pathway PSR 12,300 11,914 (386) 8602* Hybrid/ETC Lane Modifications 874 874	8539	SFOBB Eyebar Repair Review	2,914	2,660	(254)
8602* Hybrid/ETC Lane Modifications 874 874 8631* Procure New Callboxes 2,344 2,344 - 8900 2003 CSC Procurement 12,358 11,046 (1,312) 8901 ETC Transponder Procurement 117,900 96,582 (21,318) 8902 2012 CSC Procurement 24,650 23,560 (1,090) 8903 ATCAS Lane Host Upgrades 37,645 36,348 (1,297) 8904 Fastrak Sign & Sign Structure Improvements 29,510 29,348 (162) 8905 Misc. Bridge Improvements 29,354 19,614 (9,740) 8907 Toll Plaza Capital Improvements 33,333 30,137 (3,196) 8908 Enterprise Computing HW/SW 5,435 3,926 (1,509) 8909 Gateway Park Planning 18,575 17,458 (1,117) 8912* ETC Transponder Tag Swap 1,936 1,929 (7) 8913 SFOBB Administration Building 25,319 25,220 (99) 8914*	8540	Regional Transportation Sea Level Rise Asset	2,000	548	(1,452)
8631* Procure New Callboxes 2,344 2,344 - 8900 2003 CSC Procurement 12,358 11,046 (1,312) 8901 ETC Transponder Procurement 117,900 96,582 (21,318) 8902 2012 CSC Procurement 24,650 23,560 (1,090) 8903 ATCAS Lane Host Upgrades 37,645 36,348 (1,297) 8904 Fastrak Sign & Sign Structure Improvements 29,510 29,348 (162) 8905 Misc. Bridge Improvements 29,354 19,614 (9,740) 8907 Toll Plaza Capital Improvements 33,333 30,137 (3,196) 8908 Enterprise Computing HW/SW 5,435 3,926 (1,509) 8909 Gateway Park Planning 18,575 17,458 (1,117) 8912* ETC Transponder Tag Swap 1,936 1,929 (7 8913 SFOBB Administration Building 25,319 25,220 (99) 8914* Violation Enforcement System Upgrade 7,842 7,841 (1 <t< td=""><td>8594</td><td>SFOBB West Span Pathway PSR</td><td>12,300</td><td>11,914</td><td>(386)</td></t<>	8594	SFOBB West Span Pathway PSR	12,300	11,914	(386)
8900 2003 CSC Procurement 12,358 11,046 (1,312) 8901 ETC Transponder Procurement 117,900 96,582 (21,318) 8902 2012 CSC Procurement 24,650 23,560 (1,090) 8903 ATCAS Lane Host Upgrades 37,645 36,348 (1,297) 8904 Fastrak Sign & Sign Structure Improvements 29,510 29,348 (162) 8905 Misc. Bridge Improvements 29,354 19,614 (9,740) 8907 Toll Plaza Capital Improvements 33,333 30,137 (3,196) 8908 Enterprise Computing HW/SW 5,435 3,926 (1,509) 8909 Gateway Park Planning 18,575 17,458 (1,117) 8912* ETC Transponder Tag Swap 1,936 1,929 (7) 8913 SFOBB Administration Building 25,319 25,220 (99) 8914* Violation Enforcement System Upgrade 7,842 7,841 (1) 8916* Bay Crossing Study 540 540 5	8602*	Hybrid/ETC Lane Modifications	874	874	-
8901 ETC Transponder Procurement 117,900 96,582 (21,318) 8902 2012 CSC Procurement 24,650 23,560 (1,090) 8903 ATCAS Lane Host Upgrades 37,645 36,348 (1,297) 8904 Fastrak Sign & Sign Structure Improvements 29,510 29,348 (162) 8905 Misc. Bridge Improvements 29,354 19,614 (9,740) 8907 Toll Plaza Capital Improvements 33,333 30,137 (3,196) 8908 Enterprise Computing HW/SW 5,435 3,926 (1,509) 8909 Gateway Park Planning 18,575 17,458 (1,117) 8912* ETC Transponder Tag Swap 1,936 1,929 (7) 8913 SFOBB Administration Building 25,319 25,220 (99) 8914* Violation Enforcement System Upgrade 7,842 7,841 (1) 8916* Bay Crossing Study 540 540 540 8917 IT Security Procedures & Policies 3,200 969 (2,231)	8631*	Procure New Callboxes	2,344	2,344	-
8902 2012 CSC Procurement 24,650 23,560 (1,090) 8903 ATCAS Lane Host Upgrades 37,645 36,348 (1,297) 8904 Fastrak Sign & Sign Structure Improvements 29,510 29,348 (162) 8905 Misc. Bridge Improvements 29,354 19,614 (9,740) 8907 Toll Plaza Capital Improvements 33,333 30,137 (3,196) 8908 Enterprise Computing HW/SW 5,435 3,926 (1,509) 8909 Gateway Park Planning 18,575 17,458 (1,117) 8912* ETC Transponder Tag Swap 1,936 1,929 (7) 8913 SFOBB Administration Building 25,319 25,220 (99) 8914* Violation Enforcement System Upgrade 7,842 7,841 (1) 8916* Bay Crossing Study 540 540 - 8917 IT Security Procedures & Policies 3,200 969 (2,231) 8918 Maintenance Complex 531 495 (36)	8900	2003 CSC Procurement	12,358	11,046	(1,312)
8903 ATCAS Lane Host Upgrades 37,645 36,348 (1,297) 8904 Fastrak Sign & Sign Structure Improvements 29,510 29,348 (162) 8905 Misc. Bridge Improvements 29,354 19,614 (9,740) 8907 Toll Plaza Capital Improvements 33,333 30,137 (3,196) 8908 Enterprise Computing HW/SW 5,435 3,926 (1,509) 8909 Gateway Park Planning 18,575 17,458 (1,117) 8912* ETC Transponder Tag Swap 1,936 1,929 (7) 8913 SFOBB Administration Building 25,319 25,220 (99) 8914* Violation Enforcement System Upgrade 7,842 7,841 (1) 8916* Bay Crossing Study 540 540 - 8917 IT Security Procedures & Policies 3,200 969 (2,231) 8918 Maintenance Complex 531 495 (36) 8920 Plaza and Canopy Improvements 9,263 8,548 (715)	8901	ETC Transponder Procurement	117,900	96,582	(21,318)
8904 Fastrak Sign & Sign Structure Improvements 29,510 29,348 (162) 8905 Misc. Bridge Improvements 29,354 19,614 (9,740) 8907 Toll Plaza Capital Improvements 33,333 30,137 (3,196) 8908 Enterprise Computing HW/SW 5,435 3,926 (1,509) 8909 Gateway Park Planning 18,575 17,458 (1,117) 8912* ETC Transponder Tag Swap 1,936 1,929 (7) 8913 SFOBB Administration Building 25,319 25,220 (99) 8914* Violation Enforcement System Upgrade 7,842 7,841 (1) 8916* Bay Crossing Study 540 540 - 8917 IT Security Procedures & Policies 3,200 969 (2,231) 8918 Maintenance Complex 531 495 (36) 8920 Plaza and Canopy Improvements 9,263 8,548 (715) 8921 SFOBB Lane 17 & 18 Lane Reconfiguration 1,775 1,882 107 <tr< td=""><td></td><td>2012 CSC Procurement</td><td>24,650</td><td>23,560</td><td>(1,090)</td></tr<>		2012 CSC Procurement	24,650	23,560	(1,090)
8905 Misc. Bridge Improvements 29,354 19,614 (9,740) 8907 Toll Plaza Capital Improvements 33,333 30,137 (3,196) 8908 Enterprise Computing HW/SW 5,435 3,926 (1,509) 8909 Gateway Park Planning 18,575 17,458 (1,117) 8912* ETC Transponder Tag Swap 1,936 1,929 (7) 8913 SFOBB Administration Building 25,319 25,220 (99) 8914* Violation Enforcement System Upgrade 7,842 7,841 (1) 8916* Bay Crossing Study 540 540 - 8917 IT Security Procedures & Policies 3,200 969 (2,231) 8918 Maintenance Complex 531 495 (36) 8920 Plaza and Canopy Improvements 9,263 8,548 (715) 8921 SFOBB Lane 17 & 18 Lane Reconfiguration 1,775 1,882 107 8922 Metering Lights Replacement 18,000 15,161 (2,839) <td< td=""><td>8903</td><td>ATCAS Lane Host Upgrades</td><td>37,645</td><td>36,348</td><td>(1,297)</td></td<>	8903	ATCAS Lane Host Upgrades	37,645	36,348	(1,297)
8907 Toll Plaza Capital Improvements 33,333 30,137 (3,196) 8908 Enterprise Computing HW/SW 5,435 3,926 (1,509) 8909 Gateway Park Planning 18,575 17,458 (1,117) 8912* ETC Transponder Tag Swap 1,936 1,929 (7) 8913 SFOBB Administration Building 25,319 25,220 (99) 8914* Violation Enforcement System Upgrade 7,842 7,841 (1) 8916* Bay Crossing Study 540 540 - 8917 IT Security Procedures & Policies 3,200 969 (2,231) 8918 Maintenance Complex 531 495 (36) 8920 Plaza and Canopy Improvements 9,263 8,548 (715) 8921 SFOBB Lane 17 & 18 Lane Reconfiguration 1,775 1,882 107 8922 Metering Lights Replacement 18,000 15,161 (2,839) 8924 Antioch Bridge Approach 50,000 49,082 (918) 892	8904	The state of the s	29,510	29,348	(162)
8908 Enterprise Computing HW/SW 5,435 3,926 (1,509) 8909 Gateway Park Planning 18,575 17,458 (1,117) 8912* ETC Transponder Tag Swap 1,936 1,929 (7) 8913 SFOBB Administration Building 25,319 25,220 (99) 8914* Violation Enforcement System Upgrade 7,842 7,841 (1) 8916* Bay Crossing Study 540 540 - 8917 IT Security Procedures & Policies 3,200 969 (2,231) 8918 Maintenance Complex 531 495 (36) 8920 Plaza and Canopy Improvements 9,263 8,548 (715) 8921 SFOBB Lane 17 & 18 Lane Reconfiguration 1,775 1,882 107 8922 Metering Lights Replacement 18,000 15,161 (2,839) 8923 Bridge Records Recordation and Storage 500 55 (445) 8924 Antioch Bridge Approach 50,000 49,082 (918) 8926<	8905	Misc. Bridge Improvements	29,354	19,614	(9,740)
8909 Gateway Park Planning 18,575 17,458 (1,117) 8912* ETC Transponder Tag Swap 1,936 1,929 (7) 8913 SFOBB Administration Building 25,319 25,220 (99) 8914* Violation Enforcement System Upgrade 7,842 7,841 (1) 8916* Bay Crossing Study 540 540 - 8917 IT Security Procedures & Policies 3,200 969 (2,231) 8918 Maintenance Complex 531 495 (36) 8920 Plaza and Canopy Improvements 9,263 8,548 (715) 8921 SFOBB Lane 17 & 18 Lane Reconfiguration 1,775 1,882 107 8922 Metering Lights Replacement 18,000 15,161 (2,839) 8923 Bridge Records Recordation and Storage 500 55 (445) 8924 Antioch Bridge Approach 50,000 49,082 (918) 8926 Bridge Modeling & Investigations 5,151 893 (4,258) 8	8907	Toll Plaza Capital Improvements	33,333	30,137	(3,196)
8912* ETC Transponder Tag Swap 1,936 1,929 (7) 8913 SFOBB Administration Building 25,319 25,220 (99) 8914* Violation Enforcement System Upgrade 7,842 7,841 (1) 8916* Bay Crossing Study 540 540 - 8917 IT Security Procedures & Policies 3,200 969 (2,231) 8918 Maintenance Complex 531 495 (36) 8920 Plaza and Canopy Improvements 9,263 8,548 (715) 8921 SFOBB Lane 17 & 18 Lane Reconfiguration 1,775 1,882 107 8922 Metering Lights Replacement 18,000 15,161 (2,839) 8923 Bridge Records Recordation and Storage 500 55 (445) 8924 Antioch Bridge Approach 50,000 49,082 (918) 8926 Bridge Modeling & Investigations 5,151 893 (4,258) 8928 BATA Program Contingency 21,869 300 (21,569)	8908	Enterprise Computing HW/SW	5,435	3,926	(1,509)
8913 SFOBB Administration Building 25,319 25,220 (99) 8914* Violation Enforcement System Upgrade 7,842 7,841 (1) 8916* Bay Crossing Study 540 540 - 8917 IT Security Procedures & Policies 3,200 969 (2,231) 8918 Maintenance Complex 531 495 (36) 8920 Plaza and Canopy Improvements 9,263 8,548 (715) 8921 SFOBB Lane 17 & 18 Lane Reconfiguration 1,775 1,882 107 8922 Metering Lights Replacement 18,000 15,161 (2,839) 8923 Bridge Records Recordation and Storage 500 55 (445) 8924 Antioch Bridge Approach 50,000 49,082 (918) 8926 Bridge Modeling & Investigations 5,151 893 (4,258) 8928 BATA Program Contingency 21,869 300 (21,569) 8930 Richmond-San Rafel Bridge Rehab 87,378 85,066 (2,312)	8909	Gateway Park Planning	18,575	17,458	(1,117)
8914* Violation Enforcement System Upgrade 7,842 7,841 (1) 8916* Bay Crossing Study 540 540 - 8917 IT Security Procedures & Policies 3,200 969 (2,231) 8918 Maintenance Complex 531 495 (36) 8920 Plaza and Canopy Improvements 9,263 8,548 (715) 8921 SFOBB Lane 17 & 18 Lane Reconfiguration 1,775 1,882 107 8922 Metering Lights Replacement 18,000 15,161 (2,839) 8923 Bridge Records Recordation and Storage 500 55 (445) 8924 Antioch Bridge Approach 50,000 49,082 (918) 8926 Bridge Modeling & Investigations 5,151 893 (4,258) 8928 BATA Program Contingency 21,869 300 (21,569) 8930 Richmond-San Rafel Bridge Rehab 87,378 85,066 (2,312)	8912*		1,936	1,929	(7)
8916* Bay Crossing Study 540 540 8917 IT Security Procedures & Policies 3,200 969 (2,231) 8918 Maintenance Complex 531 495 (36) 8920 Plaza and Canopy Improvements 9,263 8,548 (715) 8921 SFOBB Lane 17 & 18 Lane Reconfiguration 1,775 1,882 107 8922 Metering Lights Replacement 18,000 15,161 (2,839) 8923 Bridge Records Recordation and Storage 500 55 (445) 8924 Antioch Bridge Approach 50,000 49,082 (918) 8926 Bridge Modeling & Investigations 5,151 893 (4,258) 8928 BATA Program Contingency 21,869 300 (21,569) 8930 Richmond-San Rafel Bridge Rehab 87,378 85,066 (2,312)	8913	SFOBB Administration Building	25,319	25,220	(99)
8917 IT Security Procedures & Policies 3,200 969 (2,231) 8918 Maintenance Complex 531 495 (36) 8920 Plaza and Canopy Improvements 9,263 8,548 (715) 8921 SFOBB Lane 17 & 18 Lane Reconfiguration 1,775 1,882 107 8922 Metering Lights Replacement 18,000 15,161 (2,839) 8923 Bridge Records Recordation and Storage 500 55 (445) 8924 Antioch Bridge Approach 50,000 49,082 (918) 8926 Bridge Modeling & Investigations 5,151 893 (4,258) 8928 BATA Program Contingency 21,869 300 (21,569) 8930 Richmond-San Rafel Bridge Rehab 87,378 85,066 (2,312)	8914*	<u> </u>	7,842	7,841	(1)
8918 Maintenance Complex 531 495 (36) 8920 Plaza and Canopy Improvements 9,263 8,548 (715) 8921 SFOBB Lane 17 & 18 Lane Reconfiguration 1,775 1,882 107 8922 Metering Lights Replacement 18,000 15,161 (2,839) 8923 Bridge Records Recordation and Storage 500 55 (445) 8924 Antioch Bridge Approach 50,000 49,082 (918) 8926 Bridge Modeling & Investigations 5,151 893 (4,258) 8928 BATA Program Contingency 21,869 300 (21,569) 8930 Richmond-San Rafel Bridge Rehab 87,378 85,066 (2,312)	8916*	Bay Crossing Study	540	540	-
8920 Plaza and Canopy Improvements 9,263 8,548 (715) 8921 SFOBB Lane 17 & 18 Lane Reconfiguration 1,775 1,882 107 8922 Metering Lights Replacement 18,000 15,161 (2,839) 8923 Bridge Records Recordation and Storage 500 55 (445) 8924 Antioch Bridge Approach 50,000 49,082 (918) 8926 Bridge Modeling & Investigations 5,151 893 (4,258) 8928 BATA Program Contingency 21,869 300 (21,569) 8930 Richmond-San Rafel Bridge Rehab 87,378 85,066 (2,312)	8917	IT Security Procedures & Policies	3,200	969	(2,231)
8921 SFOBB Lane 17 & 18 Lane Reconfiguration 1,775 1,882 107 8922 Metering Lights Replacement 18,000 15,161 (2,839) 8923 Bridge Records Recordation and Storage 500 55 (445) 8924 Antioch Bridge Approach 50,000 49,082 (918) 8926 Bridge Modeling & Investigations 5,151 893 (4,258) 8928 BATA Program Contingency 21,869 300 (21,569) 8930 Richmond-San Rafel Bridge Rehab 87,378 85,066 (2,312)	8918	Maintenance Complex	531	495	(36)
8922 Metering Lights Replacement 18,000 15,161 (2,839) 8923 Bridge Records Recordation and Storage 500 55 (445) 8924 Antioch Bridge Approach 50,000 49,082 (918) 8926 Bridge Modeling & Investigations 5,151 893 (4,258) 8928 BATA Program Contingency 21,869 300 (21,569) 8930 Richmond-San Rafel Bridge Rehab 87,378 85,066 (2,312)	8920	Plaza and Canopy Improvements	9,263	8,548	(715)
8923 Bridge Records Recordation and Storage 500 55 (445) 8924 Antioch Bridge Approach 50,000 49,082 (918) 8926 Bridge Modeling & Investigations 5,151 893 (4,258) 8928 BATA Program Contingency 21,869 300 (21,569) 8930 Richmond-San Rafel Bridge Rehab 87,378 85,066 (2,312)	8921	SFOBB Lane 17 & 18 Lane Reconfiguration	1,775	1,882	107
8924 Antioch Bridge Approach 50,000 49,082 (918) 8926 Bridge Modeling & Investigations 5,151 893 (4,258) 8928 BATA Program Contingency 21,869 300 (21,569) 8930 Richmond-San Rafel Bridge Rehab 87,378 85,066 (2,312)	8922	Metering Lights Replacement	18,000	15,161	(2,839)
8926 Bridge Modeling & Investigations 5,151 893 (4,258) 8928 BATA Program Contingency 21,869 300 (21,569) 8930 Richmond-San Rafel Bridge Rehab 87,378 85,066 (2,312)	8923	Bridge Records Recordation and Storage	500	55	(445)
8928 BATA Program Contingency 21,869 300 (21,569) 8930 Richmond-San Rafel Bridge Rehab 87,378 85,066 (2,312)	8924	Antioch Bridge Approach	50,000	49,082	(918)
8930 Richmond-San Rafel Bridge Rehab 87,378 85,066 (2,312)	8926	Bridge Modeling & Investigations	5,151	893	(4,258)
	8928	BATA Program Contingency	21,869	300	(21,569)
8933 Plan Bay Area TMS 9,000 7,772 (1,228)	8930	Richmond-San Rafel Bridge Rehab	87,378	85,066	(2,312)
	8933	Plan Bay Area TMS	9,000	7,772	(1,228)

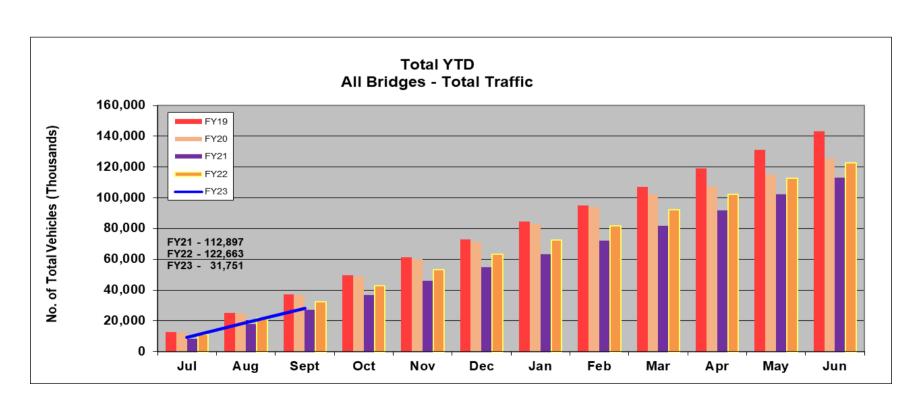
8936	Backhaul Connection Infrastructure	1,000	774	(226)
8937	Future CSC Procurement	34,000	3,675	(30,325)
8938	Misc. East Span Project Improvements	4,849	-	(4,849)
8939	Asset Management	8,548	3,077	(5,471)
8940	HOV Lane Enforcement	6,600	2,637	(3,963)
8941	CHP - COZEEP/MAZEEP	906	-	(906)
8942	Bridge Yard Capital Improvements	500	-	(500)
8943	Bike/Ped Access to East Span of SFOBB	1,200	766	(434)
8944	Dumbarton Approach and Transit Strategies	17,000	2,850	(14,150)
8945	Next Gen Clipper (C2) System	9,600	75	(9,525)
8946	I-680/I-80/ISR-12 Interchange	14,300	13,072	(1,228)
8947	SR-37 Evaluation	8,000	5,682	(2,318)
8948	RSR Bridge Forward -	3,842	1,459	(2,383)
8949	Regional Transportation Commute Challenge	2,000	512	(1,488)
8950	BikePed EastSpan SFOBB Design	6,000	-	(6,000)
8951	Open Road Tolling Civil Design	6,654	131	(6,523)
8952	Bay Skyway - CCO to YBI	2,700	-	(2,700)
8953	Rchmnd-SanRBridge PathGapClose	5,002	39	(4,963)
8000 05	Capital Program Audit	8,700	7,213	(1,487)
8000 16	SRA/RM1 Program Monitoring	47,595	46,757	(838)
	Total BATA REHAB BUDGET	786,578	589,660	(196,918)
	TOTAL REHAB BUDGET	\$ 1,710,873 \$	1,398,049 \$	(312,824)

Asterisk projects are completed

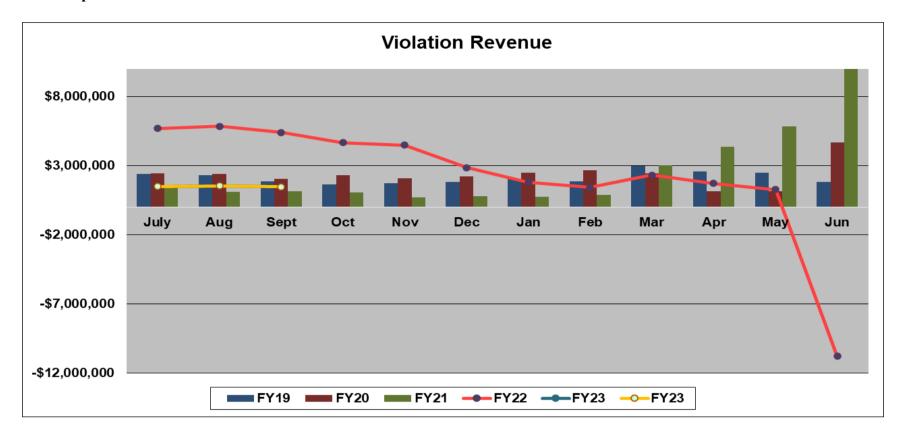
FY 2022-23 BATA TRAFFIC DATA As of September 2022

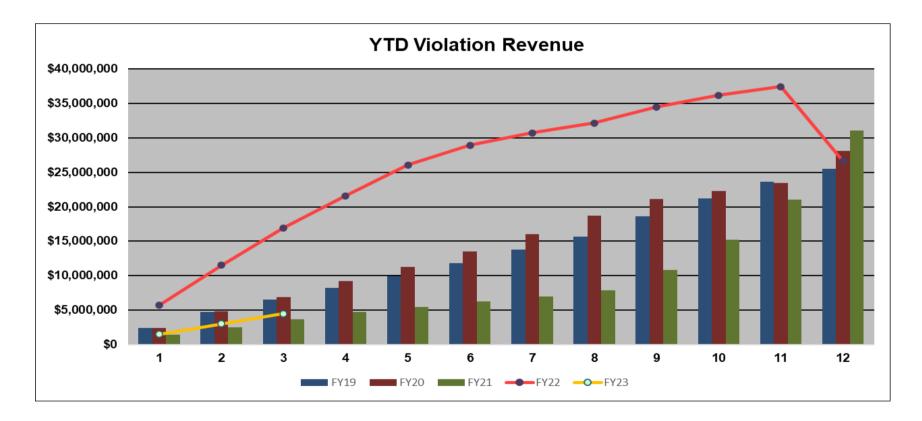






FY 2022-23 BATA VIOLATIONS REVENUE As of September 2022





PURCHASE ORDERS EXECUTED BY EXECUTIVE DIRECTOR \$2,500-\$200,000

	Sep '22
SSP DATA	20,736.00
Barracuda email security gateway	
CDW GOVERNMENT INC	40,937.45
Solarwinds, VMWare and Service Express support renewals	
ALTEC PRODUCTS INC	3,000.00
Payroll forms	
PARAGON INTERNATIONAL	8,700.00
Sage software license and hosting services	
LANCE SOLL & LUNGHAR	1,000.00
Caseware systems technical support and consulting services	
HDL	20,000.00
Salex tax forecast services	
LEVERAGE INFORMATION	20,301.50
Salesforce app exchange	

CONTRACTS REQUIRED UNDER BOND ISSUANCE DOCUMENTS

	Sep '22
BANK OF AMERICA	73,736.44
Agent Fees	
CITIGROUP	50,000.00
Remarketing Fees	
GOLDMAN SACHS	50,000.00
Remarketing Fees	
FITCH INC	55,000.00
Rating Fees	
STANDARD & POOR'S	75,000.00
Rating Fees	= 0.000.00
NEW YORK, BANK OF	70,000.00
Trustees Fees	16,000,00
SUMITOMO MITSUI BANK	16,800.00
Letter of Credit Draw Fees	21 000 00
BANK OF AMERICA	21,000.00
Letter of Credit Draw Fees	